



Publication of 2019 Reporting Year Greenhouse Gas Data

U.S. Environmental Protection Agency Greenhouse Gas Reporting Program

Webinar
12 November, 2020
4:00pm EST

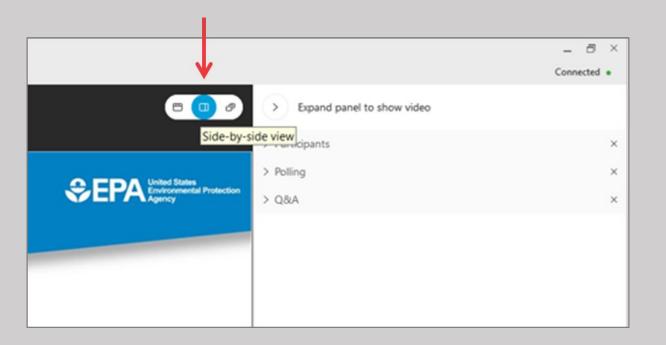
Three Audio Options:

- (1) Listen on Computer
- (2) Use the WebEx call-me feature
- (3) Dial 1-415-655-0002 or 1-855-797-9485 Event number: 178 256 0341



Screen View

- There are several layout options
- We recommend the side-by-side view



Webinar Panels

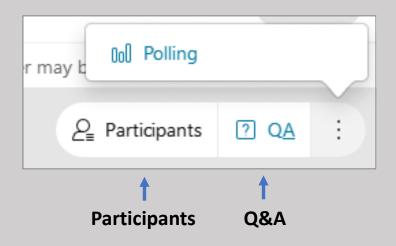
We'll use two panels

- Participants, and Question & Answer (Q&A)
- Use the arrow to expand or collapse the panels

Adding Panels

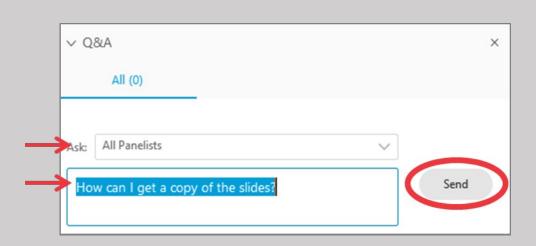
- If some panels don't appear, select the desired panels in the lower right
- Select More Options (...) for additional panels





Q&A

- Participants are muted
- Questions will be moderated at the end
- To ask a question:
 - 1. Select "All Panelists" from the drop-down menu
 - 2. Enter your question in the Q&A box
 - 3. Hit "Send"
- EPA will post webinar materials to the Web in the coming weeks:
 www.epa.gov/ghgreporting



Outline

- Options for viewing GreenHouse Gas Reporting Program (GHGRP) data
- Facility Level Information on GreenHouse gases Tool (FLIGHT) overview and demo
- GHGRP data highlights and resources
 - Data sets
 - Industrial profiles
- EPA Envirofacts
 - Greenhouse gas (GHG) search
 - GHG customized search
 - Downloadable files (too big for Envirofacts search)
 - Example: EF_W_EMISSIONS_SOURCE_GHG
- New interactive state/tribal fact sheets
- Note on state-level data aggregation for some sectors
- FLIGHT help site

EPA's GHGRP Data Highlights

Best for: Data at a glance

FLIGHT

Best for: Exploring data

EPA's Envirofacts

Best for: Querying and downloading data







Data Highlights Link:

www.epa.gov/ghgreporting/ghgrp-reported-data

FLIGHT Link:

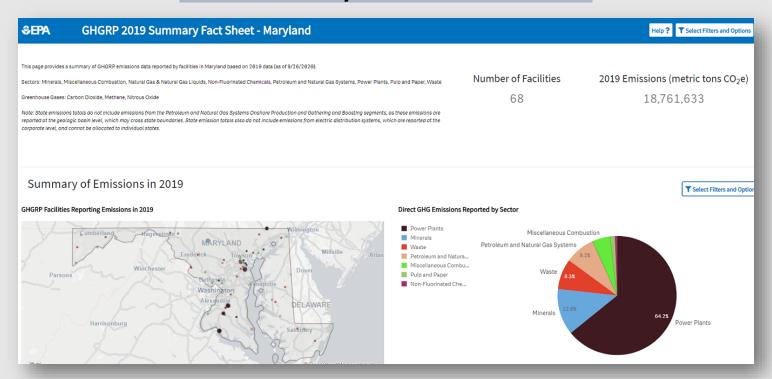
https://ghgdata.epa.gov/ghgp/main.do

Envirofacts GHG Link:

www3.epa.gov/enviro/facts/ghg/search.html

State/Tribal FACT SHEETS

Best for: Policymakers



Link:

www.epa.gov/ghgreporting/ghgrp-state-fact-sheet

FLIGHT

Data Highlights

ENVIROFACTS

State/Tribal FACT SHEETS

Note on State Aggregations

- The following direct emitter sources report data that cannot be disaggregated to individual states. Their data uses a corporate or other address that may not match where the emissions come from:
 - Onshore oil and gas production
 - Onshore gathering and boosting
 - Use of electrical equipment



TVA Transmission System
1101 Market St.
Chattanooga, TN, 37402

2019 GHG Quantities:
Use of Electrical Equipment: 324,989 metric tons CO₂e
Click here to view facility details

TENNESSEE

ARKANSAS

Charlotte

For Help

• GHGRP Help

https://ccdsupport.com/confluence/

https://ccdsupport.com/confluence/display/ghgp/Home

Contact us:

Email to ghgreporting@epa.gov or use web-form:

https://ccdsupport.com/confluence/display/ghgp/Contact+Us

Links

FLIGHT

https://ghgdata.epa.gov/ghgp/main.do

 GHGRP Reported Data www.epa.gov/ghgreporting/ghgrp-reported-data

GHGRP Data Sets
 www.epa.gov/ghgreporting/ghg-reporting-program-data-sets

Envirofacts Database
 www3.epa.gov/enviro/facts/ghg/search.html

Greenhouse Gas Customized Search
 <u>www.epa.gov/enviro/greenhouse-gas-customized-search</u>

 Greenhouse Gas Model www.epa.gov/enviro/greenhouse-gas-model

GHGRP Help
 https://ccdsupport.com/confluence/

• GHGRP State Fact Sheet www.epa.gov/ghgreporting/ghgrp-state-fact-sheet