EPA federal Green Challenge

Webinar: From Fires to Floods and Everything In Between

How Federal Facilities Can Thrive in an Era of Billion Dollar Weather Events

Sheila Dimick
Supervisory Property Manager
GSA Oklahoma Service Center
Webinar topic: Tornadoes



Tornadoes

Personal Experience

"Weather Aware" - Prepare

Pictures

GSA Facilities

Federal Buildings

Leases

Pictures

Natural Disaster Support

GSA is Primary
Coordinator of
Emergency
Support Function
#7 – Logistics
Annex



Tornadoes



Why this extreme weather event topic is important to GSA in Oklahoma and other states where tornadoes are common (tornado alley).

They have a significant impact on people and property, taking lives and costing billions in damage.

Are You Prepared?

- **Be weather aware**
- Have a weather radio
- Have a plan in place

of where to shelter

Tornado Safety Tips

Practice and Prepare

Know where you'll meet your family during the tornado (and after). Practice a tornado drill annually. Keep a weather radio in your storm shelter, along with safety supplies.

Seek Shelter

Go to your basement, a small interior room, or under stairs on the lowest floor of the house. If you live in a mobile home, get out and look for a stable building. If outside, find low ground—away from trees and cars—and lie face down with your arms protecting your head.

After the Storm

Stay away from downed power lines, and avoid flooded areas— power lines could be submerged and still live with electricity. Don't enter seriously damaged buildings and avoid using matches and lighters in case of gas leaks.

Know the Signs

Look for swirling clouds.

Watch for quick wind shifts or stark calm after heavy rain.

Listen for a loud roar or rumble that doesn't fade.



When a tornado threatens, remember these basic guidelines:

GET IN - get as far inside a strong building as you can, away from doors and windows

GET DOWN

- get to the lowest floor

COVER UP

use whatever you can to

protect yourself from flying or falling

debris





Above Ground "Safe Room"



May 3, 1999 Tornado Moore, Oklahoma

- EF5 (301 mph)
- Highest wind speed ever recorded globally
- 36 fatalities
- \$1 Billion in damage



May 20, 2013 Tornado Moore, Oklahoma

- •EF5 (210 mph)
- 24 Fatalities
- Hit two elementary schools
 - Briarwood
 - Plaza Towers
- \$2 Billion in damage



May 2010 Tornado Choctaw, Oklahoma



- Multiple tornado clusters around the Oklahoma City metro area
- No fatalities, but at least 450 injuries
- \$595 Million in damage



Tornadoes

Personal Experience

"Weather Aware" - Prepare

Pictures

GSA Facilities

Federal Buildings

Leases

Pictures


Natural Disaster Support

GSA is Primary
Coordinator of
Emergency
Support Function
#7 – Logistics
Annex

May 2013 Tornado
El Reno, Oklahoma
Widest Tornado Ever Recorded
2.6 Miles Wide



Produced the second highest wind speed ever recorded (290 mph)



Tornado was on the ground for 40 minutes



- Traveled 16.2 miles
- 8 fatalities (including 4 storm chasers)
- First tornado in U.S. to claim lives of professional storm chasers
- Most fatalities on or close to Interstate 40



Before



After



El Reno, Oklahoma 8,873 Sq. Ft Lease

- All Space unusable/untenable
- 90% of furniture, computers, copiers, and electronics was damaged and disposed
- Occupants:
 - > Bureau of Indian Affairs Law Enforcement
 - Office of Special Trustees for American Indians





- Assess the damage
- Structural Engineer Evaluates
- FOH investigates and determines if tenant space is tenable/habitable
- Do we stay or do we go?

- GSA determines if premises are completely destroyed (lease will terminate immediately) or partially destroyed (GSA Leasing Division determines if reduction in rent applies)
- In this case the tenant space was not tenable/habitable –
 the Lease was terminated







- GSA Contracting gets involved
- GSA Property disposal gets involved
- Agency develops SF81 and space requirements and delineated area for the new lease
- Agency coordinates data/electrical/phone in temp space
- Agency sends Reimbursable Work Authorization (RWA)




- FPS/BIA Law Enforcement Secures Space until move out
- Contractors specializing in storm clean up will stop by to solicit contracts
- Agency is instructed not to make arrangements directly with lessor for temp space, move of furniture, records, etc....
- Lessor locked us out of the building GSA stepped in and made the lessor unlock to GSA

Agency moves to alternate location (Anadarko, OK.)










- FOH gives final clearance before lessor begins repairs/build back
- Lessor makes repairs
- Structural Engineer re-evaluates
- FOH re-inspects and makes the determination if tenable/habitable
- Agency returns





• FOH evaluations/inspections continue throughout the entire process.

Bureau of Land Management Lease in Moore, Oklahoma 11,488 Sq Ft





- Followed similar procedures as El Reno
 - Assessing damage, determining whether to stay or go, repairs.
- Moved agency to Federally-owned building until new lease was complete



- It was first determined that the tenants could be moved to empty workstations while repairs were made
- Plastic Visqueen was used to separate the work area and protect tenants
- New Roof was installed



- Continued to have moisture and mold problems around windows, doors, and walls behind the vinyl wallpaper after repairs were complete
- Lease was past the firm term and contained cancellation clause
- Agency ended up moving to Federal Space until new lease was in place

Lessons Learned

- Have Occupancy Emergency Plan (OEP) and Continuity of Operations (COOP) information up-to-date
 - ✓ Back up all data in case documents are damaged
 - √ Provide clear instructions as to where workers should and should not shelter for safety reasons
 - √ Shelter in place (preferably with TV or Radio available)
 - √ If the public address system is working, provide periodic updates

Lessons Learned

- If building is damaged implement OEP & COOP and resume functions at alternate location
- Communicate with lessor to understand government's rights to agency's space
- Include storm shelters in new requirements
- Consider adding safe rooms to existing workspace
- Implement early dismissal
- Implement telework
- · Establish a Disaster Preparedness Checklist

Tornadoes

Personal Experience

"Weather Aware" - Prepare

Pictures

GSA Facilities

Federal Buildings

Leases

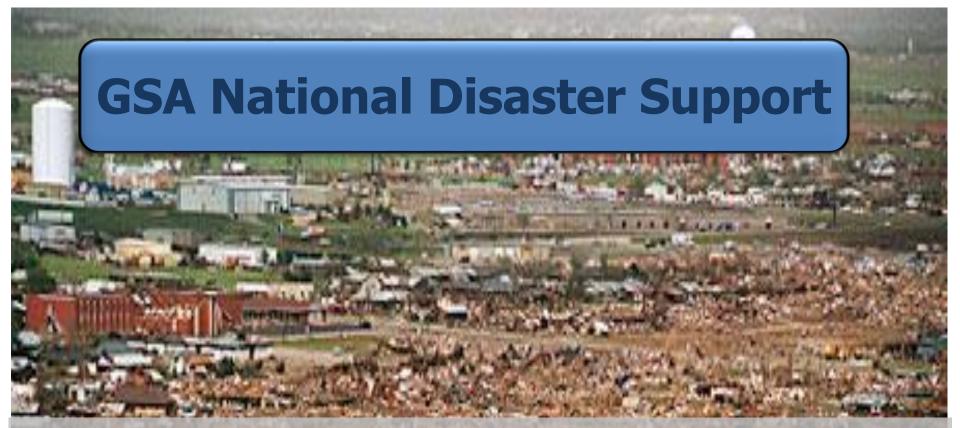
Pictures

Natural Disaster Support

GSA is Primary
Coordinator of
Emergency
Support Function
#7 – Logistics
Annex



All emergency and major disaster declarations are made solely at the discretion of the President of the United States. A Presidential disaster declaration or an emergency declaration triggers financial and physical assistance through the Federal Emergency Management Agency (FEMA). Federal support is provided through fifteen (15) Emergency Support Functions.



GSA Leads and Coordinates:

- Emergency Support Function #7 — Logistics Annex Scope includes coordination of resource sourcing; acquisition; delivery of supplies, equipment, and services; resource tracking; facility space acquisition; transportation coordination; and management and support of information technology systems services and other administrative services.











WTONIE

DISASTER PREPAREDNESS CHECKLIST

PLEASE TAKE ONE FOR YOUR FAMILY, & SHARE SOME WITH YOUR NEIGHBORS.

THE COOKING

(SIDE 1)

A LOOPS	A COOKING
Flashfight(s) (keep one by bed) Portable, battery-powered radio Extra batteries Loud whistle (signal for help)	☐ Manual can opener ☐ Paper plates & eating utensils ☐ Pots & heavy=duty aluminum foil ☐ Camp stove & fuel (Do Not use Indoors)
Multipurpose pocketknife Goggles Dust face masks 'W' Rope colls of baling wire Duct tape Fire extinguisher Candles Waterproof matches Crescent wrench (turn off gas) Crowbar	PERSONAL ITEMS Cash Copies of key personal documents Birth certificates property deeds, credit cards insurance policies, etc. Riastic tape Pen Ripper Seeing and hearing aids
☐ Sledgehammer ☐ Screwdriver, pliers, hammer ☐ Garden hose (sphoning & firefighting) ☐ Can of fluorescent spray paint	HOME & FAMILY PREPARATIO Create a family communications plan, including an out-of-state person to contact
SHELTER/CLOTHING Cold weather clothing Sturdy shoes (keep by bed) Heavy work gloves One complete change of clothing Hat (rain, sun, cold protection) Sleeping bags/blankets Mastic sheeting or tarps	Learn how and where to shut off utilities dectricty gas water Strap water heater to studs in wall or flor Secure heavy furniture, especially bookshelves, to wall studs Provide strong support & flexible connections on gas appliances Install dips, latches on cabinet doors

Brought to you courtesy of Vashon Disaster Preparedness Coalition. "Good preparation makes good neighbors."

For further information, before and during a disaster, consult:

VashonBePrepared & Neighbors Helping Neighbors





















NA GODE BLAND ARIGATO SPASIBO



