

# NHSRC & ORIA's Efforts to Enhance US Radiochemistry Capacity and Capability

Dr. John Griggs, Director
EPA National Analytical Radiation Environmental Laboratory (NAREL)

Kathy Hall, Health Physicist EPA National Homeland Security Research Center (NHSRC)



# **Overview**


- Research Focus
- Laboratory Challenges
- Method Development
- Laboratory Proficiency Test Program
- Selected Analytical Methods (SAM)
- ORIA Response Guides
- Research Impact



# Why Are Rapid Methods Necessary?

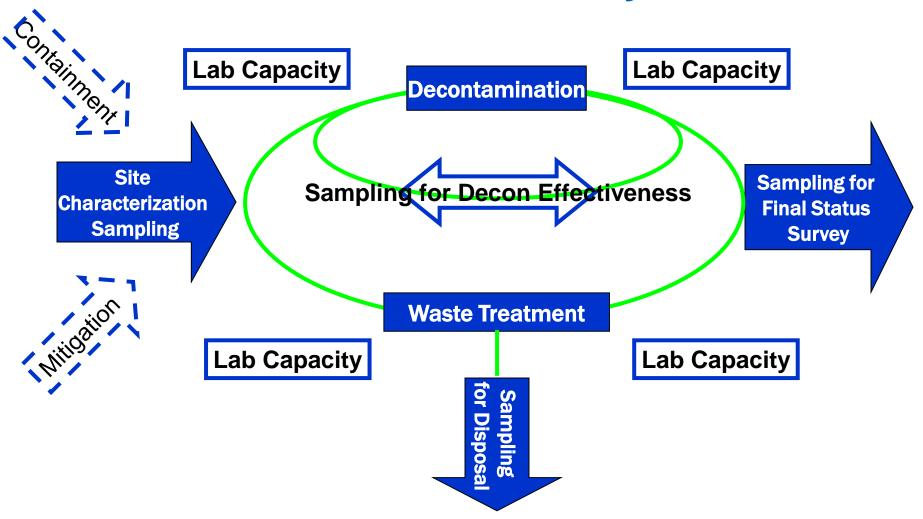
"Dirty Bomb" in major urban area

- Estimated thousands of people exposed to detectable contamination
  - Potential: > 100,000 clinical samples.
- Hundreds of thousands of environmental samples in the first year
- The analysis of the clinical and environmental samples (depending on the radionuclides) would take years to complete, review and verify – causing significant delays in consequence management activities





# **Remediation & Recovery Process**





# Reasons for the Research

- Lack of validated rapid methods for select environmental matrices and urban materials
- Certain isotopes of interest cannot be reliably detected and quantified with hand-held instruments
- Some methods listed in the Selected Analytical Methods for Remediation and Recovery (SAM) document are not specific or verified for the isotope/matrix pair of interest
- Many labs do not perform listed SAM methods or have the laboratory personnel with the knowledge and expertise to do so



## **Research Focus**



### **Current Focus - Urban Material Analytical Methods**

To begin to address a radiological emergency, there is a need for quick and validated analytical methods for traditional environmental matrices (e.g., water, air filters, swipes, etc.) and contaminated building materials in an urban environment that result from a radiological event

#### Lab Capacity

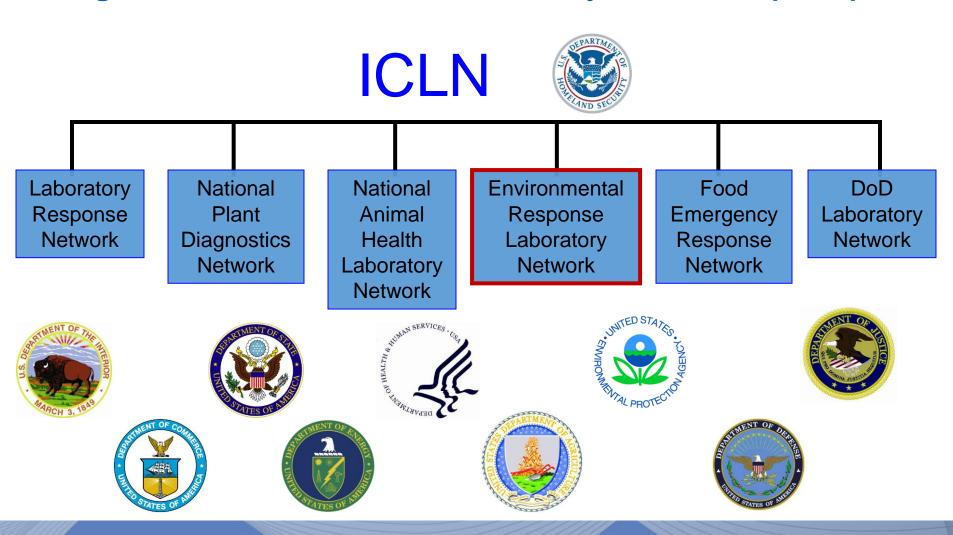
Insufficiency of laboratory surge capacity supporting environmental, clinical, and longitudinal public health sample analyses (CBR) Tier 1

#### Collaboration

Method development is in collaboration with NAREL and in support of the Environmental Response Laboratory Network



## **Integrated Consortium of Laboratory Networks (ICLN)**





# **List of Threat Radionuclides**

This list includes radionuclides that are most likely to be encountered in a radiological event

NOTE: Nuclides listed by isotope number, not priority

Gamma Emitters	Alpha/Beta Emitters	
Cobalt-60 (Co-60)	Tritium (H3)	
Selenium-75 (Se-75)	Phosphorus-32 (P-32)	
Molybdenum-99 (Mo-99)	Strontium-89 (Sr-89)	
Ruthenium-103 (Ru-103)	Strontium-90 (90)	
Ruthenium-106 (Ru-106)	Technetium-99 (Tc-99)	
lodine-125 (I-125)	Polonium-210 (Po-210)	
lodine-131 (I-131)	Radium-226 (Ra-226)	
Cesium-137 (Cs-137)	Uranium-234 (U-234)	
Europium-154 (Eu-154)	Uranium-235 (U-235)	
Iridium-192 (Ir-192)	Uranium-238 (U-238)	
	Plutonium-238 (Pu-238)	
	Plutonium-239 (Pu-239)	
	Americium-241 (Am-241)	
	Curium-244 (Cm-244)	
	Californium-252 (Cf-252)	



# Challenges for Laboratories Following a Radiological Incident

- Sudden influx of large numbers of potentially radioactive samples
  - Wide range of activities possible
  - Multiple and unique matrices
  - Very short turnaround and reporting times required
- Data quality objectives (DQOs) and measurement quality objectives (MQOs) associated with the protection of human life and the environment will change based on the phase of the event
- Most laboratories have little if any experience with shift from routine operations to incident response mode – general lack of preparedness will lead to a number of problems – unforeseen bottlenecks, lab contamination, potential exposure to lab personnel, etc.

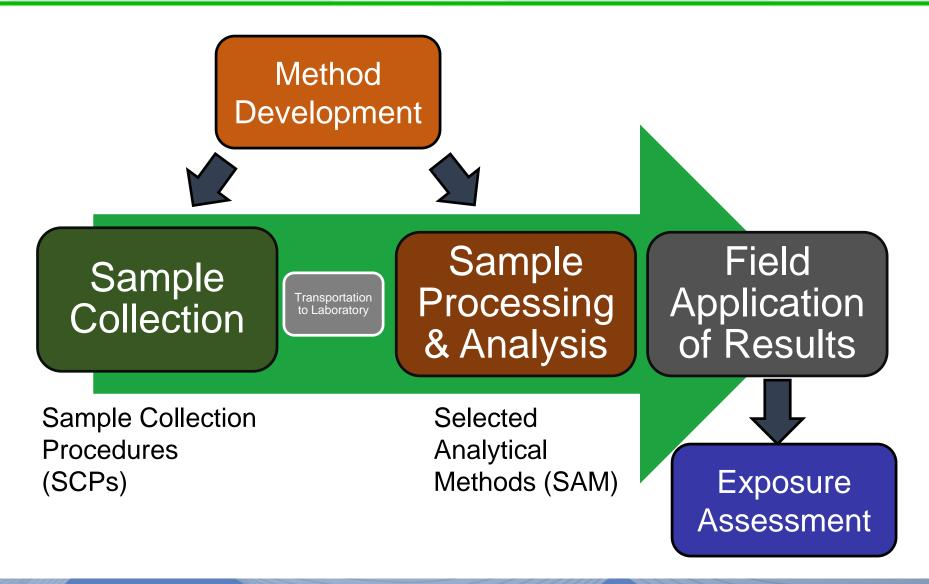


# What Has Been Done to Address Laboratory Challenges?

- Development of Rapid Methods for Radiological Analysis
- Implementation of Proficiency Test Studies
- Publishing of:
  - SAM and companion documents
  - Radiological Sample Collection Procedures
  - Radiological Laboratory Emergency Response Guides









# **Rapid Radiochemical Methods**

## Previously:

- Many radiological analyses require turn-aroundtimes (TAT) of days to weeks
- Validation of many methods not performed and method performance unknown for different matrices
- Many methods have not been tested for 'ruggedness'



# **Method Design Criteria**

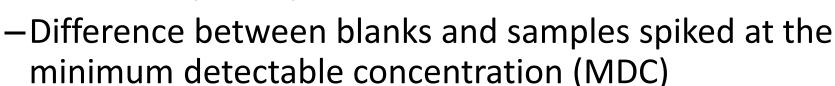
- Use modern technology
- Use readily available chemical standards and equipment
- Have reportable results in 1 to 2 days
- Specific for the radionuclides of interest
- Accurate estimates of measurement uncertainty
- Generation of accurate defensible data





## **Validation Criteria**

- Method Uncertainty
- Detection Capability



- Specificity
  - Determined by spiking with non-target nuclides
- Ruggedness
  - -Tracer yields, spectral quality
- Evaluation for bias





# **Tiered Approach to Method Validation**

Table 3 – Method Validation Requirements and Applicable to Required Method Uncertainty

Validation	Sample   Acceptance   Levels [4]   Deplicates   # 0			# of		
Level [1]	Application	Type	Criterion [2]	(Concentration)	Replicates	Analyses
В	Existing Method Radionuclide – Same, Similar or Slightly Different Matrix	Internal PT	Measured Value Within $\pm 2.8 \ u_{MR}$ or $\pm 2.8 \ \varphi_{MR}$ of Validation Value	3	3	9
С	Similar Matrix: New Application	Internal or External PT	Measured Value Within $\pm 2.9 \ u_{MR}$ or $\pm 2.9 \ \varphi_{MR}$ of Validation Value	3	5	15
D	Adapted, Newly Developed, Rapid Methods	Internal or External PT	Measured Value Within $\pm 3.0 \ u_{MR}$ or $\pm 3.0 \ \varphi_{MR}$ of Validation Value	3	7	21
E	Adapted, Newly Developed, Rapid Methods	Method Validation Reference Materials	Measured Value Within $\pm 3.0 \ u_{MR}$ or $\pm 3.0 \ \varphi_{MR}$ of Validation Value	3	7	21



# **Evaluation and Validation**

- Method Validation Requirements for Qualifying Methods Used by Radioanalytical Laboratories Participating in Incident Response Activities (EPA 402-R-09-006)
- Multi-Agency Radiological Laboratory Analytical Protocols (MARLAP); Chapters 6 and 20 (NUREG-1576; EPA 402-B-04-001A/B/C)
- Quality Assurance Project Plan Validation of Rapid Radiochemical Methods for Radionuclides Listed for EPA's Standardized Analytical Methods (SAM) for Use During Homeland Security Events



# **Measurement Quality Objectives**

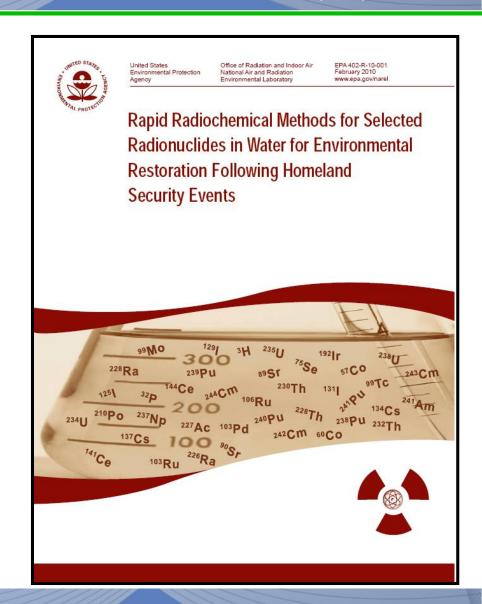
- Consistent with recovery phase objectives
- Based on Analytical Action Level (AAL)
- Required method uncertainty
- Required MDC





### First Methods - Water

- Target radionuclides:
  - <sup>241</sup>Am
  - 239/240Pu & 238Pu
  - U isotopes
  - <sup>226</sup>Ra
  - <sup>90</sup>Sr (Total Radiostrontium)
  - 32P
- Used more rapid technology (e.g., extraction chromatography, vacuum box processing)
- Achieved TATs for radionuclides in hours to 1 to 2 days





Method	Turn Around Time	
Rapid Radiochemical Methods for Selected Radionuclides in <b>Water</b> For Environmental Restoration Following Homeland Security Events	5 to 37 Hours	
Rapid Method for Acid Digestion of Glass-Fiber and Organic/Polymeric Composition <b>Filters and Swipes</b> , Prior to Isotopic Uranium, Plutonium, Americium, Strontium, and Radium Analyses	5.25 to 36 Hours	
Rapid Method for Sodium Carbonate Fusion of Glass-Fiber and Organic/Polymeric Composition <b>Filters and Swipes</b> , Prior to Isotopic Uranium, Plutonium, Americium, Strontium, and Radium Analyses	10 to 31.75 Hours	
Rapid Method for Fusion of <b>Soil and Soil Related Matrices</b> Prior to Analyses	9 to 36 Hours	
Rapid Radiochemical Method for <b>Phosphorus-32</b> in Water Samples for Environmental Remediation Following Homeland Security Events	5 Hours	





## **Status**



- Soil Methods Published
- Acid Digestion and Carbonate Fusion for Swipes Published
- Phosphorus-32 in Water Published
- Radioisotope Thermoelectric Generator (RTG) Methods (air filters and water) – Published
- Building Materials Methods
  - Concrete: Published
  - Brick: In review



# Additional Development Planned and In-Progress




- Rapid Methods Building Materials
  - Building roofing materials (in-progress)
  - Asphalt roads (in progress)
  - Limestone (method drafted)
  - Stucco (method drafted)
  - Granite
  - Clay roof piping



# Additional Development Planned and In-Progress

- Analysis of <sup>89</sup>Sr in fresh fission product mixtures (in progress)
- Rapid method for <sup>252</sup>Cf in various matrices (in progress)
- Rapid method for <sup>243/244</sup>Cm in various matrices (in progress)
- Rapid method for <sup>210</sup>Po on swipes
- Rapid methods for gross alpha and gross beta swipes
- Rapid method for <sup>99</sup>Tc on air filters
- Rapid method for Tritium in aqueous and liquid phase samples
- Preliminary research on decon chemical interferences (in progress)





## **How Laboratories Practice**



EPA recognized that just publishing the rapid methods was not enough

- –Current PT Programs, relative to incident response testing, have the following limitations:
  - Activity concentrations are very limited
  - Uses same short list of long-lived radionuclides most of the time
  - Do not cover key improvised nuclear device (IND) or radiological dispersion device (RDD)-type radionuclides
  - Don't stress changing MQOs as would occur in an incident



# **Proficiency Test Program**

EPA has implemented six rounds of "No Fault" PT studies:

- First three rounds were spikes of various isotopes in different media
- Last three rounds have been samples created from freshly irradiated uranium – mixed fission products
  - Most laboratories have not analyzed samples containing mixed fission products in many years



## **Project Phases for Mixed Fission PT Program Studies**

### Supply participating laboratories with

- Phase I
  - A single water sample 8 fission products, 2 activation products (AP), 1 radionuclide not commonly encountered (all added as individual radionuclides in a ratio approximately of that from a fission event)
- Phase II
  - Single sample of freshly irradiated uranium (natural) dissolved in acid
  - Initial focus gamma ray emitters
  - Round 2 Pu and Sr analysis also requested
- Phase III (still in development)
  - Computer simulated, electronic spectra of various fission product radionuclides



# **Participation**

- Federal, State, and Commercial Laboratories
- Phase I
  - First round (13 Participants)
  - Second round (19 participants)
- Phase II
  - First round (27 participants)
  - Second round (39 participants)





# PT Program Lessons Learned – So Far

#### Phase I

- Many fission products not in gamma libraries of many of the tested labs
- Many laboratories don't have sample geometries necessary for high activity samples

#### Phase II

- Fission product spectra provided a significant challenge to software algorithms
- Some short-lived radionuclides (t<sub>1/2</sub> <1-2 d) are present even after four weeks
- Significantly higher activity creates significant level of interference
- Sample screening at the laboratory yields information that conflicts with or contradicts the activity concentrations within the sample



# **SAM History**

In response to 9/11: EPA's Homeland Security Laboratory Capacity Workgroup was formed:

Identified critical need for a list of pre-selected, pre-evaluated, analytical methods to be used by all laboratories when analyzing homeland security incident samples

September 2004: Standardized Analytical Methods for Use During Homeland Security Events was published focusing on Chemical and Biological agents of interest

**July 2012:** Name changed to *Selected Analytical Methods for Environmental Remediation and Recovery (SAM)* to better reflect focus on providing selected analytical methods for use across multiple laboratories during environmental remediation and recovery



# **SAM Progress**

## **SAM 1.0**

**Published September 2004** 

#### **Chemical Methods**

82 analytes (10 biotoxins) 4 matrices

#### **Pathogen Methods**

27 analytes 3 matrices

Selected Analytical Methods for Environmental Remediation and Recovery (SAM) - 2012

What if here and characted before the control of the con

www.epa.gov/sam

## **SAM 2012**

**Published July 2012** 

#### **Chemical Methods**

142 analytes

5 matrices

#### **Radiochemical Methods**

25 analytes

6 matrices

#### **Pathogen Methods**

31 analytes

4 matrices

#### **Biotoxin Methods**

18 analytes

5 matrices



# **SAM Impact**

- Identifies a single selected method for each analyte/sample type pairing. Using the same set of methods would:
  - Permit sharing of sample load between laboratories
  - Potentially increase the speed of analysis
  - Improve data comparability
  - Simplify the task of outsourcing analytical support to the public and commercial laboratory sector
- Use of such methods would also improve follow-up activities of :
  - validating results
  - evaluating data
  - making decontamination and re-occupancy decisions





## **SAM 2012**



#### **Radiochemical Methods**

25 analytes6 matrices45 methods

#### **SAM 2012 Rad Section Additions:**

**Total Activity Screening analyte class** 

Non-food vegetation as a sample type

Newly developed rapid methods for selected radionuclides in water, air filters, and surface wipes

Replaced the <sup>90</sup>Sr method for aqueous and liquid phase samples 7500-Sr-B with D5811-08

Replaced the <sup>99</sup>Tc method for aqueous and liquid phase samples Tc-02-RC with D7168-05

Added Gamma Spectrometry methods for <sup>241</sup>Am



# **SAM Website**



## www.epa.gov/sam

**SAM Methods Query** - On-line tool for identifying analytical methods to be used by multiple laboratories measuring target chemical, radiochemical, and biological analytes in environmental samples

**Technical Contacts** - Contacts for information regarding use of SAM methods

**Selected Methods** - Summary descriptions and sources of SAM methods

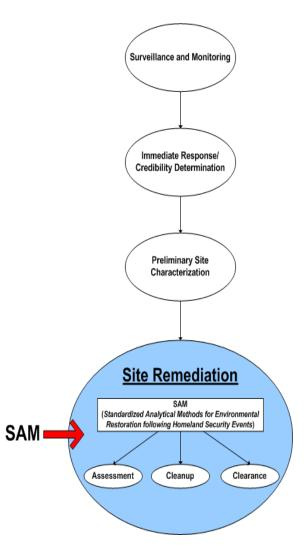
SAM Companion Documents and Sample Collection Procedures - Links to SAM companion documents and other related sample collection procedures

**SAM Addendums** – Summary descriptions and links to the most recently published rapid methods



## **Future of SAM**

- SAM is scheduled to be updated and published in 2017
- Newly developed methods will be included
  - Currently using the addendum process to address the need of making newly published methods available to the laboratories and the ERLN allowing for less frequent updates of the entire SAM document, and provides a longer timeframe for method development activities to be completed
- Small workgroups will begin the revision process in early FY16






# **SAM Radiochemical Support Documents**

Sample Collection Procedures for Radiochemical Analytes in Environmental Matrices, EPA/600/R-12/566 July 2012

 Procedures for sample collection during site characterization, remediation, and final status phases in support of the SAM selected methods





Guide for Development of Sample Collection Plans for Radiochemical Analytes in Environmental Matrices Following Homeland Security Events, EPA/600/R-08/128 February 2009

 Framework to assist incident commanders, project managers, state and local authorities, contractors, and enforcement divisions in developing a sample collection plan



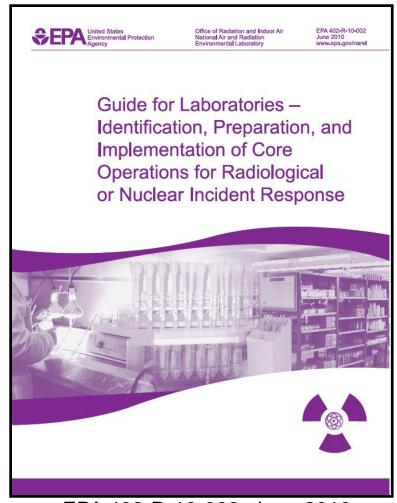
## ORIA Radiological Incident Response Guides-Laboratory and Management Technical Information

- Documents provide guidance in many areas including:
  - Laboratory operations when switching to incident response mode
  - Technical and statistical bases for Quality Assurance aspects of method validation
  - Comparison of laboratory and field measurements
  - Background information on the types of radionuclides to expect and potential chemical forms
  - Found at <a href="http://www.epa.gov/narel/">http://www.epa.gov/narel/</a>



## **Key components:**

- How to develop a laboratory incident response plan that addresses:
- How to switch from routine environmental laboratory to incident response operations
- Increased contamination controls
- Impacts on the Quality
   System and QC program
- Identifying needs and managing resources

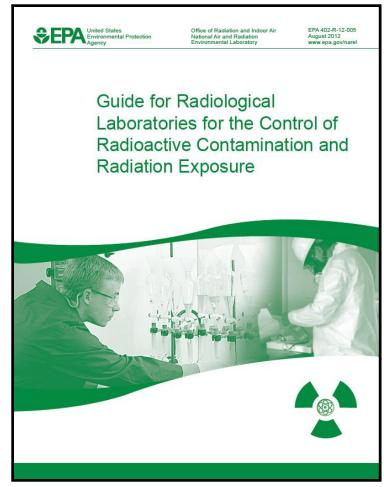


EPA 402-R-10-002, June 2010



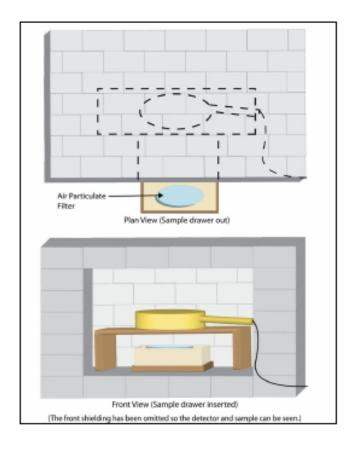
### **Key components:**

- Use together with Core Operations Guide
- Contrasts radiological and radioanalytical contamination
- Identifies practices and approaches to contamination control
- Examples of setting up process flow and sample handling for incident response
- Examples on how to develop MQOs appropriate to radioanalytical contamination monitoring




EPA 402-R-12-005, August 2012





Suggested configuration for rapid screening of air particulate filters




EPA 402-R-09-008, June 2009



### **Key components:**

- Statistical approach to demonstrate when MQOs specified in the method validation plan are met
- Implements MARLAP Chapter
   6 method validation protocol
- Graded approach with 5 validation levels
- Number of samples varies by validation level
- Step-by-step process with clear examples



EPA 402-R-09-006, June 2009



### **Key components:**

- Describes complementary aspects of field and lab measurement techniques
- Developing MQOs
- Validation of lab and field methods
- Example Scenarios: Approaches to Integrating Field and Laboratory Measurements During Response to a Radiological or Nuclear Incident

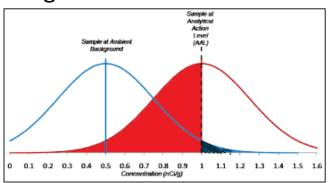
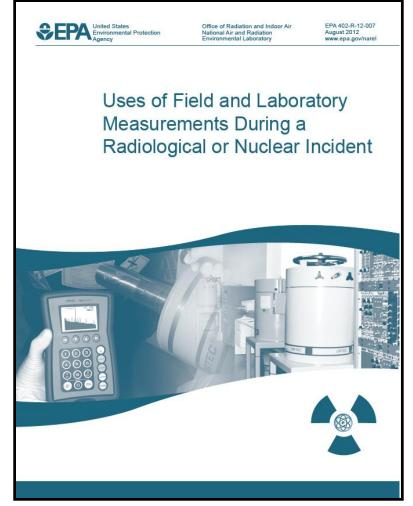


Figure 1 - Uncontrolled Decision Error at the AAL



EPA 402-R-12-007, August 2012



## Radiological Incident Response Guides-Different Matrices

- Purpose of the guides
- Provide MQOs to help labs plan for incident response
  - e.g., required method uncertainty at Analytical Action Levels (AAL)
  - Conversion of Protective Action Guides (PAGs) and Risk Levels to radionuclide concentrations in different matrices
- Discuss potential problems when processing high activity concentration samples
- Flow charts for sample processing optimized to the phase of the incident
- Detailed radiological background information for the particular matrix
- •Found at <a href="http://www.epa.gov/narel/">http://www.epa.gov/narel/</a>



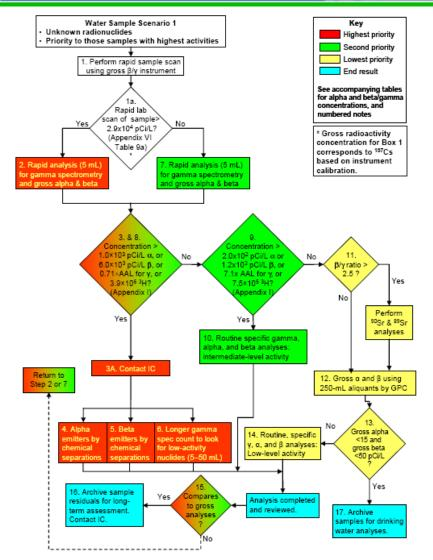



## **All Guides Contain**

- List of potential threat radionuclides
- Specific radionuclide concentrations at PAGs and AAL for each matrix
- How to calculate the required method uncertainty
- Flow charts for sample processing
- Other requirements specific to the matrix







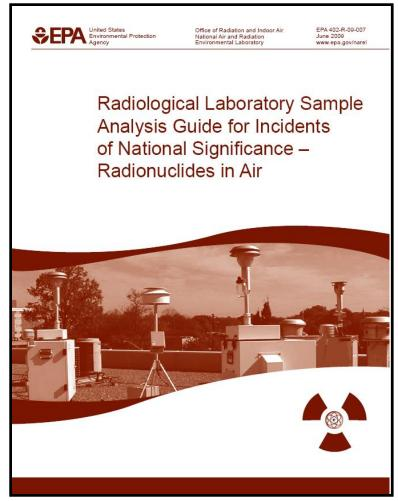


EPA 402-R-07-007, January 2008



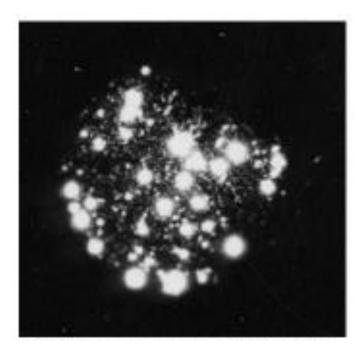
# **Specific information** for air filters the lab should know:

- Volume of air sampled.
- Beginning and ending times of the sampling period.
- •Type of filter medium.
- •Percent area of the filter sent to the laboratory (e.g., if the filter was split or "punched" prior to shipment to the laboratory).
- Contact activity or dose reading of the filter at the end of the sampling period.

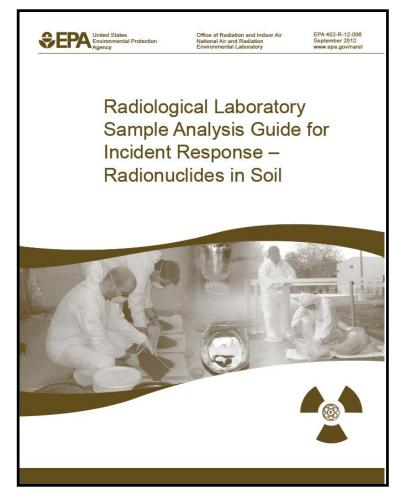


EPA 402-R-09-007, June 2009





The autoradiograph shows the presence of hot particles of various sizes in a soil sample



EPA 402-R-12-006, September 2012



# Impact of Research

Addresses Laboratory Capacity by: Turn around time reductions of 50% or more when compared to existing traditional radiochemical methods

### Supports the ERLN by:

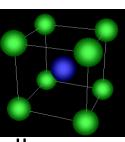
- Providing quick results to the field
- Supporting remediation activities



Facilitating radiochemistry laboratory preparedness

Addresses the need for publically available urban material methods

Addresses chemical decon interferences on radioanalytical methods





# **QUESTIONS?**



Dr. John Griggs, Director EPA National Analytical Radiation Environmental Laboratory (NAREL)

griggs.john@epa.gov

Kathy Hall, Health Physicist EPA National Homeland Security Research Center (NHSRC)

hall.kathy@epa.gov