FINAL U.S. ENVIRONMENTAL PROTECTION AGENCY Region VI



Air Monitoring Summary

Camp Minden Area I
Start Time: 11-12-2016 1800 - End Time: 11-13-2016 1800

November 13, 2016 – EPA monitored for seven ambient air pollutants over a 24 hour period at the Camp Minden Area I air monitoring location. The seven pollutants included carbon monoxide, carbon dioxide, nitrogen oxide, nitrogen oxide, sulfur dioxide, and fine particulates. Over the 24 hour period, each of these pollutants were detected below EPA's National Ambient Air Quality Standards or the action benchmark when an air quality standard had not been previously established.

Below is a summary of Camp Minden Air Monitoring Data collected at the location referenced above. The table contains a detailed listing of the following:

- 1 Average reading of each analyte from November 12, 2016 1800 through November 13, 2016, 2016 1800
- 2 Highest measurement of each analyte from November 12, 2016 1800 through November 13, 2016 1800

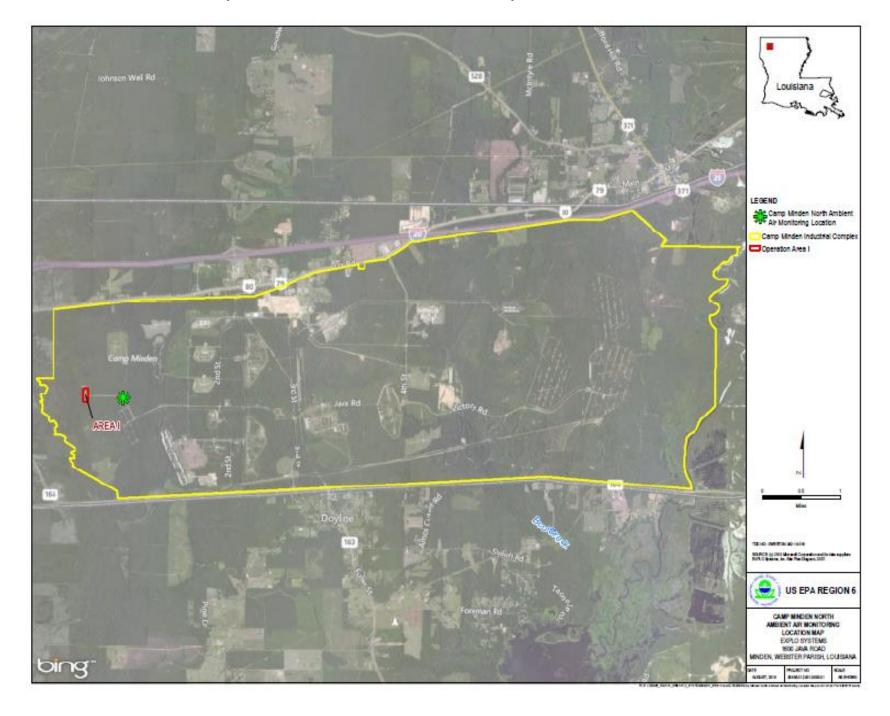
National Ambient Air Quality Standards (NAAQS) of criteria pollutants (CO, NO2, SO2, and PM2.5) are listed with specific time frames and calculation formulas. Please visit NAAQS website for more in-depth information on how these are calculated - https://www.epa.gov/criteria-air-pollutants/naaqs-table.

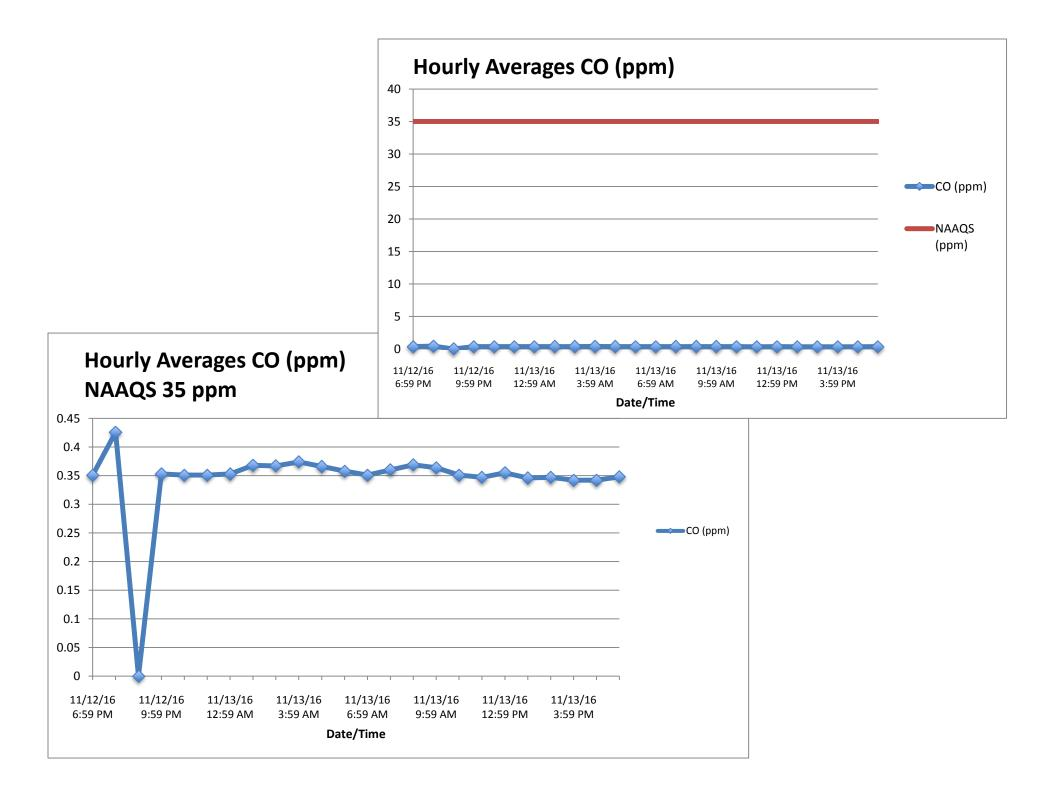
**The monitoring database has been validated for calendar day 11/13/16 (through 00:00 11/14/16 CST). All analyzers were operating normally except CO2. There was an apparent loss of CO2 purge gas flow at 0753 CST, and purge was restored by 1639 CST. Data during the period were invalidated. The station logger was reset to clear Modbus at 1203 CST. The weather station logger was reset to restore communication at 0745 CST.

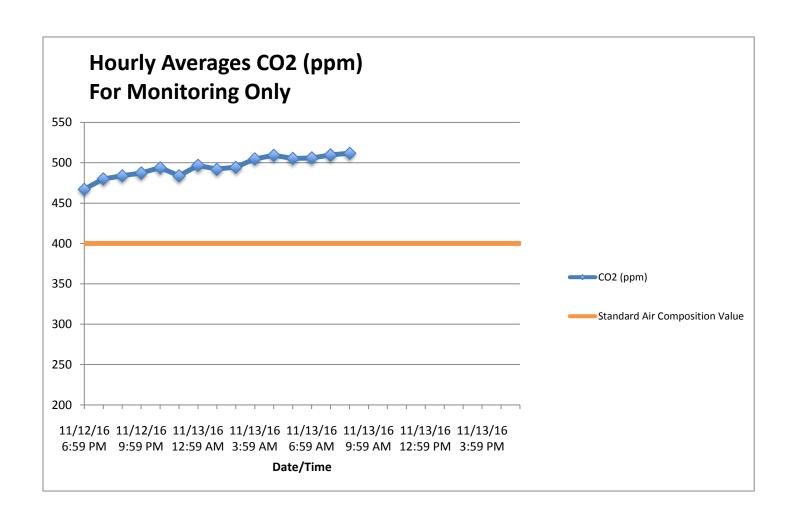
Summary for 13 November 2016 at Camp Minden Area I

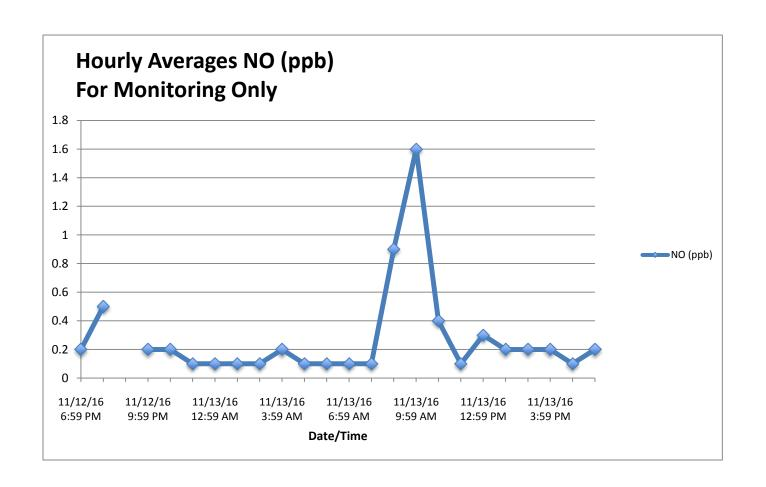
Analyte	Highest Hourly Average Measurement	Highest Measurement	Units	NAAQS Standard
CO	0.426	2.866	ppm	35 (1-hour)
CO2	511.8	532.1	ppm	For Monitoring Only
NO	1.6	7.5	ppb	For Monitoring Only
NO2	4.9	7.2	ppb	100 (1-hour)
NOX	5.1	14.7	ppb	100 (1-hour)
SO2	0.6	1.2	ppb	75 (1-hour)
Analyte	Average 24-hour Measurement	Highest Measurement	Units	NAAQS Standard
PM 2.5	10	31.3	ug/m3	35 (24-hour)

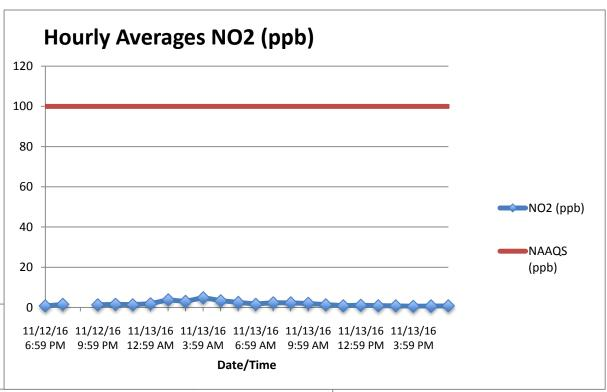
Camp Minden Area I Station Location Map for 13 November 2016



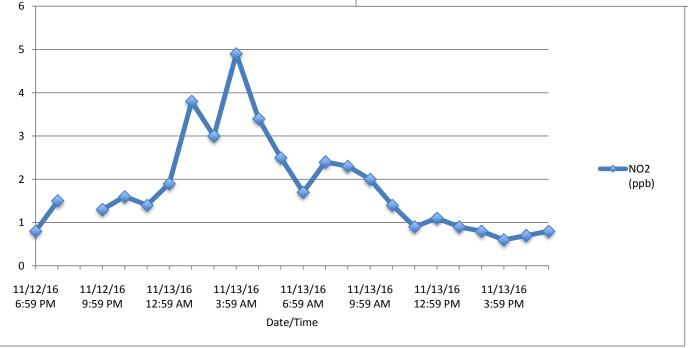


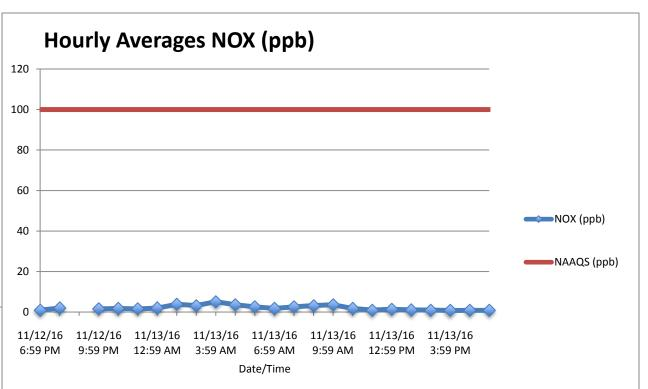




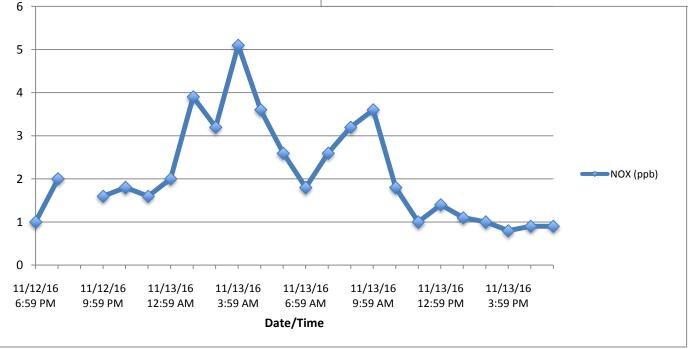


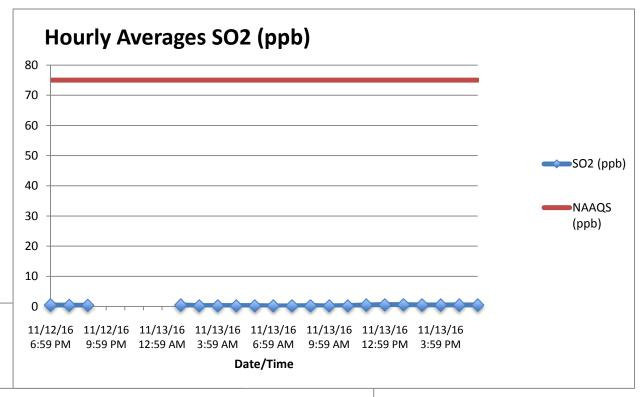
Hourly Averages NO2 (ppb) NAAQS 100 ppb





Hourly Averages NOX (ppb) NAAQS 100 ppb





Hourly Averages SO2 (ppb) NAAQS 75 ppb

