## FINAL U.S. ENVIRONMENTAL PROTECTION AGENCY Region VI



#### **Air Monitoring Summary**

### Camp Minden Area I Start Time: 12-4-2016 1800 - End Time: 12-5-2016 1800

December 5, 2016 – EPA monitored for seven ambient air pollutants over a 24 hour period at the Camp Minden Area I air monitoring location. The seven pollutants included carbon monoxide, carbon dioxide, nitrogen oxide, nitrogen oxides, sulfur dioxide, and fine particulates. Over the 24 hour period, each of these pollutants were detected below EPA's National Ambient Air Quality Standards or the action benchmark when an air quality standard had not been previously established.

Below is a summary of Camp Minden Air Monitoring Data collected at the location referenced above. The table contains a detailed listing of the following:

- 1 Average reading of each analyte from December 4, 2016 1800 through December 5, 2016, 2016 1800
- 2 Highest measurement of each analyte from December 4, 2016 1800 through December 5, 2016 1800

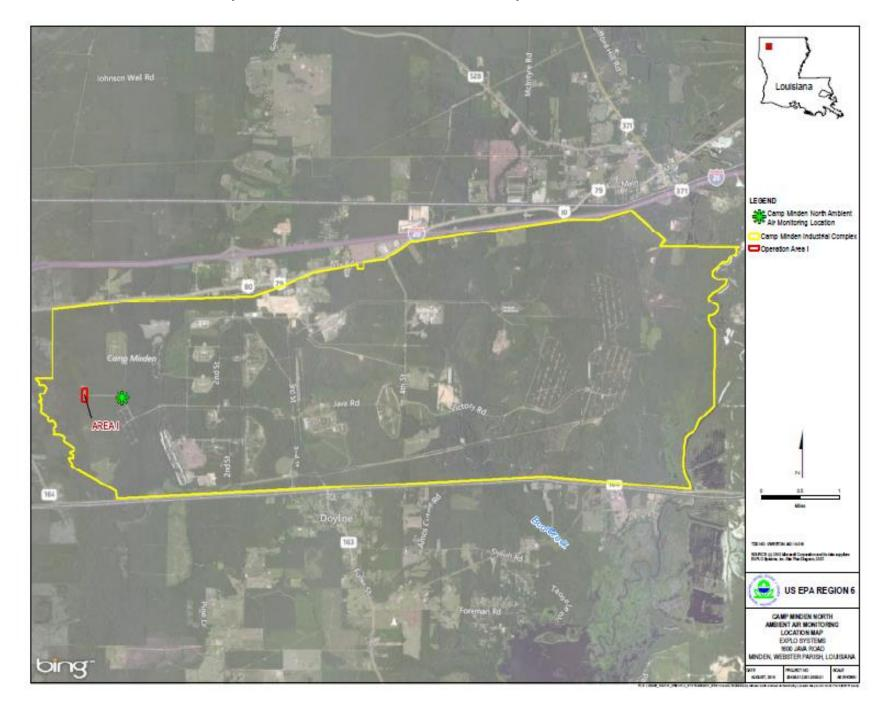
National Ambient Air Quality Standards (NAAQS) of criteria pollutants (CO, NO2, SO2, and PM2.5) are listed with specific time frames and calculation formulas. Please visit NAAQS website for more in-depth information on how these are calculated - <a href="https://www.epa.gov/criteria-air-pollutants/naaqs-table">https://www.epa.gov/criteria-air-pollutants/naaqs-table</a>.

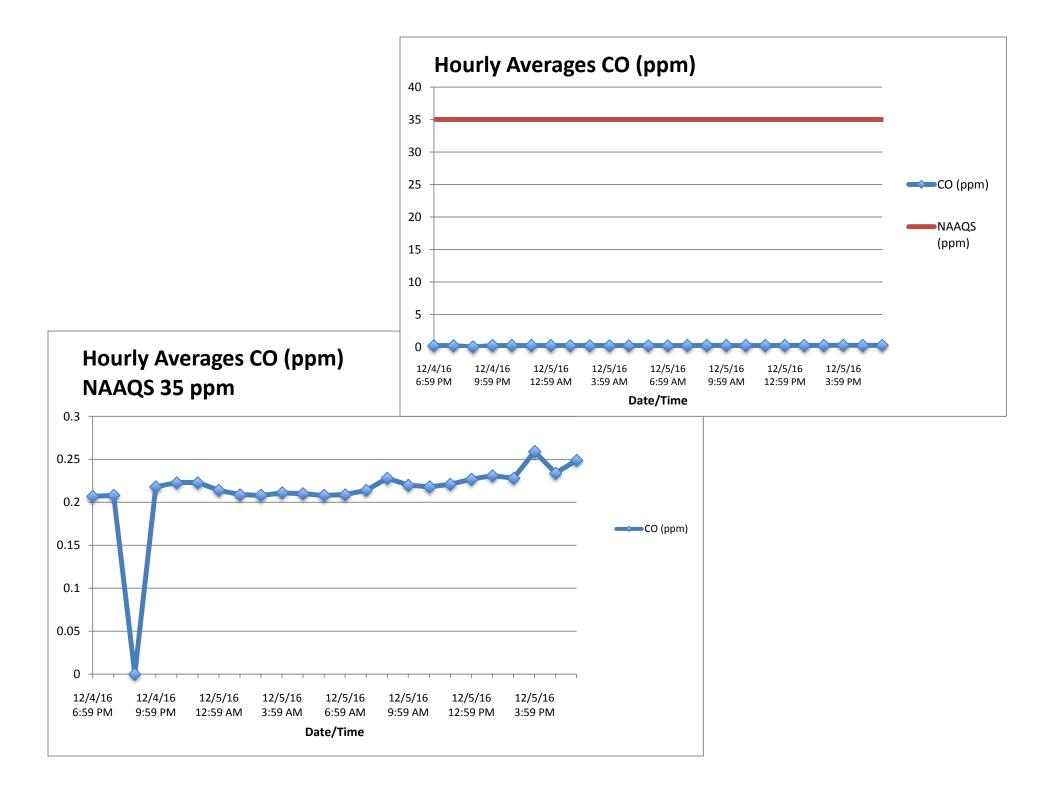
\*\*The monitoring database has been validated for calendar day 12/05/16 (through 00:00 12/06/16 CST). All analyzers were operating normally. The BAM clock was adjusted, and on-board data downloaded. These actions caused fault readings for hours 1300-1400 CST. Data for the day until 1400 were invalidated, pending recovery from the downloaded data.

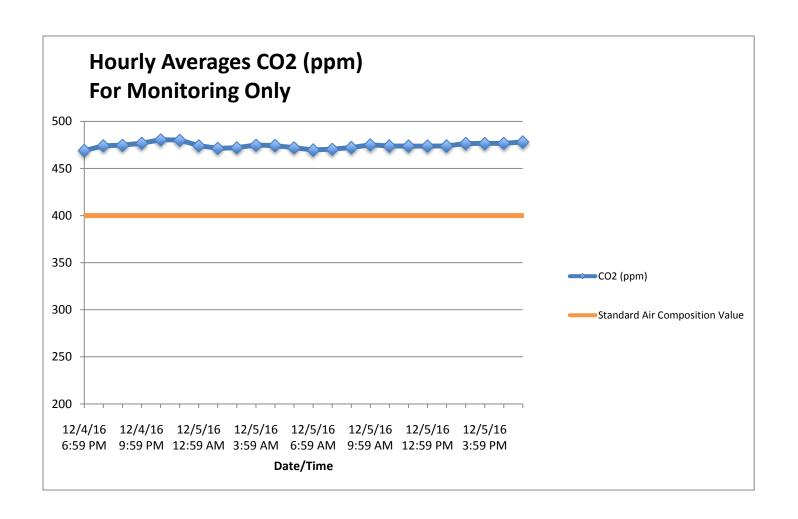
### Summary for 5 December 2016 at Camp Minden Area I

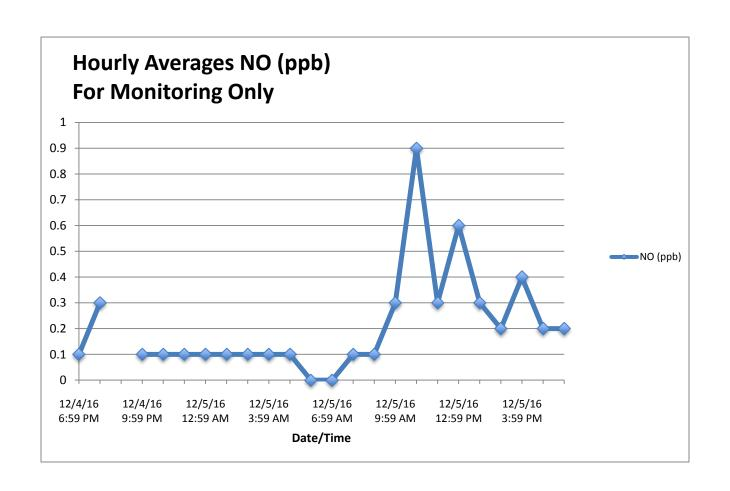
Analyte	Highest Hourly Average Measurement	Highest Measurement	Units	NAAQS Standard
CO	0.259	1.172	ppm	35 (1-hour)
CO2	480.5	489.6	ppm	For Monitoring Only
NO	0.9	24.7	ppb	For Monitoring Only
NO2	1.6	7.5	ppb	100 (1-hour)
NOX	2.3	32.2	ppb	100 (1-hour)
SO2	0.5	0.9	ppb	75 (1-hour)
Analyte	Average 24-hour Measurement	Highest Measurement	Units	NAAQS Standard
PM 2.5	5.6	11	ug/m3	35 (24-hour)

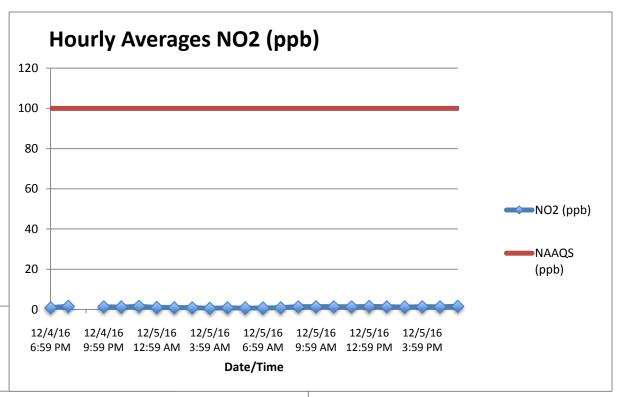
### **Camp Minden Area I Station Location Map for 5 December 2016**



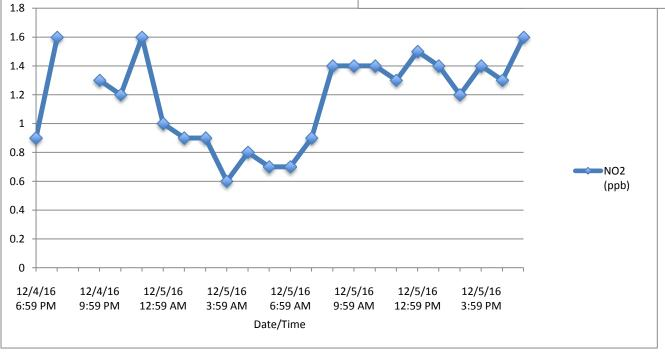


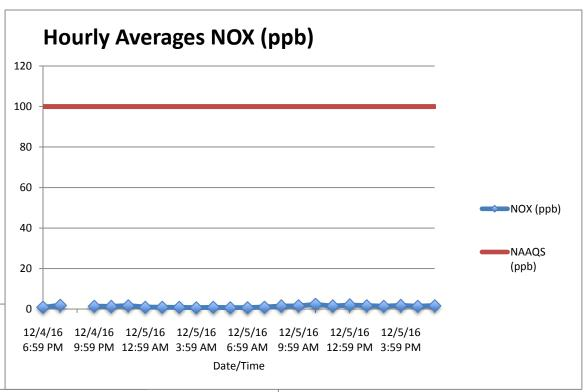




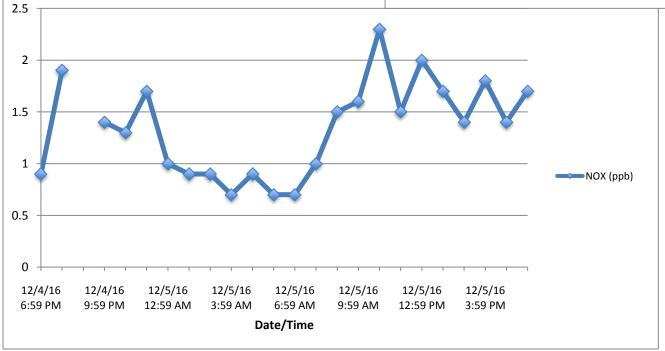


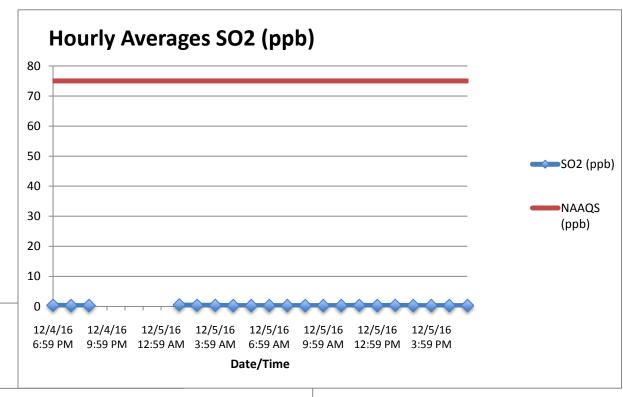
# Hourly Averages NO2 (ppb) NAAQS 100 ppb





## Hourly Averages NOX (ppb) NAAQS 100 ppb





# Hourly Averages SO2 (ppb) NAAQS 75 ppb

