Methane Emissions Reductions: Barriers, Opportunities and Possibilities for Oil and Natural Gas



2009 Annual Implementation Workshop





Agenda



Program Resources and Services

Overview of Annual Workshop

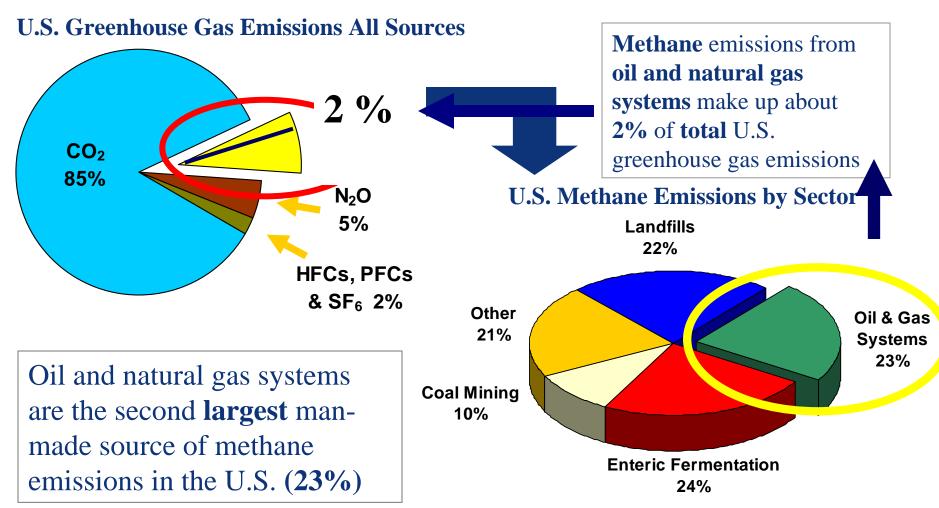


Overview & Highlights





Current U.S. Greenhouse Gas Emissions Estimates

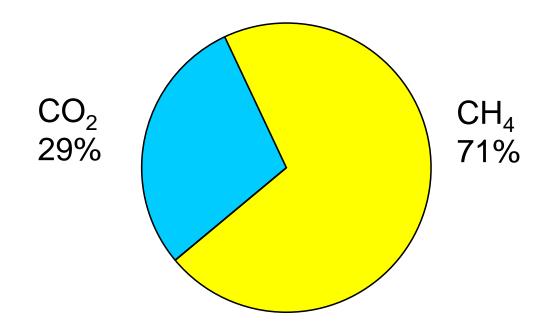


Source: EPA. *Inventory of U.S. Greenhouse Gas Emissions and Sinks 1990 – 2007.* April, 2009.



U.S. Natural Gas Industry GHG Emissions: 20 year Global Warming Potential Basis

Methane emissions comprise 72% of total U.S. Natural Gas industry GHG emissions



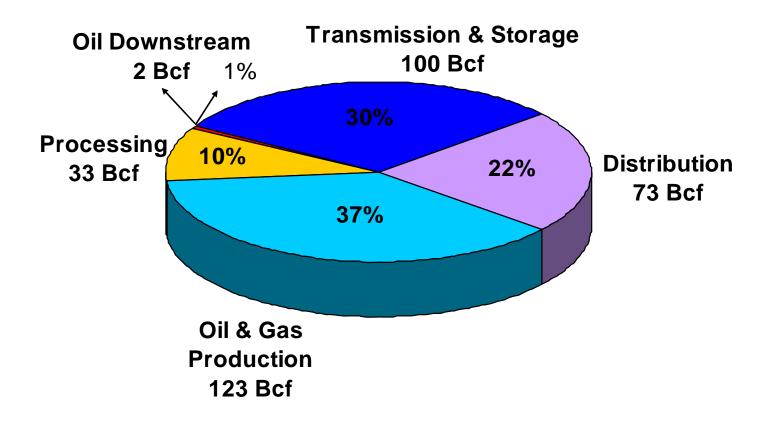
(N₂O Emissions are negligible)

EPA. *Inventory of U.S. Greenhouse Gas Emissions and Sinks 1990 – 2007.* April, 2009. Updated with 20-year GWP from IPCC. Changes in Atmospheric Constituents and in Radiative Forcing. 2007.



Background: U.S. Oil and Gas Methane Emissions by Sector

5 2007 U.S. methane emissions from oil and natural gas industry: 331 Bcf (2% of total U.S. greenhouse gas emissions)



Source: EPA. Inventory of U.S. Greenhouse Gas Emissions and Sinks 1990 – 2007. April, 2009.

Note: Natural Gas STAR reductions from gathering and boosting operations are reflected in the production sector.



U.S. Oil & Natural Gas Opportunities: Why Gas STAR?

§ 331 Bcf of methane emissions per year amounts to:

- \$1.49B worth of gas lost (at \$4.50/Mcf)
- ♦ CO₂ emissions from the electricity use of 17.7 million homes for one year
- Annual greenhouse gas emissions from 24.5 million passenger vehicles

U.S. oil and natural gas industry has an opportunity to cost-effectively reduce methane emissions resulting in:

- Improved safety
- Increased operational efficiency
- Increased domestic natural gas supply
- Increased revenue/profits
- Improved environmental performance





Cost-Effective Methane Mitigation Opportunities

Oil Production

Route casinghead gas to VRU or compressor for recovery & use or sale

Install VRUs on crude oil storage tanks

Natural Gas Production & Processing

Reduced emissions well completions

Aerial leak detection using laser and/or infrared technology

Install plunger lifts

Identify, measure & fix leaks in processing plants

Gas Transmission

Use pipeline pumpdown

Install vapor recovery units on pipeline liquid/condensate tanks

Identify, measure & fix leaks in compressor stations & pipelines

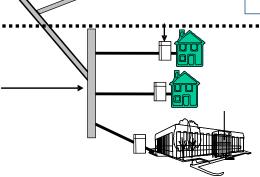
Re-route gas to fuel system or sales line or flare

Replace wet seals with dry in centrifugal compressors

Gas Distribution

Identify, measure & fix leaks in pipelines & metering and regulating stations

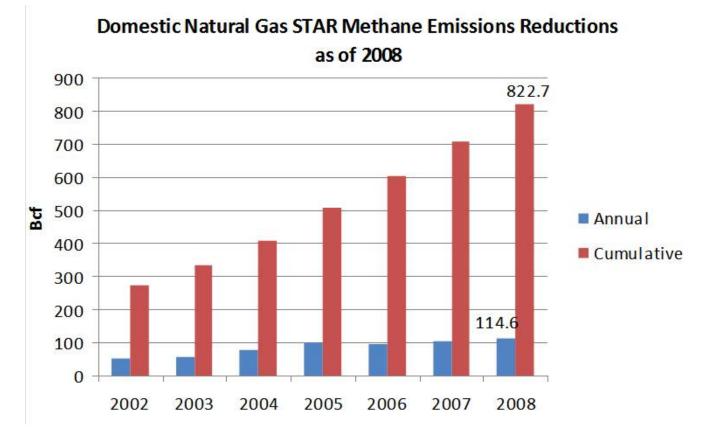
Inject blowdown gas into low pressure mains





2008 Another Successful Year Domestic Methane Emission Reductions

- ♦ Gas STAR Partners reduced methane emissions by 114.6 Bcf in 2008
 - § 822.7 Bcf in cumulative reductions since 1990





Natural Gas STAR Continues to Grow

Over 130 Partners, including 12 International Partners

New Partners

- **Arcland Energy**
- **Empresa Nacional del Petroleo (ENAP)** International Partner
- **ENAP Sipetrol S.A.** International Partner
- **♦ GAZ-SYSTEM S.A.** International Partner
- **Mighmount E&P LLC**
- Plains Exploration & Production Company
- Prism Gas Company



Technology Transfer Workshops

- **4** 2009 Technology Transfer Workshops
 - Charleston, WV (February 27, 2009)
 - Interstate Oil & Gas Compact Commission
 - Oklahoma City, OK (May 14, 2009)
 - Chesapeake Energy and Devon Energy
 - Billings, MT (August 31, 2009)
 - Montana Producers Association

Upcoming Marcellus Shale Workshop!

State College, PA - November 18, 2009

Cosponsor - Interstate Oil & Gas Compact Commission



Natural Gas STAR International

EPA expanded Program to include international operations in 2006 under the Methane to Markets Partnership.

6 Currently 12 International Partners

\langle Participation involves:

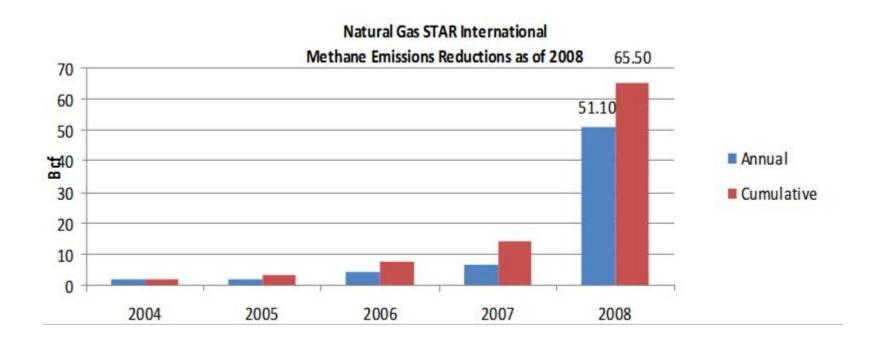
- Developing an implementation plan
- Identifying and implementing cost-effective projects
- Reporting your success

Support from Gas STAR International is available:

- Identify top cost-effective methane reduction project opportunities
- Conduct project pre-feasibility analysis
- On-site training and workshop development



Natural Gas STAR International Methane Emissions Reductions





Program Resources and Services





Web site: www.epa.gov/gasstar



Natural Gas STAR Program

U.S. ENVIRONMENTAL PROTECTION AGENCY



Contact Us Search: O All EPA This Area

You are here: EPA Home » Climate Change » Methane » Natural Gas STAR Program

emissions of methane, a potent greenhouse gas and clean energy source.

Methane Home

Natural Gas STAR Home

Basic Information

Accomplishments

Partners

Join the Program

Guidelines to Participation

Documents, Tools & Resources

Newsroom

Workshops/ Conferences

Natural Gas STAR International

Frequent Questions



Basic Information

Program Overview | Overview Oil and Natural Gas Industry | Methane Emission Sources and Opportunities | Industry Links

The Natural Gas STAR Program is a flexible, voluntary partnership that encourages oil and natural gas companies—both

domestically and abroad—to adopt cost-effective technologies and practices that improve operational efficiency and reduce



Accomplishments

Emission Reduction Achievements | New Tools and Resources



Partners

International Partners | Domestic Partners | Endorsers



Join the Program

Program Forms



Guidelines to Participation

Key Components of Natural Gas STAR | Annual Reporting | Beyond the Basics



Highlights FLARING AND VENTING REDUCTION ANATURAL GAS UTILISATION FORUM AMSTERDAM 3-5 DECEMBER 2008 NOV 11-13 - 15th Annual Natural Gas STAR Implementation Workshop The Natural Gas STAR Partner Update – Fall 2008 Other Current News



Key Program Resources

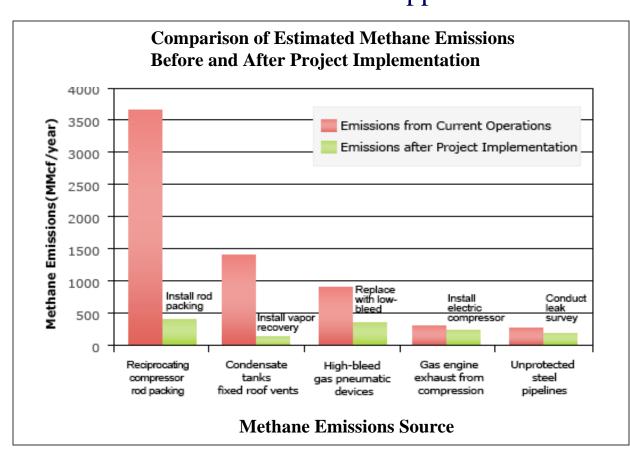
- Lessons Learned and PRO documents available in several languages!
 - **Nussian**
 - Spanish
 - Chinese
 - Arabic
- Service Provider Directory
- Partner Challenge



Natural Gas STAR "Partner Challenge"

♦ EPA offers one-on-one technical assistance to partners in identifying and prioritizing cost-effective methane emission reduction opportunities

- Uses company-specific data
- Quantifies Partners'
 methane emissions
 and identifies
 corresponding emission
 reduction opportunities
- Details economic and operational benefits of reduction technologies & practices



- Marcellus Shale Basin Producers Technology Transfer Workshop - State College, PA November 18, 2009
- ♦ Methane to Markets Partnership Expo – New Delhi, India March 2 – 5, 2010

For more information and workshop announcements: www.epa.gov/gasstar/workshops/index.html



Contact Information

4 Jerome Blackman

202-343-9630 blackman.jerome@epa.gov

6 Carey Bylin

202-343-9669 bylin.carey@epa.gov

Noger Fernandez

202-343-9386 fernandez.roger@epa.gov

Suzie Waltzer

202-343-9544 waltzer.suzanne@epa.gov

www.epa.gov/gasstar









Workshop Overview

Today

Plenary Session

Awards Luncheon Ceremony

3 Concurrent Track Sessions

Production

Gathering & Processing

Transmission & Distribution

Networking Reception

- Navarro Ballroom

- Hidalgo Ballroom

- Navarro Ballroom A

- Navarro Ballroom B

- Encino Room (Lobby level)

- Navarro Ballroom Foyer

Tomorrow

Climate Change Policy/MRR Update

Quantification & Measurement Panel

- Navarro Ballroom

- Navarro Ballroom

Networking Lunch

- Navarro Ballroom & Foyer