

# EPA's Burn Wise Outreach Campaign and Tools Available





# What is Burn Wise?

A voluntary partnership program of the EPA that emphasizes the importance of burning the right wood, the right way, in the right appliance to protect your home, health, and the air we breathe.

Goal: To promote upgrades to cleaner burning technologies, educate users on how to properly use their wood burning appliance and to ensure they understand the benefits (improved efficiency, safer home and family) of upgrading and proper operation.





# Why is Burn Wise Important?

- Wood burning appliance changeout projects have grown greatly over the last several years
  - <u>Settlement Agreements</u>: Since 2010, EPA has settled more than 15 environmental enforcement cases with \$17M going toward changeouts
  - Targeted Airshed Grants: In 2015 & 16, EPA awarded \$ more than \$10M for wood burning appliance replacement projects and more grants funds authorized
- During changeouts, most consumers upgrade to an EPA-certified wood stove, but we still see many smoky chimneys





# Who is Promoting the Burn Wise Message?

- EPA Regions
- States, Tribes and Local Agencies
- Chimney Sweeps/CSIA
- Non-profit Organizations
- Hearth, Patio, and Barbecue Association
- Retailers
- Manufacturers





# How to Apply the Burn Wise Messages?

- Post Burn Wise logo and website link on your organization's website
- Share Burn Wise message on social media
  - Re-share Burn Wise Facebook and Twitter posts
- Make printed educational materials available at all your outreach events

 Conduction educational campaign in conjunction with all wood burning appliance replacement programs

U.S. Environmental Protection Agency



# **Burn Wise Outreach Materials**







# What Burn Wise Tools are Available?

- Tip Sheet
- Posters
- Brochures
- Postcard
- Tear Pads
- Wood Shed Construction Plans
- Videos
- Social Media

<sup>\*</sup> Free hard copies are currently available for most tools







# Burn Wise Tools Target Audience & Distribution Channels

 <u>Target audience</u>: Current and future owners of wood burning appliances






# **Burn Wise Tip Sheet**

#### **Overview**

- Basic tips for starting a fire, seasoning wood, proper operation and maintenance of wood stove, and upgrade to a cleaner burning appliance
  - Available in both English and Spanish (Spanish version is only available online)
  - Size: 8 1/2" X 11"



https://www.epa.gov/burnwise/tip-sheets





### **Learn Before You Burn Poster**

#### **Overview**

- Poster encourages wood burners to "Burn the right wood, the right way, in the right appliance" and outlines 3 benefits and a call to action
  - Available in English
  - Size: 17" X 11"



https://www.epa.gov/burnwise/burn-wise-posters





# **Burn The Right Wood Tear Sheet**

#### **Overview**

- Tear sheet has the same message as our "Learn Before You Burn" poster
- Provides quick tips to review with homeowners
  - Developed in partnership with the Chimney Safety Institute of America and National Fireplace Institute
  - Available in English
  - Size: 3 1/2" X 8 1/2"



https://www.epa.gov/burnwise/burnwise-other-materials






# Your Old Wood Stove's Dirty Little Secret Poster

#### **Overview**

- Poster focuses attention to the issue of old stoves
- Ideally the similar brochure would accompany this poster
- The brochure explains why it is important to upgrade to a new stove
  - Available in English
  - Size: 17" X 11"



https://www.epa.gov/burnwise/burn-wise-posters





# Your Old Wood Stove's Dirty Little Secret Brochure

#### **Overview**

- Brochure spells out the benefits of moving from an uncertified wood stove to a cleaner burning option like an EPA-certified wood stove
  - Available in both English and Spanish (Spanish version is only available online)
  - Size: 8 1/2" X 11"



https://www.epa.gov/burnwise/burn-wise-brochures





# Wet Wood Is A Waste Brochure

### **Overview**

- Brochure spells out four simple steps to properly drying firewood before burning it in a wood burning appliance
  - Available in both English and Spanish (Spanish version is only available online)
  - Size: 8 1/2" X 11"



https://www.epa.gov/burnwise/burn-wise-brochures





# **Wet Wood Waste Tear Sheet**

#### **Overview**

- Tear sheet has a similar message as our "Split, Stack, Cover and Store" brochure
  - Developed in partnership with the United States Forest Service
  - Available in English
  - Size: 3 1/2" X 8 1/2"



https://www.epa.gov/burnwise/burn-wise-other-materials





# Build A Firewood Storage Shed - Plans and Materials List

#### **Overview**

- This one pager provides a list of the materials, cost, photo and simple schematics for building a wood shed that holds about one cord of wood
  - Available in English
  - Size: 8 1/2" X 11"





https://www.epa.gov/burnwise/burn-wise-other-materials

Link to video demonstrating how to build this shed: <a href="https://www.epa.gov/burnwise/burn-wise-videos">https://www.epa.gov/burnwise/burn-wise-videos</a>






# **Wood Smoke Activity Book**

#### **Overview**

- Children can read the story about best burning practices, color the pictures, and do the activities included in this activity book.
  - EPA does not have copies
     of this available but you can
     download and make copies
     off of EPA's Burn Wise
     website.
  - Available in English
  - Size: 8" X 11", 16 pages



https://www.epa.gov/burnwise/wood-smoke-activity-book





### **Learn Before You Burn Postcards**

#### **Overview**

- Postcards are a great reminder for homeowners to schedule an annual chimney inspection
  - Developed in partnership with the Chimney Safety Institute of America (CSIA)
  - Available in English
  - Size: 6" X 4"



https://www.epa.gov/burnwise/burn-wise-other-materials





# Split, Stack, Cover and Store Video

#### **Overview**

- Demonstrates the four simple steps to properly drying firewood
- Wet wood can create excessive smoke which is wasted fuel
- There is also a "Split, Stack, Cover and Store" brochure that relays this same message

#### Video

http://www.youtube.com/watch?v=y o1--Zrh11s







### How to Use a Moisture Meter Video

#### **Overview**

- Moisture meters allows you to test the moisture level in wood
- Tips on how to properly use a moisture meter to test firewood
- Burning dry, seasoned firewood with a moisture content of 20% or less can save money and help reduce harmful air pollution - indoors and out

#### Video

http://www.youtube.com/watch?v=j M2WGgRcnm0







### **Asthma and Wood Smoke Videos**

#### **Overview**

 The videos highlight the health effects (e.g., asthma) related to particulate matter (PM) exposure from residential wood smoke



#### **Videos**

- Wood Smoke and Asthma: Breathe Easier
   <a href="http://www.youtube.com/watch?v=sJQ41VDDA6Q">http://www.youtube.com/watch?v=sJQ41VDDA6Q</a>
- Wood Smoke and Asthma: Reduce Smoke <a href="http://www.youtube.com/watch?v=aJX">http://www.youtube.com/watch?v=aJX</a>
   j9j3g7EM
- Wood Smoke and Asthma: Dry Firewood <a href="http://www.youtube.com/watch?v=Z-OfbPiXPUU">http://www.youtube.com/watch?v=Z-OfbPiXPUU</a>





**Social Media** 

- Subscribe to RSS content
- Join us on Facebook
   http://www.facebook.com/EPABurnWise
- Follow us on Twitter
   http://twitter.com/epaburnwise
- Find photos on Flickr <u>http://www.flickr.com/photos/epaburnwise/</u>





# For more information or to request free copies of outreach materials contact

Larry Brockman

brockman.larry@epa.gov

Office: 919-541-5398

www.epa.gov/burnwise