

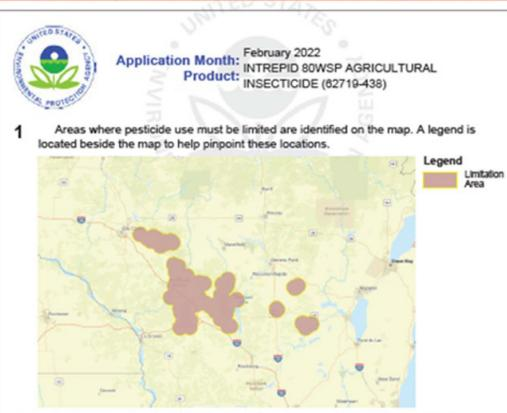
Bulletins Live! Two

A summary of what has changed in the modernized BLT

Basics of Bulletins

- If limitations on pesticide use are necessary to protect listed species in an area, that information is relayed through a Pesticide Use Limitation Area (PULA)
- A PULA consists of:
 - Spatial data
 - Product/application/formulation information
 - Limitation/mitigation language
- This information is converted into a 'printable' pdf called a **Bulletin**

Endangered Species Protection Bulletin



2 Look below at the Pesticide Use Limitation Summary Table. This table lists the user selected Active Ingredient(s) (ALs) or Product(s) with pesticide use limitations on the printed map. Locate the Active Ingredient (AI) or Product you intend to apply in this table and identify the code in the last column. This code indicates the specific limitation associated with that AI or Product. A limitation description for each code can be found below in the Codes and Limitations Table. If multiple Pesticide Use Limitation Areas (PULAs) are visible on the map, these tables provide information for the highlighted PULA.

If you are applying a pesticide that contains more than one Active Ingredient, or multiple Products, then multiple codes may apply. Follow the limitations for all codes when using this pesticide.

This document contains legal requirements for the use of certain pesticides. Do not modify any text, graphics or coloration or otherwise alter this document. ESPP Contact: ESPP@epa.gov Phone: 1-844-447-3813

Endangered Species Protection Bulletin

Pesticide Use Limitation Summary Table

Product	AI	Use	Method	Form	Code
INTREPID 80WSP AGRICULTURAL INSECTICIDE (62719-438)	Methoxyfenozide	Cranberrie s	Aerial spray	Any form	1a
INTREPID 80WSP AGRICULTURAL INSECTICIDE (62719-438)	Methoxyfenozide	Cranberrie s	Ground spray	Any form	1a
INTREPID 80WSP AGRICULTURAL INSECTICIDE (62719-438)	Methoxyfenozide	All Other Uses	Ground spray	Any form	1
INTREPID 80WSP AGRICULTURAL INSECTICIDE (62719-438)	Methoxyfenozide	All Other Uses	Aerial spray	Any form	1

Codes and Limitations Table

 Code
 Limitation

 1
 Do not apply this product in the specified areas.

This document contains legal requirements for the use of certain pesticides. Do not modify any text, graphics or coloration or otherwise alter this document. ESPP Contact: ESPP@epa.gov Phone: 1-844-447-3813

Not all chemicals that list BLT on the label will have PULAs

- The pdf will show a blank map
- The text will read, "Currently, no pesticide use limitations exist within the printed map view for the month/year and product you selected, beyond the instructions specified on the pesticide label."

Endangered Species Protection Bulletin



Currently, no pesticide use limitations exist within the printed map view for the month/year and product you selected, beyond the instructions specified on the pesticide label.

Follow the use instructions on your label.

Ensure that your pesticide application area is within the printed map view. If it is not, follow the directions on the Instructions Tab to ensure that your pesticide application area is captured within the printed map view.

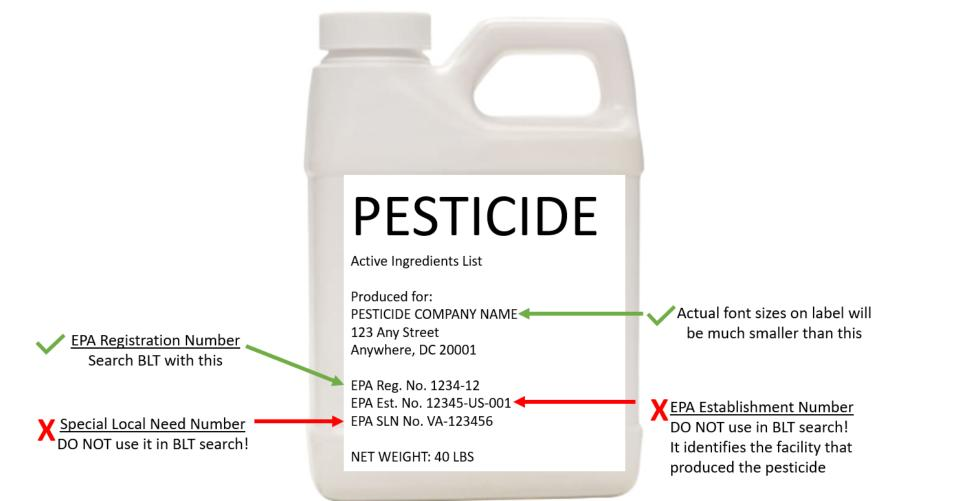
Please check back if you plan to apply your pesticide in an area outside the map view or in a month and year other than the one for which this Bulletin is valid.

This document contains legal requirements for the use of certain pesticides. Do not modify any text, graphics or coloration or otherwise alter this document. ESPP Contact: ESPP@epa.gov Phone: 1-844-447-3813

Overview of improvements

- 1. Updated web framework
- 2. Increased system capacity
- 3. Added Dynamic Searches for Product Information by using EPA's Pesticide Product Label System (PPLS)
 - BLT now has faster search times
 - Also, removed Product Search, which was confusing and could lead to errors

- Product Name Search was confusing and could result in errors:
 - Too many similar sounding product names
 - Users were inputting incorrect active ingredient
- Users in BLT will now only be able to search by EPA registration number
- New web language has been developed to help users find EPA registration Numbers.

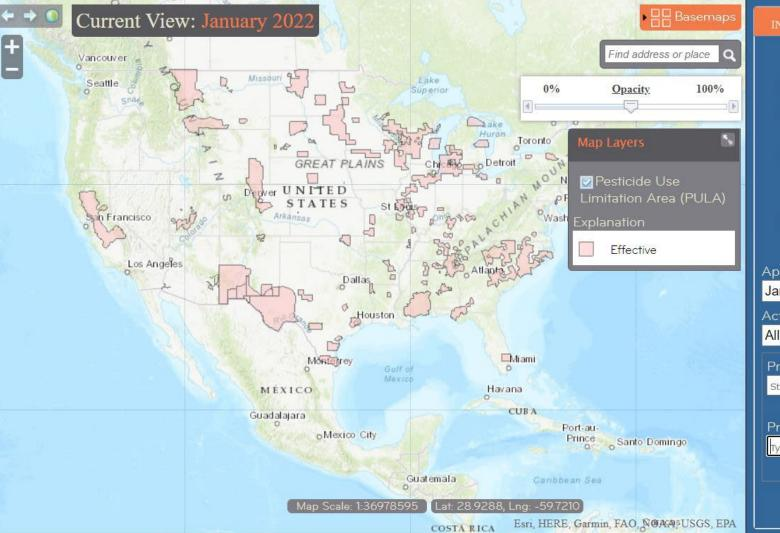


Instructions for using BLT

We plan to update the "Understand Bulletins Live! Two" Webinar soon.

We have already updated the following resources:

- Written Tutorial
 - <u>Read the tutorial Bulletins Live! Two</u>
- Quick Start Guide
 - <u>https://www.epa.gov/endangered-species/endangered-species-protection-bulletins#quick</u>
- Learn how to locate the EPA registration number to search for a product in Bulletins Live! Two
 - <u>https://www.epa.gov/endangered-species/endangered-species-protection-bulletins#how-to</u>

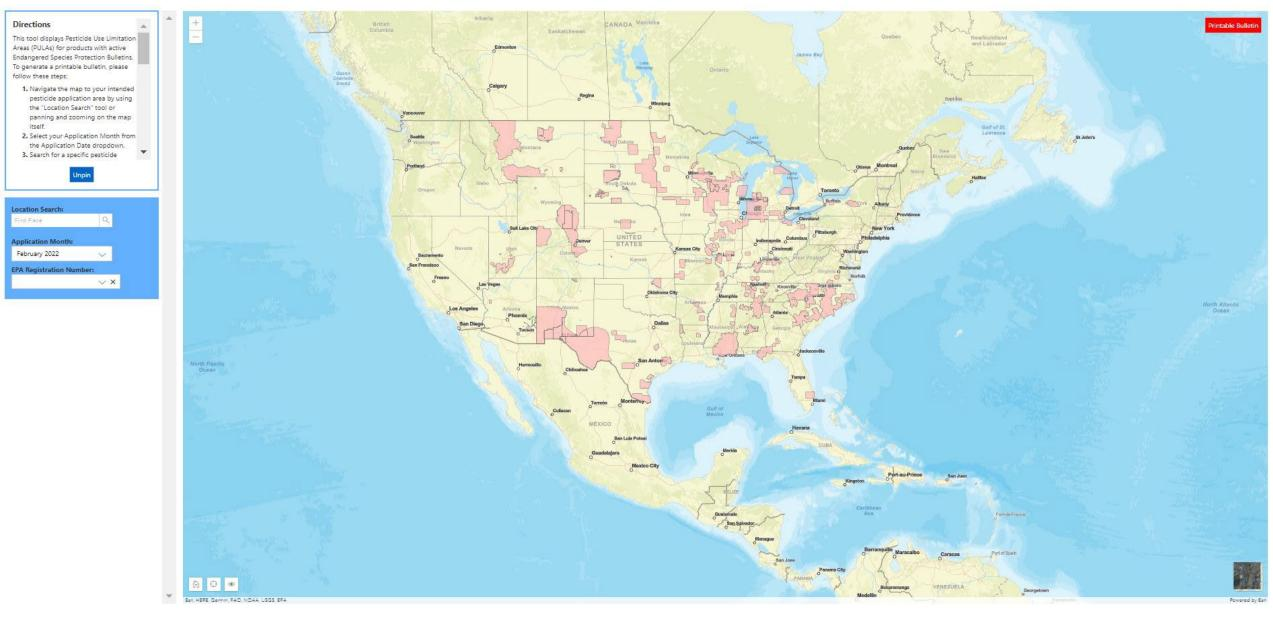


ISTRUCTIONS RESULTS

- and using the + and puttons to zoom in and out, or
- b. Enter your intended pesticide application area into the Location Search Tool to automatically zoom to that location.
- 2. Select your Application Month.
- 3. Optional: Refine your search by entering a specific active ingredient or product and click the "Search" button. (Default is all active ingredients and products).
- 4. Click on the PULA within your intended pesticide application area to activate the Results Tab with the associated limitations and print your Bulletin. If no PULA is present, click the "Search" button to activate the "No Limitations" dialog box and print your Bulletin.
- 5. To complete an additional search, use the "Clear All" button to clear your current results.

Application Month:	
January 2022	
Active Ingredient:	
All	
Product Name:	
Start typing Product name	
OR	
Product Registration Number:	
Type Product Registration #	
	SEARCH CLEAR ALI

Former interface



Updated, current interface



Bulletins Live! Two

Thank you! Questions? Email <u>espp@epa.gov</u>

Presenters: Stephen Muela <u>muela.stephen@epa.gov</u>

Amy Adams <u>adams.amy@epa.gov</u>