



## Commissioning and Retro-Commissioning for Food Retailers

April 27, 2023

### **Today's Host**



#### **Annie Kee**

Environmental Protection Specialist U.S. Environmental Protection Agency (EPA) Stratospheric Protection Division Email: <u>kee.annie@epa.gov</u>



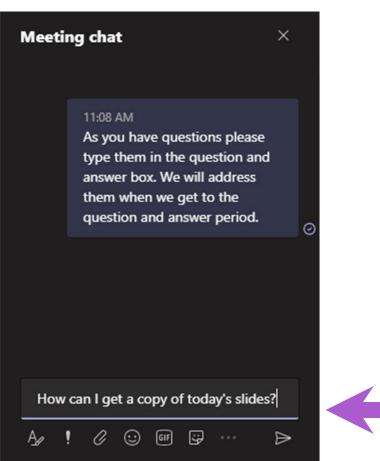
**Annie** is an Environmental Protection Specialist in the Stratospheric Protection Division (SPD) in EPA's Office of Air and Radiation, where she works on rulemakings under the American Innovation and Manufacturing (AIM) Act and partnership programs. Prior to SPD, she also worked on EPA's SmartWay program, which helps companies advance supply chain sustainability by improving freight transportation efficiency.

#### Questions



#### **Question and Answer (Q&A) Session**

- Participants are muted
- Questions will be moderated at the end
- To ask a question, enter your comment into the chat box





#### Webinar Feedback and Materials



#### **Feedback Form**

- We value your input!
- The link to a feedback form will appear in the chat window

#### **Recording and Slides**

- Webinar is being recorded
- Materials will be posted on the GreenChill website under Events and Webinars: www.epa.gov/greenchill
- To receive notification when materials are posted email: EPA-GreenChill@abtassoc.com

### **Program Overview**





www.epa.gov/greenchill

GreenChill is a voluntary partnership program that works collaboratively with the food retail industry to reduce refrigerant emission and decrease stores' impact on the ozone layer and climate system

GreenChill works to help food retailers:

- Lower refrigerant charge sizes and eliminate leaks
- Transition to environmentally friendlier refrigerants
- Adopt green refrigeration technologies and best environmental practices

#### **Become a GreenChill Partner!**



## Join your Industry Peers!

GreenChill is
Actively Recruiting
New Food Retail
Partners









Become a GreenChill partner!

**The GreenChill Partnership Process** 

epa.gov/greenchill/about-greenchill-corporate-emissions-reduction-program

### **Upcoming GreenChill Webinars**




 We are planning GreenChill's 2023 webinar series. Email <u>GreenChill@epa.gov</u> if you have any ideas for a webinar or would like to present.

 To be added to our webinar invitation list, email <u>EPA-GreenChill@abtassoc.com</u>

### **Learn More**







www.epa.gov/greenchill

GreenChill@epa.gov





### **Today's Speaker...**

#### **Peter Dee**



#### **Peter Dee**

Sales & Services Director

Food Retail North America

Phone: 443 425 4740

Email: <a href="mailto:deepeter@danfoss.com">deepeter@danfoss.com</a>



**Peter Dee** is the Sales & Service Director for Danfoss Food Retail - business segment North America, a \$400 million subsidiary and largest market for the global manufacturer of high-efficiency heating, air-conditioning, refrigeration, and motion systems. He has over 34 years of industry experience. Peter joined Danfoss in 2012 and is responsible for all Food Retail End-users, Original Equipment Manufacturers (OEM) and Large Service Contractors. Peter also sits on the Board of Directors for the North America Sustainable Refrigeration Council (NASRC), a nonprofit organization. NASRC is a powerful network of supermarket industry stakeholders working together to remove the barriers preventing the adoption of climate-friendly refrigerants, where Danfoss is one of the founding members.



### Commissioning and Retro-Commissioning for Food Retailers

### What is Commissioning?





Commissioning is a process – a systematic process of ensuring that a building performs per the design intent, contract documents, and the owner's operational needs. Commissioning is fundamental to the success of the whole-building design process.



Commissioning is not a single process or task.



Commissioning will not correct design flaws but will identify them.



Commissioning can allow for improved efficiencies and reduced construction cost by identifying issues and improper equipment selection.



Commissioning has long term impacts and cost savings by ensuring not only did you get what you paid for, but also by ensuring everything is operating as designed and expected.

### **New Store Commissioning**





Project Kick Off:

Engineering-Construction plans and design Statement of work (SOW), manage planned visits What are the expected outcomes

Identify roles and responsibilities, who is responsible for what

Communication streams, how do you ensure a direct line for communication to efficiently adjust or address items



#### Goals

By first ensuring that everything is installed per specification, you must then be sure that the engineering is operating per expectation. Especially with new technologies, did they perform as expected, did they operate as efficiently as designed and expected, etc.



#### Expectations

Involvement of Operations and Maintenance personnel in the entire process. Training on how the store is expected to operate, new technology reviews, observations and concerns from the Maintenance teams. Become an active listener to possible and/or consistent issues that can be avoided.

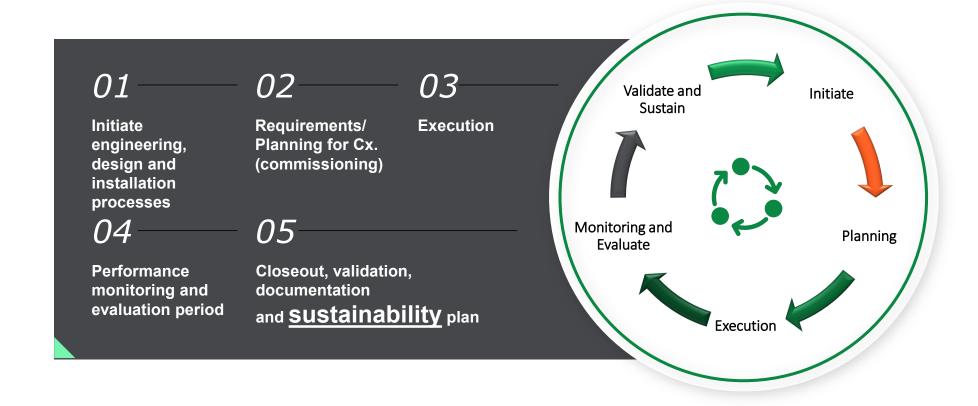


#### Flexibility

Revising specifications due to these findings, differentiate between a site specific and/or a minor adjustment or a major engineering change that may be required.

# Steps to Approaching a Quality Commissioning on New Stores





#### What to Document and Who



#### **Commissioning Agency**



#### **Capture Lessons Learned Topics:**

Project Manager Logs: Project progress and stakeholder communication (set time frame and cadence), single point of contact Vendor/Contractor Logs: Safety, Scope of Work, Quality Assurance

Utility Incentives Log: incentives process, goal and achievement progress (constantly monitored in order to adjust and meet goals, also to ensure **product integrity** above all else)

#### Commissioning Agent/Project Owner

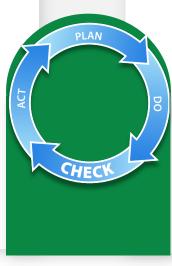


#### **Capture Learnings via Report:**

Note mistakes being made to avoid repeating them on future commissionings\*

Note observations of events that are likely to happen again and therefore input to Best Practices (replicate problem solving to avoid pitfall) Note observations that are deviations from assumptions or experiences

Note observations, learning, problem solving to be shared at the beginning of next project execution



\*\*\* Back Office Task

### **Proper Documentation**



Proper documentation is required to ensure a successful commissioning project.



#### End User Project Requirements

Purpose and use of the building



#### The Basis for the Building Design

How is the design expected to operate, parameters and expectations of the building envelope and all systems within it?



#### **The Commissioning Plan**

What are the overall goals? How and what are you trying to achieve is the intended outcome based on the Commissioning Program.



#### **Functional Test Set**

Is this design new or is it a proven design? Can anything be improved? Does a particular system or piece of equipment need to be reevaluated?



#### Training and Documentation

Necessity for both Operations and Maintenance Teams



#### The Final Commissioning Report

Lessons learned, valuable insight into areas needing review, equipment selections, design flaws and achievements, etc.







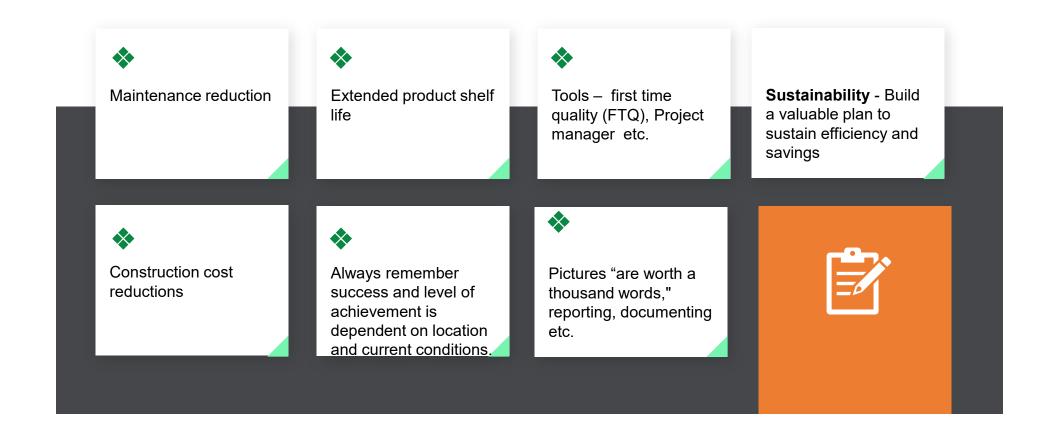


#### **ACCOUNTABILITY FOR COMPLIANCE**

Project compliance demands definitive proof.

### **Summary of Some of the Benefits**







### **Industry Terms**



01

#### **Retro-Commissioning**

Commissioning is the process of planning, documenting, scheduling, testing, adjusting, verifying, and training to provide a new facility that operates as per the owner's project requirements (OPR). Retro-Commissioning is the application of the commissioning process to existing operating facilities not previously commissioned.

02

#### **Re-Commissioning**

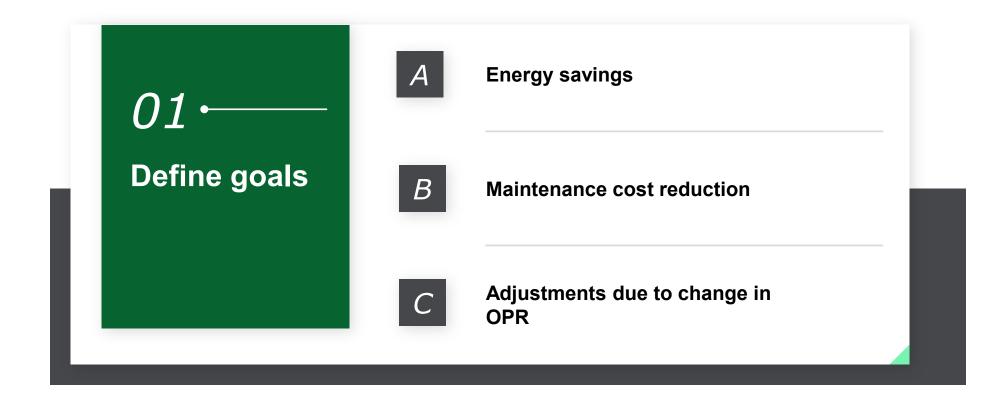
Re-Commissioning is the process of commissioning a site or system that has previously been commissioned based on the current, owner's requirements.

03

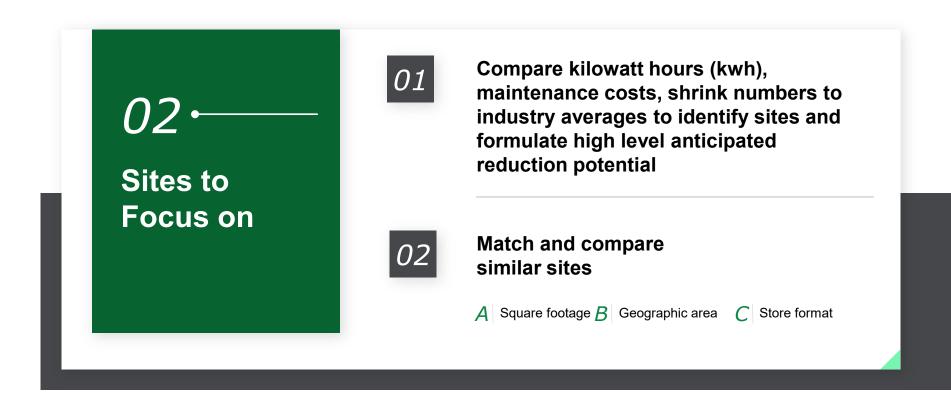
#### **Continuous Commissioning**

Program developed during or after any of the three processes to ensure benefits gained are maintained.

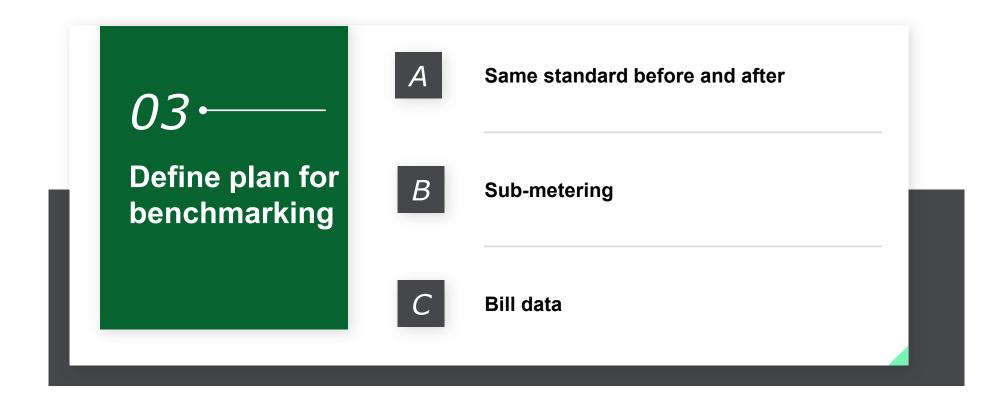




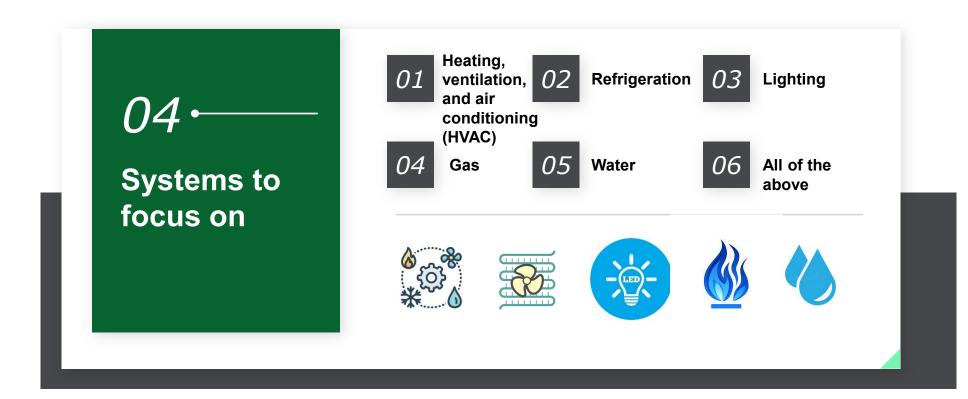






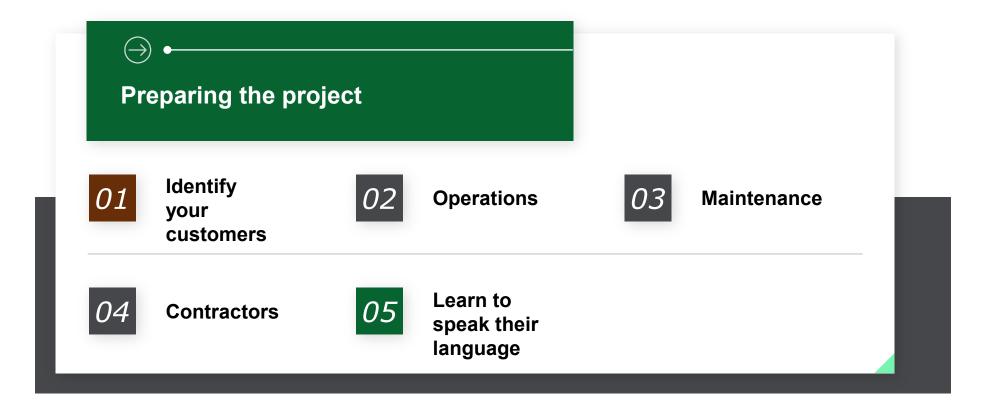




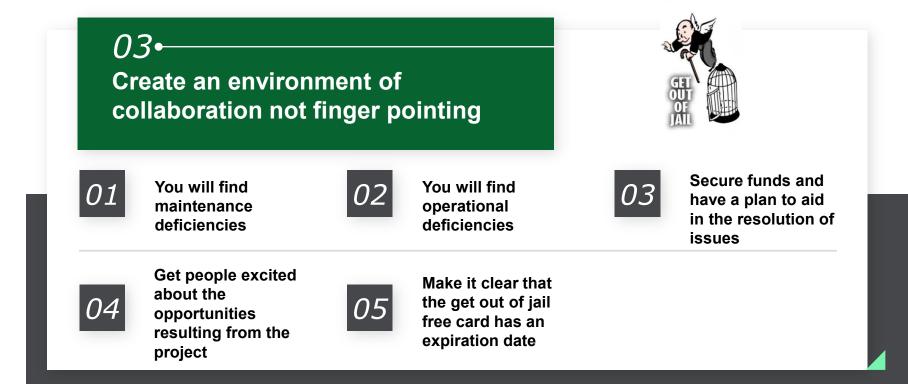


### **Retro-Commissioning – Stakeholders**

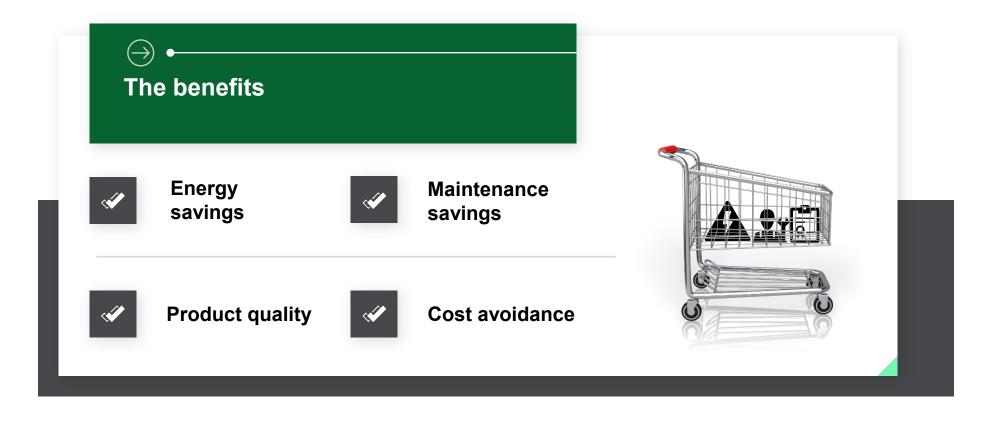




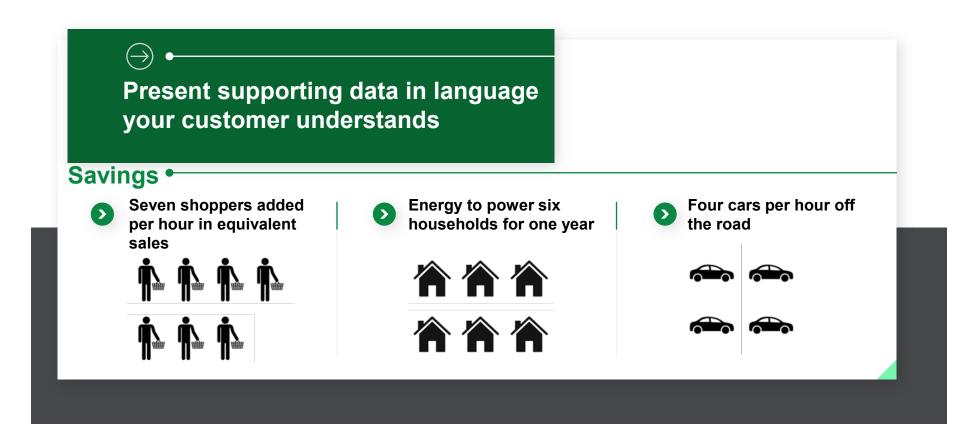











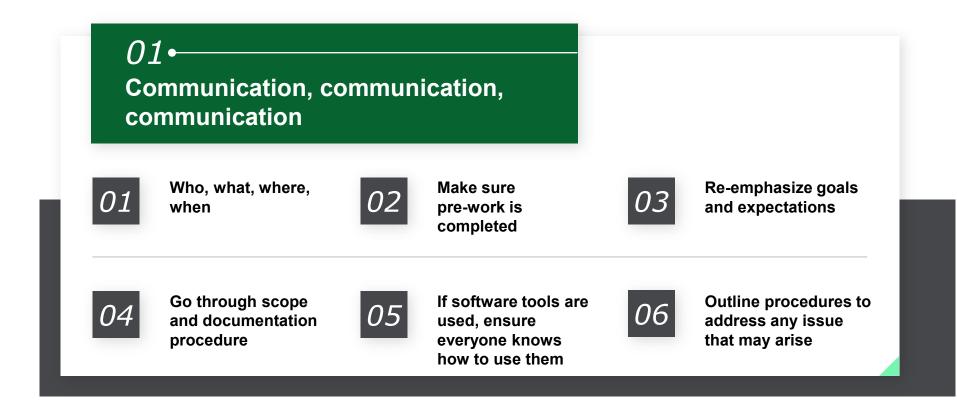






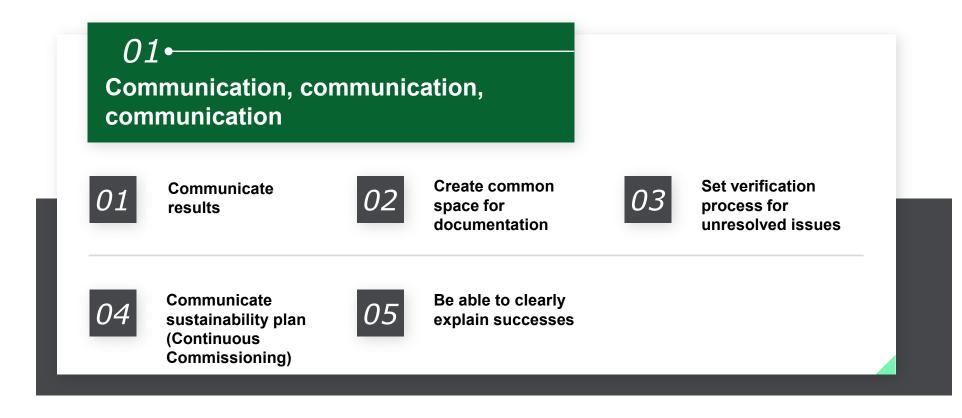
### **Retro-Commissioning Project Kick Off**





### **Retro-Commissioning Project Wrap Up**





### **Continuous Commissioning/ Sustainability**





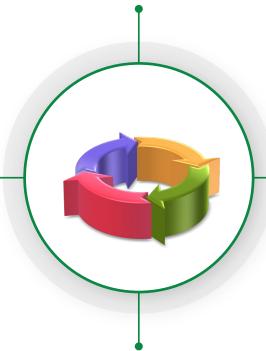
#### **Training**

- This should start in the beginning
- Clear communication about reasons, benefits, goals, expectations
- > Equipment-specific if needed



#### **Automation**

- Receive reports of significant changes in programming
- React to significant changes quickly



#### Accountability

- > Should start with assistance
- Benchmarking
- Make success part of evaluations
- Recognition or rewards for success
- > Penalties for noncompliance



#### **Automation**

- Automate the verification process
- Install monitoring peripherals on critical equipment
- Alarm on deviations



# Thank you!

#### **Contacts**



#### **Speaker**

 Peter Dee, Danfoss <u>deepeter@danfoss.com</u>

#### **GreenChill**

 Annie Kee, U.S. EPA kee.annie@epa.gov

#### **Webinar Materials Posted!**

The slides from the April 12<sup>th</sup> GreenChill webinar have been posted the Events and Webinars page:

www.epa.gov/greenchill/events-and-webinars

Join our webinar invitation list or request today's slides: <a href="mailto:EPA-GreenChill@abtassoc.com">EPA-GreenChill@abtassoc.com</a>
Access past webinar slides and recordings: <a href="www.epa.gov/greenchill/events-and-webinars">www.epa.gov/greenchill/events-and-webinars</a>