

OVERVIEW OF THE 2024 DRAFT 1,1-DICHLOROETHANE RISK EVALUATION & DRAFT 1,2-DICHLOROETHANE HUMAN HEALTH HAZARD TECHNICAL SUPPORT DOCUMENT

Office of Pollution Prevention and Toxics U.S. Environmental Protection Agency



# INTRODUCTION TO TSCA

Seema Schappelle, Ph.D.; OCSPP/OPPT/ECRAD/RAB4

### ACKNOWLEDGEMENTS

Authors and/or Contributors: Janet Burris (Risk Assessment Lead), Seema Schappelle (Branch Supervisor), Clara Hull (Risk Determination Lead), Aderonke Adegbule, Katherine Anitole, Tyler Amrine, Sarah Au, Brian Barone, Stan Barone, Albana Bega, Joshua Booth, Jennifer Brennan, Nicholas Castaneda, Craig Connolly, Jone Corrales, Karen Eisenreich, Kellie Fay, Rebecca Feldman, Janine Fetke, Patricia Fontenot, Ross Geredien, Bryan Groza, Andrea Hindman, Lauren Housley, William Irwin, Annie Jacob, Keith Jacobs, Jonathan Kaiser, June Kang, Grace Kaupas, Ryan Klein, Benjamin Kunstman, Virginia Lee, Matt Lloyd, Edward Lo, Bryan Lobar, Anna Lowit, Yadi Lopez, Kiet Ly, David Lynch, Greg Macek, Rony Arauz Melendez, Bethany Masten, Andrew Middleton, Azah Abdalla Mohamed, Nerija Orentas, Brianne Raccor, Simon Regenold, Christina Robichaud, Anthony Rufka, Abhilash Sasidharan, Ali Shohatee, Cory Strope, Kelley Stanfield, Nicholas Suek, Catherine Taylor, David Turk, Leora Vegosen, Kevin Vuilleumier, Jason Wight, William Wimbish, Joel Wolf, and Eva Wong

Technical Support: Mark Gibson, Hillary Hollinger, S. Xiah Kragie, and Houbao Li

**Contract Support:** Abt Global, ERG, ICF, and SRC, Inc.

Technical Experts: David Burden, Andrea Hindman, Jonathan Phillip Kaiser, Randall Ross, and Tony Williams

### PRESENTATION OUTLINE

Presenter	Presentation Section	Charge Question
Seema Schappelle	Introduction to TSCA	
Janet Burris	1,1- and 1,2-Dichloroethane Background	N/A
Nerija Orentas	1,1-Dichloroethane Environmental Exposure	1
Jennifer Brennan	1,1-Dichloroethane Environmental Hazard Read-Across Approach	2a, 2b
Janet Burris/ William Irwin	Introduction to Human Health Hazard Assessment 1,1-Dichloroethane Human Health Hazard Read-Across Approach	3a, 3b, 3c, 9a, 9b
Ali Shohatee	1,1- and 1,2-Dichloroethane Non-Cancer Oral Human Health Hazard Assessment	4a, 4b, 4c, 5a, 5b, 5c, 5d, 11, 12
Katherine Anitole	1,1- and 1,2-Dichloroethane Non-Cancer Inhalation Human Health Hazard Assessment	6a, 6b, 6c, 7a, 7b, 7c
Katherine Anitole	1,1- and 1,2-Dichloroethane Cancer Assessment	9c, 9d, 9e, 9f, 9g, 12
William Irwin	Dermal Absorption: Interpretation and Use of the In Vitro Study	8
Greg Macek	Occupational Exposure	10a, 10b, 10c

### **REGULATORY CONTEXT**

**TSCA Section 6(b)** requires EPA to conduct risk evaluations to determine whether a chemical substance presents an unreasonable risk of injury to health or the environment, without consideration of costs or other non-risk factors, including an unreasonable risk to potentially exposed or susceptible subpopulation(s) (PESS) identified by EPA as relevant to the risk evaluation under the conditions of use (COU)

### EPA REQUIREMENTS UNDER TSCA

- Evaluate existing chemicals with clear and enforceable deadlines
- Must use best available science using reasonably available information and make decisions based on the weight of scientific evidence
- Develop a risk-based chemical assessment without consideration of costs or other non-risk factors
- Consider risks to potentially exposed or susceptible subpopulations (PESS) determined to be relevant to the evaluation
- Address unreasonable risks identified in risk evaluation

### TSCA RISK EVALUATIONS OVERVIEW

- The risk evaluation considers exposure and hazard to determine whether a chemical substance presents an unreasonable risk to human health or the environment under the conditions of use (COUs)
- The risk evaluation is the **primary science support document** the Agency uses if it is necessary to issue regulations to address unreasonable risks identified as part of the evaluation
- To the extent the Administrator makes a decision based on science, the Administrator shall use scientific information, technical procedures, measures, methods, protocols, methodologies, or models, employed in a manner consistent with the best available science... [Section 26(h)]

### SOME KEY TERMS FROM TSCA

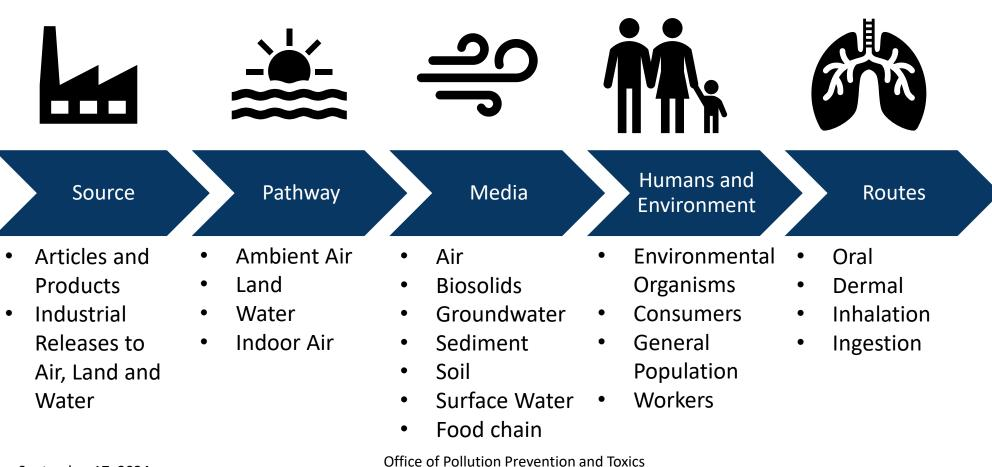
- EPA will document that the risk evaluation is consistent with the **best** available science and based on the weight of scientific evidence. In determining best available science, EPA shall consider as applicable:
  - (i) The extent to which the scientific information, technical procedures, measures, methods, protocols, methodologies, or models employed to generate the information are reasonable for and consistent with the intended use of the information
  - (ii) The extent to which the information is relevant for the Administrator's use in making a decision about a chemical substance or mixture
  - (iii) The degree of clarity and completeness with which the data, assumptions, methods, quality assurance, and analyses employed to generate the information are documented
  - (iv) The extent to which the variability and uncertainty in the information—or in the procedures, measures, methods, protocols, methodologies, or models—are evaluated and characterized
  - (v) The extent of independent verification or peer review of the information or of the procedures, measures, methods, protocols, methodologies or models

### WEIGHT OF SCIENTIFIC EVIDENCE

- To meet the law's requirement to base decisions in TSCA risk evaluations on the weight of scientific evidence (WOSE), EPA relies on established Agency guidance documents which provide consistency and formality to a process that looks to integrate multiple and often heterogenic lines of evidence
- The WOSE assessment is based on the strengths, limitations, and interpretation of data available, information across multiples lines of evidence and how these different lines of evidence may or may not fit together when drawing conclusions
- The WOSE assessment examines multiple lines of evidence from scientifically relevant published or publicly available studies in the peer reviewed scientific journals, studies conducted in accordance with OECD or EPA guidelines, gray literature, and/or any other studies, scientific information, or lines of evidence that are of sufficient quality, relevance, and reliability, are evaluated across studies and endpoints into an overall assessment
- EPA has provided a summary WOSE narrative or characterization to accompany a detailed analysis to transparently describe the conclusion(s), as well as explain the selection of the studies or effects used as the main lines of evidence and relevant basis for conclusions. EPA encourages differing scientific opinions or DSOs as a necessary part of the scientific process (https://www.epa.gov/scientificintegrity/approaches-expressing-and-resolving-differing-scientific-opinions)



### TSCA RISK ASSESSMENT CONSIDERATIONS



10

U.S. Environmental Protection Agency

### **€EPA** TSCA RISK EVALUATIONS FOR RISK MANAGEMENT Impose Restrictions to Eliminate the Unreasonable Risk EPA determination of **Risk Management Unreasonable Risk Risk Evaluation** Risk evaluation must be completed in 3 years ulletusing reasonably available information • The risk evaluation process is an incremental EPA determination of No Unreasonable Risk and iterative process with the development of new assessment methods and approaches over time

### SCIENCE QUALITY AND TRANSPARENCY

### Internal

- Peer Review
  - Technical Teams
  - Senior Scientists
  - Management
- Collaboration
  - Office of Pesticide Programs (OPP)
  - Office of Research and Development (ORD)
  - Office of Water (OW)
  - Office of Air and Radiation (OAR)
  - Science Policy Council (OCSPP)

### External

- Public Comment
- Peer Review
  - Science Advisory Committee on Chemicals (SACC)
  - Human Studies Review Board (HSRB)
  - National Academies of Sciences, Engineering, and Medicine (NASEM)
  - Journal publications
  - Contract review
  - Letter peer review
- Stakeholder Engagements (examples)
  - TSCA Occupational Exposure Workshops (2023/2024)

### FEEDBACK WILL HELP EPA DECIDE...



When and how EPA will use different approaches to estimate potential exposure to chemicals



How to assist the Agency in quickly identifying readily available data best suited for use in risk evaluations



How to define conditions when specific approaches can or should be applied to risk evaluation



Future steps in method development, and utilization in ongoing and future risk evaluations



## Thank you for your attention

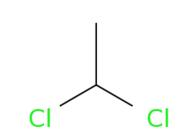
Office of Pollution Prevention and Toxics U.S. Environmental Protection Agency

## Overview of the 2024 Draft Risk Evaluation for 1,1-Dichloroethane and Draft Human Health Hazard Assessment for 1,2-Dichloroethane and Questions

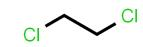
Janet Burris, MSPH; OCSPP/OPPT/ECRAD/RAB4

### BACKGROUND

- 1,1-Dichloroethane is a colorless, oily liquid with a chloroform-like odor, which is primarily used in organic chemical manufacturing
- Volatile and soluble in water
- Not imported and the reported total production volume (PV) for 2015 to 2020 is between 100 million and 1 billion pounds
- A high percentage used for processing as a reactive intermediate, and a small percentage is used for commercial use as a laboratory chemical
- EPA did not identify any consumer uses of 1,1-dichloroethane
- 1,1-Dichloroethane is regulated under:
  - Resource Conservation and Recovery Act
  - Clean Water Act
  - Clean Air Act (as Hazardous Air Pollutant)
  - Determination under Safe Drinking Water Act: **not** to regulate 1,1dichloroethane



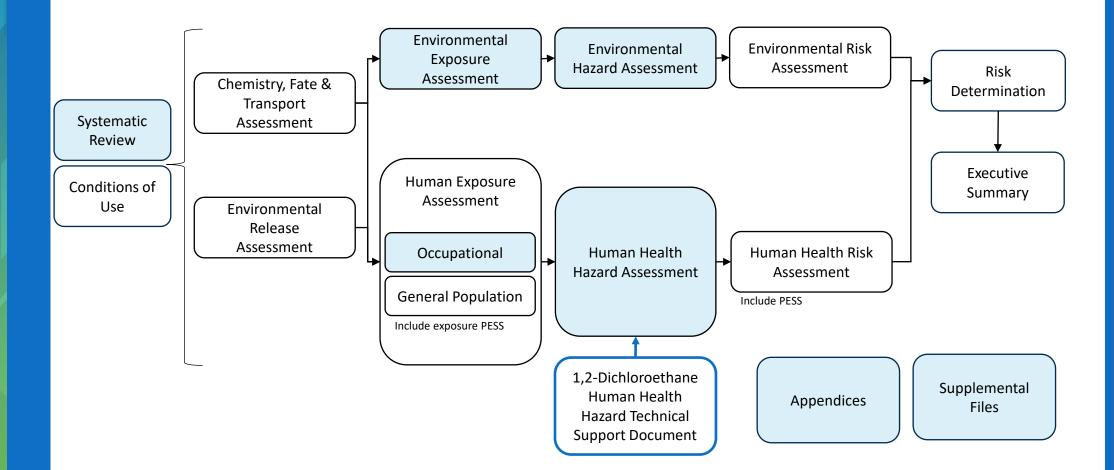
1,1-Dichloroethane Representative Structure CASRN: 75-34-3



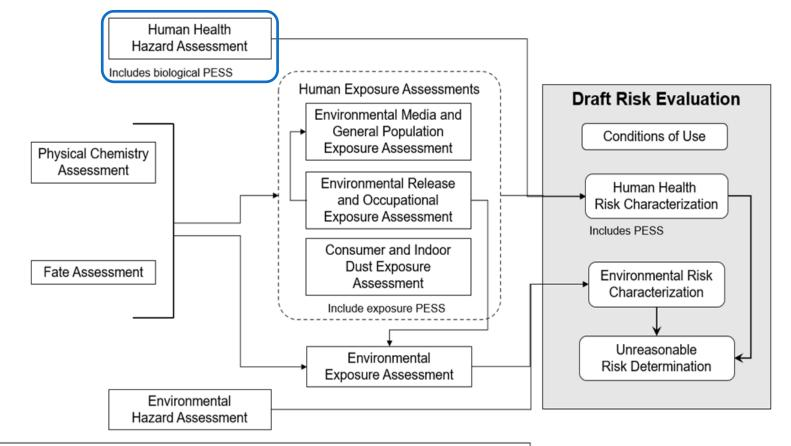
1,2-Dichloroethane Representative Structure CASRN: 107-06-2



### 1,1-DICHLOROETHANE DOCUMENT MAP



### 1,2-DICHLOROETHANE DOCUMENT MAP



Chemical-specific systematic review protocol and data extraction files



Technical Support Document (TSD) included as part of current SACC Review

### 1,1-DICHLOROETHANE RISK EVALUATION

- EPA seeks early feedback on approaches used through this SACC review of the 1,2-Dichloroethane Human Health Hazard Assessment
- EPA seeks input on both documents based on the charge questions



## Thank you for your attention

Office of Pollution Prevention and Toxics U.S. Environmental Protection Agency

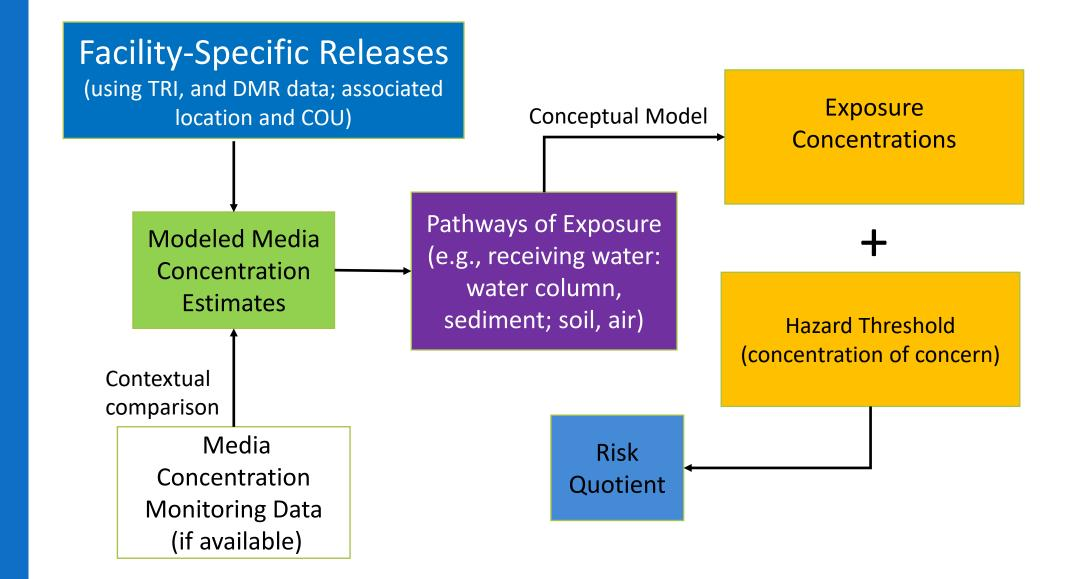


# 1,1-DICHLOROETHANE ENVIRONMENTAL EXPOSURE

Nerija Orentas, Ph.D.; OCSPP/OPPT/ECRAD/RAB4

Charge Question Location in 1,1-Dichloroethane Draft Risk Evaluation			
1	Section 3.3.3.2.1		
September 17, 2024	Office of Pollution Prevention and Toxics U.S. Environmental Protection Agency	21	

### ENVIRONMENTAL EXPOSURE



## ENVIRONMENTAL EXPOSURE

#### Charge Q 1

- Facility releases are reported via Discharge Monitoring Reports (DMR) per National Pollutant Discharge Elimination System (NPDES) requirements
- Receiving water was identified through permit information and flow parameters from National Hydrography Dataset Plus (NHDPlus)
- Highest release across five years (2015-2020) was used to model receiving water column and sediment concentrations and corresponding low flow – conservative estimate
- One exception for Louisiana Westlake facility: instead of highest release in 2020, second highest in 2016 was used

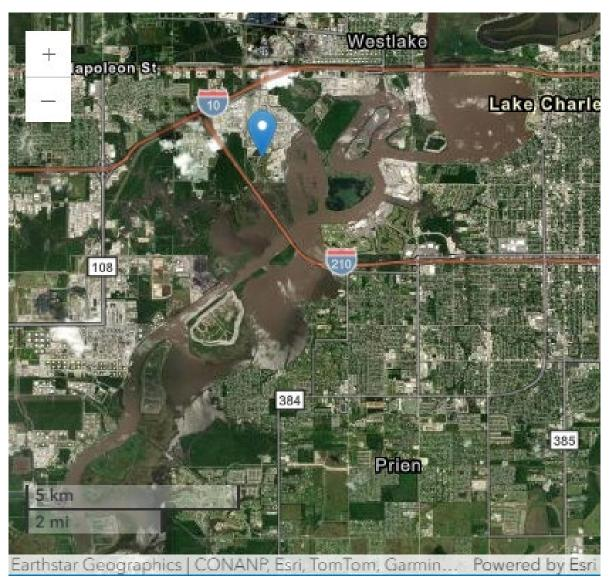
### ENVIRONMENTAL EXPOSURE

	Ì		Event #1:	Event #2	Event #3	Event #4		
			12/3-4/2016	8/13-14/2016	4/30/2016	5/1/2016		
301 Organ	ics	Flow:	1042 GPM	1115 GPM	42 GPM	2916 GPM	301 Totals (lbs/yr)	
1,1-DCA	75-34-3		0.55	0	0.02	4.69	5.26	
				<b>Power Failure</b>	200 yr Rain			
			Event #1:	Event #2	Event #3	Event #4		
			3/29/2017	4/28/2017	5/3/2017	6/21/2017		
301 Organ	ics	Flow:	7 GPM	76 GPM	2764 GPM	208 GPM	301 Totals (lbs/yr)	
l,1-DCA	75-34-3		0.1	0.2	2	0	2.3	
						Event #4		
				10/15/2018				
301 Organ	-	Flow:	1.6 GPM	59 GPM		2 GPM	301 Totals (lbs/yr)	
1,1-DCA	75-34-3		0.1	1	2	0	3.1	
			Event #1:	Event #2	Event #3	Event #4		
			4/4/2019	8/13-14/2016				
301 Organ		Flow:	333 GPM	729 GPM			301 Totals (lbs/yr)	
1,1-DCA	75-34-3		0.4	0	0	0	0.4	
				Post Hurri	cane Laura	Hurricane Delta		
			Event #1:	Event #2	Event #3	Event #4	Event #5	
			4/29/2020	9/21-25/2020	9/28/2020	10/9/2020	10/20/2020	
301 Organ	nics	Flow:	7 GPM	1651 GPM	44 GPM	2640 GPM	17 GPM	301 Totals (lbs/yr)
1,1-DCA	75-34-3		0	987	16.4	35	0	1038.4
			Winter Storm Uri					
			Event #1:	Event #2	Event #3	Event #4		
			2/16-17/2021	5/19/2021				
301 Organ	ics	Flow:			42 GPM	2916 GPM	301 Totals (lbs/yr)	
1,1-DCA	1		171	4	0	0	175	

Charge Q 1

Office of Pollution Prevention and Toxics U.S. Environmental Protection Agency

## ENVIRONMENTAL EXPOSURE



Charge Q 1

Office of Pollution Prevention and Toxics U.S. Environmental Protection Agency

25



## Thank you for your attention

Office of Pollution Prevention and Toxics U.S. Environmental Protection Agency



## 1,1-DICHLOROETHANE ENVIRONMENTAL HAZARD READ-ACROSS APPROACH

Jennifer Brennan, Ph.D.; OCSPP/OPPT/ECRAD/RAB6

Charge Question Location in 1,1-Dichloroethane Draft Risk Evaluation				
2a, 2b	Appendix J.1			
September 17, 2024	Office of Pollution Prevention and Toxics U.S. Environmental Protection Agency	27		

## 1,1-DICHLOROETHANE ENVIRONMENTAL HAZARD READ-ACROSS APPROACH

- Few empirical data were reasonably available on aquatic species for 1,1dichloroethane
  - Initial aquatic dataset consisted of a 1-hour respiratory study in fish
  - Japanese National Institute of Technology and Evaluation (NITE) studies identified during development of draft risk evaluation provided additional 1,1dichloroethane aquatic hazard data but were not comprehensive across aquatic taxa and exposure durations
- EPA used 1,2-dichloropropane and 1,1,2-trichloroethane data to supplement the aquatic and benthic hazard characterization for 1,1-dichloroethane

### USE OF ANALOGS TO SUPPLEMENTAL 1,1-DICHLOROETHANE ENVIRONMENTAL HAZARD

 1,2-Dichloropropane was selected as an analog for read-across of aquatic environmental hazard data (fish, mysid, algae) to supplement the 1,1dichloroethane aquatic environmental hazard

- 1,1-dichloroethane and analog 1,2-dichloropropane acute aquatic vertebrate and invertebrate hazard data were combined to generate Web-ICE predictions for additional aquatic taxa representation (*e.g.*, benthic invertebrates and amphibians)
- No chronic benthic hazard data were reasonably available for 1,1dichloroethane or its primary analog, 1,2-dichloropropane, therefore, 1,1,2trichloroethane was selected as an analog for read-across of chronic benthic environmental hazard to 1,1-dichloroethane

Charge Q 2a-b

### USE OF ANALOGS FOR ENVIRONMENTAL HAZARD THRESHOLDS IN 1,1-DICHLOROETHANE DRAFT RE

Charge Q 2a-b

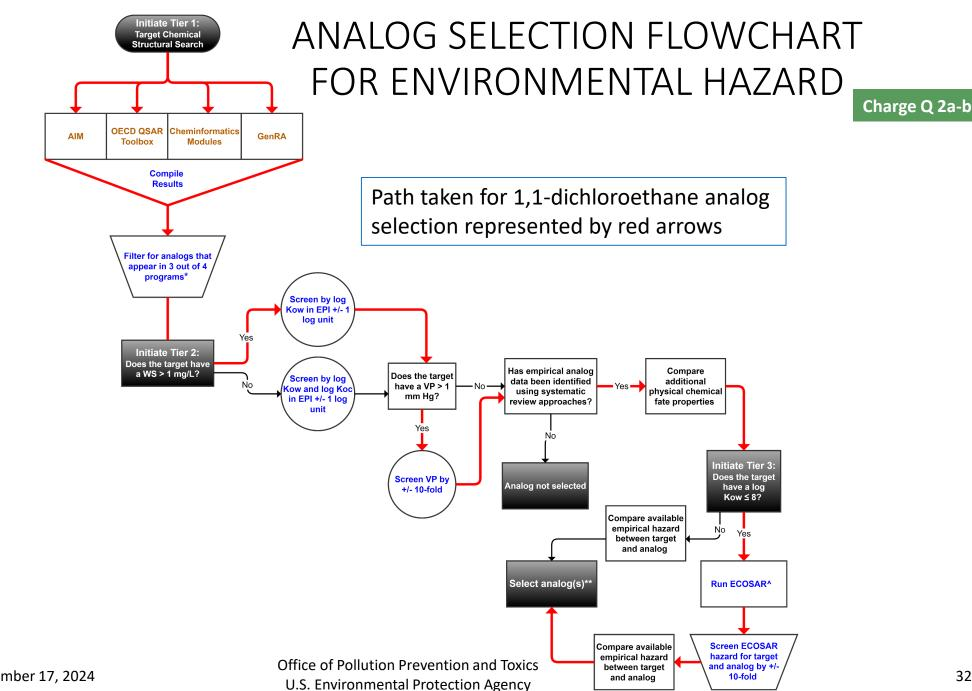
Environmental Toxicity	Analog	COC (ppb) or Hazard Threshold	Assessment Medium	
Acute aquatic exposure:	1,1-dichloroethane and	7,898	Water column	
Lower 95% CI of HC05 from SSD	1,2-dichloropropane	7,000		
Acute benthic exposure: Lower 95% CI of HC05 from	1,1-dichloroethane and	7,898	Bopthic poro wator	
SSD	1,2-dichloropropane	7,090	Benthic pore water	
Chronic aquatic exposure: based on aquatic invertebrate ChV	1,1-dichloroethane	93	Water column	
Chronic benthic exposure: based on benthic invertebrate EC10	1,1,2-trichloroethane	6,800	Benthic pore water	
Chronic benthic exposure: based on benthic invertebrate ChV	1,1,2-trichloroethane	2,900	Sediment	
Aquatic plant exposure: based on algae ChV	1,2-dichloropropane	1,000	Water column	
Mammal: TRV	1 1 dichloroothana	1,189 mg/kg-	Dietary (Trophic	
	1,1-dichloroethane	bw/day	Transfer)	
Avian	NA	No data	No data	
Soil invertebrate	NA	No data	No data	
Terrestrial plant ( <i>Populus x canadensis</i> ): based on EC50	1,1-dichloroethane	802 mg/L	Soil porewater	

### Table 4-6 from the 1,1-Dichloroethane Draft Risk Evaluation

### OVERVIEW OF ENVIRONMENTAL HAZARD ANALOG SELECTION

#### Charge Q 2a-b

- Analog selection for environmental hazard read-across based on:
  - 1. Structural similarity
    - Screening thresholds applied
  - 2. Physical, chemical, environmental fate and transport similarity
    - Screened by
      - Log Kow (within +/- 1 log unit)
      - Vapor Pressure (within 10-fold)
      - Data availability in Systematic Review
  - 3. Ecotoxicological similarity
    - Predicted toxicity comparisons (ECOSAR)
    - Available empirical hazard comparisons



September 17, 2024

# STRUCTURAL SIMILARITY OF 1,1-DICHLOROETHANE AND OTHER HIGH-PRIORITY SOLVENTS

Charge Q 2a-b

Chlorinated Solvent	AIM	OECD QSAR Toolbox	GenRA	Cheminformatics
1,1-Dichloroethane (target)	Exact Match	1.00	1.00	1.00
1,2-Dichloropropane	2nd pass	0.75	0.45	0.42
1,1,2-Trichloroethane	2nd pass	0.79	_	0.78
1,2-Dichloroethane	2nd pass	0.79	_	0.63

Table Apx J-1 from the 1,1-Dichloroethane Draft Risk Evaluation

# PHYSICAL-CHEMICAL SIMILARITY OF 1,1-DICHLOROETHANE AND OTHER HIGH-PRIORITY SOLVENTS

Charge Q 2a-b

Property	1,1- Dichloroethane (Target)	1,2- Dichloropropane	1,1,2- Trichloroethane	1,2- Dichloroethane
Water solubility	5,040 mg/L	2,800 mg/L	4,590 mg/L	8,600 mg/L
Log K <sub>ow</sub>	1.79	1.99	1.89	1.48
Log K <sub>oc</sub>	1.48	1.67	1.9–2.05, 2.2–2.32	1.28–1.62
BCF	7	0.5–6.9	0.7–6.7	2
BAF	6.8	7.1	6.9	3.8
Hydrolysis t½	61.3 years	15.8 years	85 days	65 years, 72 years
Henry's Law constant (atm-m <sup>3</sup> /mol)	5.62E-03	2.82E-03	8.24E-04	1.18E-03
Vapor pressure (mm Hg)	227	40	23	79
Molecular weight	98.95 g/mol	112.99 g/mol	133.41 g/mol	98.96 g/mol
Physical state of the chemical	Colorless liquid	Colorless liquid	Colorless liquid	Colorless liquid

Table Apx J-2 from the 1,1-Dichloroethane Draft Risk Evaluation

## SEPA ECOTOXICOLOGICAL SIMILARITY OF 1,1-DICHLOROETHANE AND OTHER HIGH-PRIORITY SOLVENTS

#### Charge Q 2a-b

- ECOSAR hazard predictions for acute and chronic exposures to aquatic taxa used as first comparison of ecotoxicological similarity between 1,1dichloroethane and candidate analogs (1,2-dichloropropane, 1,1,2trichloroethane, and 1,2-dichloroethane)
- Aquatic hazard predictions for 1,2-dichloropropane and 1,1,2-trichloroethane agreed very well with 1,1-dichloroethane aquatic hazard predictions
  - 1,2-dichloroethane aquatic hazard predictions less protective, therefore 1,2dichloroethane did not move forward for further comparison

### Average ratio of analog to target predicted hazard; mean ± S.E. (range)

1,2-dichloropropane	1,1,2-trichloroethane	1,2-dichloroethane
<b>0.77</b> ± 0.02 (0.62-1.09)	<b>1.10</b> ± 0.02 (1.00-1.32)	<b>1.88</b> ± 0.11 (1.08-2.57)

MEASURED AQUATIC HAZARD DATA INDICATE 1,1-DICHLOROETHANE IS MOST TOXICOLOGICALLY SIMILAR TO ANALOG 1,2-DICHLOROPROPANE FOLLOWED BY ANALOG 1,1,2-TRICHLOROETHANE

Charge	Q 2a-b

Species	Endnoint	1,1- Dichloroethane (Target)	1,2-Dichloropropane (Analog)		1,1,2-Trichloroethane (Analog)	
	Endpoint	Empirical Toxicity (mg/L)	Empirical Toxicity (mg/L)	Ratio to 1,1- Dichloroethane	Empirical Toxicity (mg/L)	Ratio to 1,1- Dichloroethane
Poecila reticulata <sup>a</sup>	96-h LC50	202	116	0.57	94.4	0.47
Daphnia magna	48-h EC50	34	29.5	0.87	81.6	2.40
Pseudokirchneriella subcapitata <sup>a</sup>	48-h EC50	49.92	34.42	0.69	105.42	2.11
Daphnia magna	21-d ChV	0.93	1.52	1.63	3.2	3.44

<sup>a</sup> These studies were rated uninformative for not stating the doses and/or number of doses utilized in the doseresponse (Tsai and Chen, 2007; Könemann, 1981) and not stating inclusion of a control group (Könemann, 1981); however, EPA finds other aspects of both studies otherwise useful for comparing the relative toxicity of 1,1dichloroethane and 1,2-dichloropropane or 1,1,2-trichloroethane.

### Adapted from Table Apx J-4 from 1,1-Dichloroethane Draft Risk Evaluation

Office of Pollution Prevention and Toxics U.S. Environmental Protection Agency

## UNCERTAINTIES IN THE ENVIRONMENTAL HAZARD READ-ACROSS

Charge Q 2a-b

- Relatively small chemical structures of 1,1-dichloroethane and its analogs could result in lower structural similarity scores
  - Addressed by looking for concordance across multiple structure programs
- Lower vapor pressure of analog candidates 1,2-dichloropropane and 1,1,2trichloroethane relative to 1,1-dichloroethane (although still within 10-fold) which could result in volatility differences between target and analog.
  - Addressed using experimental design considerations in the analog's empirical hazard dataset (chemical measurement, flow-through, etc.)
- ECOSAR hazard predictions do not include prediction for benthic invertebrate
  - Ability to read-across to benthic hazard was inferred from similar physical chemical and fate properties of 1,1-dichloroethane and 1,1,2-trichloroethane relevant to sediment and similar hazard in aquatic invertebrate

## CONCLUSION AND KEY POINTS

Charge Q 2a-b

- 1,1-dichloroethane relatively data poor for aquatic and benthic hazard
- Analog selection was performed to supplement 1,1-dichloroethane's aquatic and benthic hazard dataset
- Similarity analyses for structure and physical/chemical behavior in water and sediment indicated three High-Priority Substances (1,2-dichloropropane, 1,1,2-trichloroethane, and 1,2-dichloroethane) as suitable analogs for 1,1dichloroethane
- Further comparison for ecotoxicological similarity indicated 1,2dichloropropane as the most suitable analog for read-across followed by 1,1,2-trichloroethane
- 1,2-dichloropropane was selected as analog for supplementing 1,1dichloroethane's aquatic hazard dataset
- 1,1,2-trichloroethane was selected as analog for supplementing 1,1dichloroethane's benthic hazard dataset



## Thank you for your attention



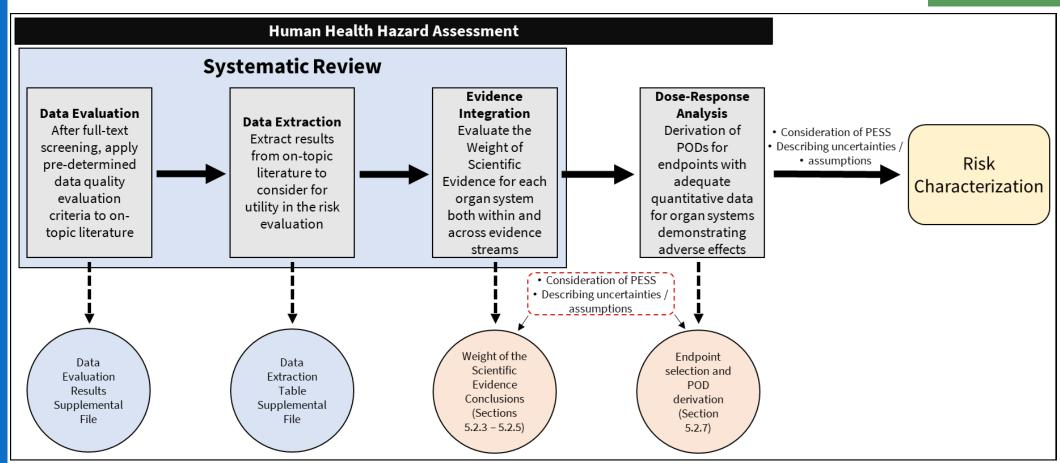
## 1,1-DICHLOROETHANE HUMAN HEALTH HAZARD INTRODUCTION

Janet Burris, MSPH; OCSPP/OPPT/ECRAD/RAB4

Charge Question Location in 1,1-Dichloroethane Draft Risk Evaluation				
3a, 3b, 3c, 9a, 9b, 12       Sections 5.2.1.3.1, 5.2.1.3.2, 5.2.1.3.3, and 5.2.1.3.5; Appendix J.2				
September 17, 2024	Office of Pollution Prevention and Toxics U.S. Environmental Protection Agency	40		

## OPPT SYSTEMATIC REVIEW PROCESS

Charge Q 12



### Figure 5-6 from 1,1-Dichloroethane Draft RE

## OPPT SYSTEMATIC REVIEW PROCESS

### Charge Q 12

- Full data evaluation of the studies within these existing assessments and other studies that passed initial title/abstract screening underwent the full text screening phase of systematic review and data evaluation
  - A summary of the studies not considered or considered suitable for PODs/doseresponse assessment for 1,1-dichloroethane and 1,2-dichloroethane can be found in Sections M.2.1 and M.2.2 in the 1,1-Dichloroethane Draft RE, respectively
  - The 1,1-Dichloroethane Draft Data Quality Evaluation Information for Human Health Hazard Animal Toxicology supplemental file provides the data evaluation results of these studies

Charge Q 3c, 12

- 1,1-Dichloroethane Hazard Identification and Evidence Integration (based on systematic review, SR)
  - No adequate data for non-cancer oral and inhalation, and no available data for dermal, for all exposure durations (acute, short-term and chronic)
  - No adequate data for cancer by the oral route, and no available data for cancer by the inhalation and dermal routes
- Data gaps filled by read-across from the identified human health hazard analog 1,2-dichloroethane
  - Based on an analyses of similarities of structure, physical-chemical properties, metabolism and toxicological endpoints (non-cancer and cancer)
  - Necessitated completion of the SR process, hazard identification, data quality evaluation, data extraction and evidence integration for both 1,1- and 1,2dichloroethane

## OPPT SYSTEMATIC REVIEW PROCESS

- Historically, offices across EPA and other agencies (*e.g.*, ATSDR), have developed their own assessments for 1,1- and 1,2-dichloroethane
  - Comparison of identified assessments is outlined in *Table 5-53 of the 1,1-Dichloroethane Draft Risk Evaluation* for non-cancer based on exposure duration and route
  - EPA reviewed the 1,1-and 1,2-dichloroethane toxicological profiles by ATSDR (ATSDR, 2015; 2022 Draft, respectively)
  - EPA reviewed the 1,1 and 1,2-dichloroethane U.S. EPA's Provisional Peer-Reviewed Toxicity Values Assessments (U.S. EPA, 2010; 2006b).
  - 1,1- and 1,2-dichloroethane were not assessed for non-cancer exposure durations/routes by U.S. EPA's Integrated Risk Information System (IRIS) program (U.S. EPA, 1990; 1987b, respectively)



## 1,1-DICHLOROETHANE HUMAN HEALTH HAZARD READ-ACROSS APPROACH William Irwin, Ph.D., DABT, ERT, FATS; OCSPP/OPPT/ECRAD/RAB4

Charge Question Location in 1,1-Dichloroethane Draft Risk Evaluation					
3a, 3b, 3c, 9a, 9b	Sections 5.2.1.3.1, 5.2.1.3.2, 5.2.1.3.3, and 5.2.1.3.5; Appendix J.2				
September 17, 2024	Office of Pollution Prevention and Toxics U.S. Environmental Protection Agency	45			

## 1,1-DICHLOROETHANE HUMAN HEALTH HAZARD READ-ACROSS APPROACH

- Adequate human health hazard data were not available to assess non-cancer and cancer risks for 1,1-dichloroethane, EPA chose to use a "read-across" approach using data available for a closely related chemical or analog to evaluate the human health non-cancer/cancer hazard of 1,1-dichloroethane
- The analyses resulted in the identification of 1,2-dichloroethane (an isomer of 1,1-dichloroethane) as the most appropriate analog with acceptable and <u>available</u> data to fill data gaps
- General principles for read-across as outlined in Lizarraga et al. (2019):
  - 1. Structural Similarity
  - 2. Physical and Chemical Similarities
  - 3. Metabolic Similarities
  - 4. Toxicological Similarity



Charge Q 3a-b & 9a-b

### **1. Structural Similarity**

		Chlorinated Solvent	AIM	OECD QSAR Toolbox	GenRA	HCD
	Targe	1,1-Dichloroethane	Exact match	1.00	1.00	1.00
	Γ	1,2-Dichloroethane	2nd pass	0.79	—	0.63
		1,1,2-Trichloroethane	2nd pass	0.79	0.27	0.78
		1,2-Dichloropropane	2nd pass	0.75	0.45	0.42
Candidate		Trichloroethylene	_	0.73	—	0.33
Analogs		Dichloromethane	2nd pass	0.46	_	0.57
		trans-1,2-dichloroethylene		0.63	_	0.30
		Perchloroethylene	_	0.47	_	0.33
		Carbon tetrachloride	2nd pass	0.29	_	0.44

Table 5-35 in the 1,1-Dichloroethane Draft RE



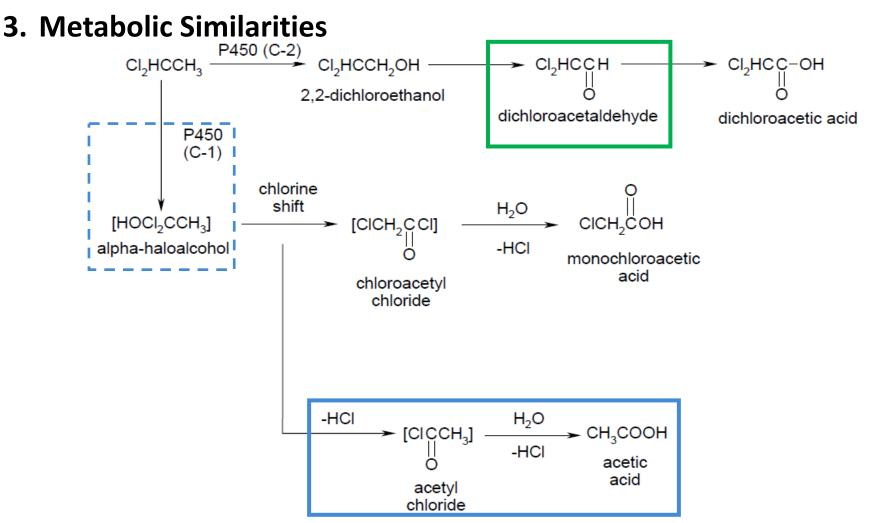
Charge Q 3a-b & 9a-b

### 2. Physical and Chemical Similarities of Candidate Chemicals

Chlorinated Solvent	Water Solubility (mg/L)	Log K <sub>ow</sub>	Molecular Weight	Physical State	Henry's Law Constant (atm-m <sup>3</sup> /mol)	Vapor Pressure (mm Hg)
1,1-Dichloroethane	5,040	1.79	98.95	Liquid	0.00562	227
1,2-Dichloroethane	8,600	1.48	98.96	Liquid	0.00118	79
1,1,2-Trichloroethane	4,590	1.89	133.41	Liquid	0.00082	23
1,2-Dichloropropane	2,800	1.99	112.99	Liquid	0.00282	40

### Table 5-36 in the 1,1-Dichloroethane RE



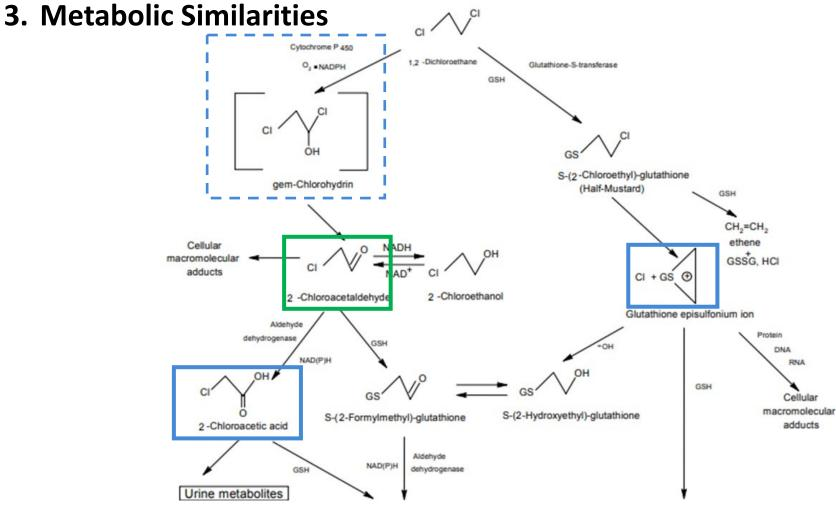


Adapted from Figure Apx J-1. Proposed Metabolic Scheme for 1,1-Dichloroethane (McCall et al., 1983) in the 1,1-Dichloroethane Draft RE

Office of Pollution Prevention and Toxics U.S. Environmental Protection Agency Charge Q 3a-b & 9a-b



Charge Q 3a-b & 9a-b



Adapted from Figure Apx J-2. Proposed Metabolic Scheme for 1,2-Dichloroethane (IPCS, 1995) in the 1,1-Dichloroethane Draft RE

September 17, 2024

## 1,1-DICHLOROETHANE HUMAN HEALTH HAZARD READ-ACROSS APPROACH

#### Charge Q 3a/b & 9a/b

### 3. Metabolic Similarities

 As depicted in Figures Apx J-1 and Apx J-2 of the 1,1-dichloroethane draft RE, in terms of metabolic similarities between 1,1-dichloroethane and 1,2-dichloroethane, both chemicals are directly reactive and both form *chloroaldehydes*, which can form persistent DNA crosslinks (OECD, 2015) and produce HCl and decrease glutathione levels

## 1,1-DICHLOROETHANE HUMAN HEALTH HAZARD READ-ACROSS APPROACH

Charge Q 3a-b, 9a-b

### 4. Toxicological Similarities – Non-Cancer/Cancer

Hazard-Property	1,1-Dichloroethane	1,2-Dichloroethane
Chemical Reactivity	+	+
Dichloroethane Isomers	+	+
Irritation	+	+
Narcosis	+	+
Cardiotoxicity	+	+
Genotoxicity without Metabolic Activation	+	+
Immunotoxicity	+	+
Nephrotoxicity	+	+
Hepatoxicity	+	+
Nutritional/Metabolic Toxicity	+	+
Endometrial Polyps	+	+
Hepatocellular Carcinoma	+	+
Hemangiosarcomas	+	+
Mammary Gland Tumors	+	+

### Adapted from Table Apx J-15 in the 1,1-Dichloroethane Risk Evaluation

## 1,1-DICHLOROETHANE HUMAN HEALTH HAZARD READ-ACROSS APPROACH

Charge Q 3a-b, 9a-b, 12

### 4. Toxicological Similarity - Cancer

Studies	1,1-Dichloroethane	1,2-Dichloroethane
NTP Oral Rat Studies ("uninformative" SR rating)		Mammary gland adenocarcinomas, hemangiosarcoma (NTP, 1978b)
NTP Oral Mouse Studies ("high" SR rating)		Endometrial stromal polyps (precursor), NTP (1978b) Hepatocarcinomas; basis for IRIS calculated cancer slope factor (NTP, 1978b)
Inhalation Studies	Chronic study, but not a cancer study, (Hofmann et al., 1971b,	Mammary gland adenomas; fibroadenomas, adenocarcinomas; subcutaneous fibromas; bronchioalveolar adenoma & carcinoma; endometrial stromal polyps; hepatocellular adenoma (Nagano et al., 2006, "high" SR rating)
Dermal Study	None	Bronchioalveolar adenomas and adenocarcinomas (mice, 1 dose) (Suguro et al., 2017, "high" SR rating)
Human Studies	Indeterminate	Indeterminate

### Adapted from Table Apx J-9 in the 1,1-Dichloroethane Draft RE

## 1,1-DICHLOROETHANE HUMAN HEALTH HAZARD READ-ACROSS APPROACH

Charge Q 3a-b, 9a-b

### Cancer Risk Evaluation Resources

- EPA OncoLogic<sup>™</sup> Model
  - An expert system that mimics the judgment of human experts by following sets of knowledge rules based on studies of how chemicals cause cancer in animals and humans. EPA OncoLogic<sup>™</sup> was developed by cancer experts Dr. Yintak Woo and Dr. David Lai (https://www.epa.gov/tsca-screening-tools/oncologictm-expert-system-evaluate-carcinogenicpotential-chemicals).
- OECD Fundamental and Guiding Principles for (Q)SAR Analysis of Chemical Carcinogens with Mechanistic Considerations (2015)
  - Bifunctional Persistent DNA Crosslinkers Tend Have Higher Potential for Carcinogenicity
    - Monofunctional vs. bifunctional vs. polyfunctional and intergroup distance: Substances that contain more than one electrophilic group tend to have a higher potential for carcinogenicity than those with only one electrophilic functional group because of the possibility for crosslinking. The groups can be identical or different (e.g., chloroacetaldehyde). The ideal distance between groups appears to be in the range of 1 to 6 carbon atoms to allow the formation of DNA cyclic adducts which tend to be more persistent.



## 1,1-DICHLOROETHANE HUMAN HEALTH HAZARD READ-ACROSS APPROACH

Charge Q 3a-b, 9a-b

### 4. Toxicological Similarity Cancer

Parameter	1,1-Dichloroethane	1,2-Dichloroethane		
Classification for carcinogenicity	OncoLogic Low-Medium Concern	OncoLogic Medium Concern		
Chemistry	Geminal alkyl dihalide	Vicinal alkyl dihalide		
Chemical reactivity	Geminal alkyl dihalide < vicinal alkyl dihalide			

Adapted from Table Apx J-11 in the 1,1-Dichloroethane Draft RE

1,1-Dichloroethane	1,2-Dichloroethane
+	+
+	+
+	+
+	+
	+ + + + + + +

<sup>a</sup>Ames Assay positive with and without metabolic activation; alkyl halides are directly reactive

Adapted from Table Apx J-12 in the 1,1,-Dichloroethane Draft RE

## 1,1-DICHLOROETHANE HUMAN HEALTH HAZARD READ-ACROSS APPROACH

### **KEY POINTS & CONCLUSIONS**

#### Charge Q 3a-b, 9a-b

- 1,2-Dichloroethane was identified as the best available candidate chemical to fill the identified data gaps for 1,1-dichloroethane. This conclusion is based on the following:
  - Both 1,1- and 1,2-dichloroethane are structurally similar as reactive di-chlorinated ethanes
  - Good Structural Similarity Indices: 0.63 to 0.79
  - Both are isomers of each other with identical molecular weights and formulas
  - Both have similar physical-chemical properties
  - Both are volatile liquids
  - Both have similar ADME patterns and metabolic pathways to produce reactive species
  - Both are reactive alkyl halides
  - Both possess, overall, similar non-cancer and cancer hazards (available mutagenicity, common tumor types, many common hazard endpoints)
  - EPA has the highest confidence using 1,2-dichloroethane as an analog



## Thank you for your attention



## 1,1- AND 1,2-DICHLOROETHANE DRAFT NON-CANCER ORAL HUMAN HEALTH HAZARD ASSESSMENT

Ali Shohatee, Ph.D.; OCSPP/OPPT/ECRAD/RAB4

Charge Questions	Location in 1,1-Dichloroethane Draft Risk Evaluation
4a, 4b, 4c, 5a, 5b, 5c, 5d, 11, 12	Sections 5.2.3, 5.2.6 and 5.2.7; Appendix M.2 and M.6; Appendix F (1,2-Dichloroethane TSD) 12. 1,1-Dichloroethane - Draft Data Quality Evaluation Information for Human Health Hazard Animal Toxicology 30. 1,1-Dichloroethane - Draft Benchmark Dose Modeling

# 1,1-DICHLOROETHANE NON-CANCER HUMAN HEALTH HAZARD INTRODUCTION

Charge Q 5c

### Existing Assessments: EPA'S PPRTV (2006) for 1,1-Dichloroethane

### **Subchronic Oral Duration**

- The subchronic oral exposure study by Muralidhara et al. (2001) identified the kidney as a sensitive target for 1,1-dichloroethane in male rats
  - NOAEL and LOAEL values of 1000 and 2000 mg/kg-day, respectively, estimated based on increased urinary enzyme markers for renal damage and CNS depression
  - NOAEL of 1000 mg/kg-day, administered for 5 days/week, was adjusted to 714.3 mg/kg-day for continuous exposure

**Subchronic p–RfD** = NOAEL ÷ UF = 714.3 ÷ 300 = **2.4 mg/kg–day** 

Target Organ/ System	Species/ Gender	Duration/Route	Study POD/Type	Effect	Uncertainty Factors	Reference
Renal/Nervous	Sprague-Dawley Rats <u>male only</u>	5 days/week for 13- weeks via gavage in corn oil	NOAEL <sub>adj</sub> = 714.3 mg/kg-day	Increased urinary enzyme markers for renal damage and CNS depression	UF <sub>A</sub> = 10 UF <sub>H</sub> = 10 UF <sub>D</sub> = 3 <b>Total UF= 300</b>	Muralidhara et al. (2001)

Summary Table for the U.S. EPA's Provisional Peer-Reviewed Toxicity Value (PPRTV) for 1,1-Dichloroethane (2006)

UF<sub>H</sub>: A factor of 10 is applied for extrapolation to a potentially susceptible human subpopulation, data evaluating susceptible human responses are insufficient

UF<sub>A</sub>: A factor of 10 is applied for animal-to-human extrapolation because data for evaluating relative interspecies sensitivity are insufficient

UF<sub>D</sub>: Despite the relatively complete database, a factor of 3 (i.e., 10<sup>0.5</sup>) is applied for database inadequacies

# 1,1-DICHLOROETHANE NON-CANCER HUMAN HEALTH HAZARD INTRODUCTION

Charge Q 5c

### Existing Assessments: EPA'S PPRTV (2006) for 1,1-Dichloroethane

### **Chronic Oral Duration**

- The subchronic oral exposure study by Muralidhara et al. (2001) identified for the subchronic oral was used for the chronic oral duration as well
  - NOAEL of 1000 mg/kg-day, administered for 5 days/week, was adjusted to 714.3 mg/kg-day for continuous exposure

**Chronic p–RfD** = NOAEL ÷ UF = 714.3 ÷ 3000 = **0.2 mg/kg–day** 

Target Organ/ System	Species/ Gender	Duration/Route	Study POD/Type	Effect	Uncertainty Factors	Reference			
Renal/Nervous	Sprague-Dawley Rats <u>male only</u>	5 days/week for 13- weeks via gavage in corn oil	NOAEL <sub>adj</sub> = 714.3 mg/kg-day	Increased urinary enzyme markers for renal damage and CNS depression	$UF_{A} = 10$ $UF_{H} = 10$ $UF_{S} = 10$ $UF_{D} = 3$ <i>Total UF= 3000</i>	Muralidhara et al. (2001)			

Summary Table for the U.S. EPA's Provisional Peer-Reviewed Toxicity Value (PPRTV) for 1,1-Dichloroethane (2006)

UF<sub>H</sub>: A factor of 10 is applied for extrapolation to a potentially susceptible human subpopulation, data evaluating susceptible human responses are insufficient

UF<sub>A</sub>: A factor of 10 is applied for animal-to-human extrapolation because data for evaluating relative interspecies sensitivity are insufficient

UF<sub>s</sub>: A factor of 10 is applied for using data from a subchronic study to assess potential effects from chronic exposure

UF<sub>D</sub>: Despite the relatively complete database, a factor of 3 (i.e., 10<sup>0.5</sup>) is applied for database inadequacies

# 1,1-DICHLOROETHANE NON-CANCER HUMAN HEALTH HAZARD INTRODUCTION

Existing Assessments: ATSDR (2015) Toxicological Profile for 1,1-Dichloroethane

• Oral MRLs were not derived for 1,1-dichloroethane as database was considered not adequate

## 1,1-DICHLOROETHANE NON-CANCER HUMAN HEALTH HAZARD INTRODUCTION



- Based on systematic review of 1,1-dichloroethane:
  - No adequate data for non-cancer oral hazard were identified for dose-response
    - Muralidhara et al. (2001) used to derive EPA's PPRTV (2006) subchronic and chronic p-RfD was not selected for dose-response (rated "high" by OPPT systematic review)
      - NOAEL near the limit dose of 1,000 mg/kg-day, only male rats tested
      - Histopathological effects on the kidney showed nephropathy with high incidences in the control group (7/10 animals)
      - Mortality in the highest two groups of 2,000 and 4,000 mg/kg-bw/day resulted in ceasing continuation of exposure at the highest dose
      - The methodology for CNS depression was not defined and results were only described qualitatively
  - No available data for dermal hazard for all exposure durations (acute, short-term and chronic) were identified for dose-response
  - Section 5.2.3.1 in the 1,1,-Dichloroethane Draft RE outlines the hazard identification and evidence integration associated with 1,1-dichloroethane (and 1,2-dichloroethane) exposure by health outcome
- Data gaps filled by read-across from the identified human health hazard of chemical analog 1,2-dichloroethane

# SEPA 1,1-DICHLOROETHANE NON-CANCER ACUTE ORAL DURATION POINT OF DEPARTURE (POD)

Charge Q 4a-b, 12

- Non-cancer POD based on the benchmark response of 10% (BMDL<sub>10</sub>) of 153 mg/kg-day to 1,2-dichloroethane based on increased kidney weight in male mice
- Allometric body weight scaling to the ¾ power used to derive the human equivalent dose (HED) of 19.9 mg/kg-day from the BMDL<sub>10</sub>
- Total uncertainty factor (UF) of 30 proposed as the benchmark margin of exposure (MOE)
  - Intraspecies UF (UF<sub>H</sub>) of 10X and an interspecies UF (UF<sub>A</sub>) of 3X (reduced from 10X), consistent with U.S. EPA Guidance (U.S. EPA, 2011)
- No suitable dermal study relevant for dose-response
  - Route-to-route extrapolation from the oral POD for the dermal POD

Target Organ/ System	Species/ Gender	Duration	Study POD/Type	Effect	Worker HED (mg/kg-bw/day)	Continuous HED (mg/kg-bw/day)	Uncertainty Factors	Reference	Data Quality
Renal	Mice (male)	1,2-dichloroethane (read-across) 1-day oral gavage	153 mg/kg	Increased kidney weight	19.9	19.9	$UF_{A} = 3$ $UF_{H} = 10$ $UF_{L} = 1$ $UF_{S} = 1$ $UF_{D} = 1$ <i>Total UF= 30</i>	Storer et al. (1984)	High

#### Adapted from Table 5-49 in the 1,1-Dichloroethane Draft RE

# WEIGHT OF SCIENTIFIC EVIDENCE IN SUPPORT OF THE NON-CANCER ACUTE ORAL POD

Charge Q 4c, 12

- Adequate data not available to identify PODs following acute oral exposures to 1,1dichloroethane; read-across from 1,2-dichloroethane was required to fill in this data gap
- Increased kidney weights in Storer et al. (1984) was selected as the critical endpoint from among several acute toxicity studies
- Increased L-iditol dehydrogenase and blood urea nitrogen (BUN) were considered as cocritical endpoints in the same Storer et al. (1984) study
- Damaged renal tubules were seen in Morel et al. (1999), however, uncertainties due to dose groups being above the limit dose reduced EPA's confidence for its use in the risk assessment to derive PODs
- Acute oral toxicity studies and PODs (both 1,1-dichloroethane and 1,2-dichloroethane toxicity data) used in support of the critical and co-critical endpoints are presented in *Table 5-42 in the 1,1-Dichloroethane Draft RE*

### 1,1-DICHLOROETHANE NON-CANCER SUBCHRONIC ORAL DURATION POINT OF DEPARTURE (POD)

Charge Q 5a, 12

- Non-cancer POD based on the LOAEL of 4.89 mg/kg-day to 1,2-dichloroethane based on suppression of immune response (antibody presenting cells (AFC)/spleen) in male mice
- Allometric body weight scaling to the ¾ power used to derive the worker and general population (continuous) human equivalent dose (HED) of 0.890 and 0.636 mg/kg-day, respectively
- Total uncertainty factor (UF) of 100 proposed as the benchmark margin of exposure (MOE)
  - Intraspecies UF (UF<sub>H</sub>) of 10X, an interspecies UF (UF<sub>A</sub>) of 3X (reduced from 10X), and LOAEL-to-NOAEL UF (UF<sub>L</sub>) of 3X to account uncertainty inherent in extrapolating from the LOAEL to the NOAEL, consistent with U.S. EPA Guidance (U.S. EPA, 2011)
- No suitable dermal data available for dose response
  - Route-to-route extrapolation from the oral POD for the dermal POD

Adapted from Table 5-50 in the 1,1-Dichloroethane Draft RE

Target Organ/ System	Species/ Gender	Duration	Study POD/Type	Effect		Continuous HED (mg/kg-bw/day)		Reference	Data Quality
Immune System	Mice (male)	1,2-dichloroethane (read-across) 14-days oral gavage	LOAEL = 4.89 mg/kg-day	Suppression of immune response (AFCs/spleen)	0.890	0.636	$UF_A = 3$ $UF_H = 10$ $UF_L = 3$ $UF_S = 1$ $UF_D = 1$ <i>Total UF= 100</i>	Munson et al. (1982)	High
Office of Pollution Prevention and Toxics									

### 1,1-DICHLOROETHANE NON-CANCER CHRONIC ORAL DURATION POINT OF DEPARTURE (POD)

Charge Q 5d, 12

- The Munson et. al (1982) study identified for the subchronic oral non-cancer POD was used for the chronic oral duration as well
- Total uncertainty factor (UF) of 1000 proposed as the benchmark margin of exposure (MOE)
  - Intraspecies UF (UF<sub>H</sub>) of 10X, an interspecies UF (UF<sub>A</sub>) of 3X (reduced from 10X), LOAEL-to-NOAEL UF (UF<sub>L</sub>) of 3X to account uncertainty inherent in extrapolating from the LOAEL to the NOAEL, and subchronic-to-chronic duration UF (UF<sub>s</sub>) of 10X, consistent with U.S. EPA Guidance (U.S.EPA, 2011)
- No suitable dermal study relevant for dose-response
  - Route-to-route extrapolation from the oral POD for the dermal POD

#### Adapted from Table 5-51 in the 1,1-Dichloroethane Draft RE

Target Organ/ System	Species/ Gender	Duration	Study POD/Type	Effect		Continuous HED (mg/kg-bw/day)	•	Reference	Data Quality
Immune System	Mice (male)	1,2-dichloroethane (read-across) 14-days oral gavage	LOAEL = 4.89 mg/kg-day	Suppression of immune response (AFCs/spleen)	0.890	0.636	$UF_{A} = 3$ $UF_{H} = 10$ $UF_{L} = 3$ $UF_{S} = 10$ $UF_{D} = 1$ <i>Total UF= 1000</i>	Munson et al. (1982)	High

# WEIGHT OF SCIENTIFIC EVIDENCE IN SUPPORT OF THE NON-CANCER SUBCHRONIC/CHRONIC ORAL PODs

Charge Q 5c, 12

- The LOAEL of 4.89 mg/kg-day based on suppression of immune response in Munson et al., (1982) is supported by other findings:
  - Decrease leukocytes was considered as a co-critical endpoint in the same Munson et al. (1982) study
- The ATSDR (2022/2024) Draft/Final Toxicological Profile for 1,2-dichloroethane concluded that "the immune system was the most sensitive target for short-term exposure to 1,2-dichloroethane by both the inhalation and oral routes in mice."
  - 14-day Munson et al. (1982) gavage study was considered as an acute duration by ATSDR, thus not utilized for the subchronic or chronic PODs in the ATSDR assessment (acute <15 days in ATSDR assessments)
- Recommended sub-chronic/chronic oral studies and PODs (both 1,1-dichloroethane and 1,2dichloroethane toxicity data) followed by co-critical endpoints in support of the recommended POD are presented in *Tables 5-44 & 5-46 in the 1,1-Dichloroethane Draft RE*

## EXISTING ASSESSMENTS: EPA'S PPRTV (2010) FOR 1,2-DICHLOROETHANE

### Charge Q 5b, 12

### **Subchronic Duration**

- The 13-week study by NTP (1991) in male and female F344/N rats exposed to 1,2-dichloroethane in drinking water was used to derive the subchronic provisional reference dose (p-RfD) in the U.S. EPA's Provisional Peer-Reviewed Toxicity Value (PPRTV) for 1,2-Dichloroethane
  - A significant dose-related increase in kidney weight and the kidney-body-ratio of female F344/N rats was identified at 58 mg/kg/day

### Subchronic p-RfD = LOAEL ÷ UF = 58 ÷3000 = 0.02 mg/kg-day

Summary Table for the U.S. EPA's Provisional Peer-Reviewed Toxicity Value (PPRTV) for 1,2-Dichloroethane (2010)

Target Organ/ System	Species/ Gender	Duration/Route	Study POD/Type	Effect	Uncertainty Factors	Reference
Renal	F344/N Rats (female)	13-weeks via drinking water	LOAEL = 58 mg/kg-day	Increased absolute kidney weight in females	$UF_{A} = 10$ $UF_{H} = 10$ $UF_{L} = 10$ $UF_{D} = 3$ <i>Total UF= 3000</i>	NTP, 1991

UF<sub>H</sub>: A factor of 10 is applied for extrapolation to a potentially susceptible human subpopulation, data for evaluating susceptible human responses are insufficient

UF<sub>A</sub>: A factor of 10 is applied for animal-to-human extrapolation because data for evaluating relative interspecies sensitivity are insufficient

UF<sub>L</sub>: A factor of 10 is applied for using a LOAEL as the POD

 $UF_{D}$ : Despite the relatively complete database, a factor of 3 (i.e.,  $10^{0.5}$ ) is applied for database inadequacies

## EXISTING ASSESSMENTS: EPA'S PPRTV (2010) FOR 1,2-DICHLOROETHANE

### Charge Q 5b, 12

### **Chronic Duration**

 "In the absence of suitable chronic data, the POD from the subchronic p-RfD could be used to derive the chronic p-RfD; however, the composite UF would include the additional UF<sub>s</sub> of 10 for applying data from a subchronic study to assess potential effects from chronic exposure. This would result in the large composite UF of greater than 3,000, thereby relegating this derivation of the chronic p-RfD to an appendix screening value"

### Screening Chronic p-RfD = LOAEL $\div$ UF = 58 $\div$ 10,000<sup>a</sup> = 0.006 mg/kg-day

Summary Table for the U.S. EPA's Provisional Peer-Reviewed Toxicity Value (PPRTV) for 1,2-Dichloroethane (2010)

Target Organ/ System	Species/ Gender	Duration/Route	Study POD/Type	Effect	Uncertainty Factors	Reference
Renal	F344/N Rats (female)	13-weeks via drinking water	LOAEL = 58 mg/kg-day	Increased absolute kidney weight in females	$UF_{A} = 10$ $UF_{H} = 10$ $UF_{L} = 10$ $UF_{S} = 10$ $UF_{D} = 3$ <i>Total UF= 30,000</i>	NTP, 1991

<sup>a</sup> Maximum UF of 10,000 is used to derive the screening chronic p-RfD

UF<sub>H</sub>: A factor of 10 applied for extrapolation to a potentially susceptible human subpopulation, data for evaluating susceptible human responses are insufficient

UF<sub>A</sub>: A factor of 10 is applied for animal-to-human extrapolation because data for evaluating relative interspecies sensitivity are insufficient

UF<sub>L</sub>: A factor of 10 is applied for using a LOAEL as the POD

UF<sub>s</sub>: A factor of 10 is applied for using data from a subchronic study to assess potential effects from chronic exposure

 $UF_{D}$ : Despite the relatively complete database, a factor of 3 (i.e., 10<sup>0.5</sup>) is applied for database inadequacies

### EXISTING ASSESSMENTS: ATSDR (2022) TOXICOLOGICAL PROFILE FOR 1,2-DICHLOROETHANE

#### Charge Q 5b, 12

### **Intermediate Duration**

- The 13-week study by NTP (1991), where rats exposed to 1,2-dichloroethane in drinking water, was used to derive the intermediate-duration oral minimal risk level (MRL) for the ATSDR (2022) Draft Toxicological Profile for 1,2-Dichloroethane
  - Based on increased kidney weight in female F344/N rats

**Intermediate-duration oral MRL** = LOAEL ÷ UF = 58 ÷ 300 = **0.2 mg/kg-day** 

Target Organ/ System	Species/ Gender	Duration/Route	Study POD/Type	Effect	Uncertainty Factors	Reference	
Renal	F344/N Rats (female)	13-weeks via drinking water	LOAEL = 58 mg/kg-day	Increase in kidney weight	UF <sub>A</sub> = 10 UF <sub>H</sub> = 10 UF <sub>L</sub> = 3 <b>Total UF= 300</b>	NTP, 1991	
UF <sub>A</sub> : A factor of 10 is applied for animal-to-human extrapolation UF <sub>H</sub> : A factor of 10 is applied for human variability UF <sub>L</sub> : A factor of 3 is applied for using a LOAEL as the POD							

Summary Table for the ATSDR (2022) Draft Toxicological Profile for 1,2-Dichloroethane

September 17, 2024

### EXISTING ASSESSMENTS: ATSDR (2024) TOXICOLOGICAL PROFILE FOR 1,2-DICHLOROETHANE

Charge Q 5b, 12

### **Intermediate Duration**

- The 13-week study by NTP (1991), where rats exposed to 1,2-dichloroethane in drinking water, was used to derive the intermediate-duration oral minimal risk level (MRL) for the ATSDR (2024) Toxicological Profile for 1,2-Dichloroethane
  - Based on increased incidences of kidney lesions (tubule regeneration) in female F344/N rats

Intermediate-duration oral MRL =  $BMDL_{10} \div UF = 70.08 \div 100 = 0.7 \text{ mg/kg-day}$ 

Target Organ/ System	Species/ Gender	Duration/Route	Study POD/Type	Effect	Uncertainty Factors	Reference	
Renal	F344/N Rats (female)	13-weeks via drinking water	BMDL <sub>10</sub> = 70.08 mg/kg/day <sup>a</sup>	Increase in kidney lesions (tubule regeneration)	UF <sub>A</sub> = 10 UF <sub>H</sub> = 10 <b>Total UF= 100</b>	NTP, 1991	
<sup>a</sup> BMD modeling of incidences of tubular lesions (tubule regeneration) in female F344 rats from NTP (1991) UF <sub>A</sub> : A factor of 10 is applied for animal-to-human extrapolation UF <sub>H</sub> : A factor of 10 is applied for human variability							

Summary Table for the ATSDR (2024) Toxicological Profile for 1,2-Dichloroethane

### EXISTING ASSESSMENTS: ATSDR (2022/2024) TOXICOLOGICAL PROFILES FOR 1,2-DICHLOROETHANE

### **Chronic Duration**

• ATSDR (2022 Draft/2024 Final) Toxicological Profiles for 1,2-Dichloroethane indicated that "available data are insufficient for derivation of a chronic-duration oral MRL for 1,2-Dichloroethane."

# SOLICITING COMMENT ON RATIONALE FOR NOT SELECTING THE NTP (1991) DW STUDY FOR THE SUBCHRONIC/CHRONIC ORAL PODs

Charge Q 5c, 12

- OPPT SR rating of "uninformative" for dose-response
  - This NTP 1991 study was reviewed for POD derivation, *however*, the daily intake doses were estimated on a mg/kg body weight basis and not measured throughout the duration of exposure putting uncertainty in the doses; water consumption not corrected for spillage
  - Weight gain depression seen in male and female rats in the two higher dose groups throughout the study and likely caused by dehydration due to poor palatability of formulated drinking water
  - Study indicated water consumption was substantially decreased with increasing dose
  - Analysis of formulations remaining in the drinking water bottles after 24 hours in the animal cages showed that the concentrations of the formulations had decreased an average of 29% (range of 13% to 53%) of target concentrations.
- Due to the uncertainty regarding the delivered dose and the inherit volatility associated with 1,2-dichloroethane, it was not recommended using this drinking water study for this dose-response assessment

# SOLICITING COMMENT ON RATIONALE FOR NOT SELECTING THE NTP (1991) DW STUDY FOR THE SUBCHRONIC/CHRONIC ORAL PODS

#### Charge Q 5c, 12

- EPA's PPRTV for 1,2-dichloroethane (U.S. EPA, 2010) identified the Munson et al. (1982) study, specifically the 90-day drinking water portion of the study where male and female CD-1 mice were exposed to 1,2-dichloroethane and suggested that "the NOAEL for this study would be the highest dose tested, 189 mg/kg-day."
  - The subchronic reference dose for oral exposure (RfD) was ultimately based on the 13-week study by NTP (1991)
- ATSDR (2022) Draft Toxicological Profile for 1,2-Dichloroethane identified the same NTP (1991) drinking water study for the intermediate-duration oral MRL of 58 mg/kg-day (NOAEL) based on increased absolute kidney weights in the female F344/N rats exposed to 1,2-dichloroethane with an uncertainty factor of 300
  - The immune system was identified as "the most sensitive target for short-term exposure to 1,2dichloroethane by both the inhalation and oral routes in mice", however, ATSDR concluded that the data provide limited evidence that the immune system is a sensitive target of 1,2-dichloroethane in mice, but not rats.
  - Due to apparent interspecies differences in animal immunotoxicity, it is unclear whether the immune system could be a target of 1,2-dichloroethane in humans following exposure by inhalation or ingestion
  - The mechanism by which 1,2-dichloroethane may produce immunological effects is not known
- The final ATSDR (2024) Draft Toxicological Profile for 1,2-Dichloroethane has now identified increase in kidney lesions (tubule regeneration) as the basis for intermediate-duration MRL

## 

# SOLICITING COMMENT ON RATIONALE FOR NOT SELECTING THE NTP (1991) DW STUDY FOR THE SUBCHRONIC/CHRONIC ORAL PODs

#### Charge Q 5c, 12

- A summary of the studies not considered or considered suitable for PODs/dose-response assessment for 1,1-dichloroethane and 1,2-dichloroethane can be found in *Sections M.2.1* and M.2.2 in the 1,1-Dichloroethane Draft RE, respectively
- Evaluation results for studies identified from the 1,1- and 1,2-dichloroethane databases can be found in the 1,1-Dichloroethane Draft Data Quality Evaluation Information for Human Health Hazard Animal Toxicology supplemental file and EPA's conclusions are summarized in Section 5.2.6.4 of the 1,1-Dichloroethane Draft RE

### SOLICITING COMMENT ON RATIONALE FOR NOT SELECTING OECD Guideline 443 STUDY FOR DOSE-RESPONSE

Charge Q 11a, 12

- In 2015, OPPT received the OECD Guideline 443 study entitled "An extended one-generation drinking water reproductive toxicity study of ethylene dichloride [1,2-dichloroethane] in rats", (WIL Research Laboratories, 2015)
  - Conducted to fulfill one of the requirements of an Enforceable Consent Agreement (ECA) under Section 4 of TSCA
  - During the Agency's review of the draft protocol for this study, the Agency identified palatability and volatility as possible issues to be addressed and after consideration of the response from the HAP Task Force approved the protocol in November 2011

### SOLICITING COMMENT ON RATIONALE FOR NOT SELECTING OECD Guideline 443 STUDY FOR DOSE-RESPONSE

Charge Q 11a, 12

- In preparation of the 1,1-Dichloroethane Draft Risk Evaluation, OPPT systematic review identified the study as "uninformative" for dose-response
  - This study was reviewed for POD derivation however, it was identified by the study authors that concentration-dependent reductions in water intake throughout the study period were likely due to issues with palatability
  - Water intake was reduced by >20% in the mid-and high-dose groups, and there were corresponding reductions in body weights
  - The authors noted that many of the effects observed (decreased body weights, organ weight changes etc.) stemmed from the reduced water intake and likely dehydration
- Due to the uncertainty regarding the delivered dose as exposure levels were below the target and the effects observed, systematic review recommended not using this drinking water study for this dose-response assessment
- Additional details regarding the study quality evaluation are available on pp. 919-938 in the 1,1-Dichloroethane - Draft Data Quality Evaluation Information for Human Health Hazard Animal Toxicology supplemental file



### Thank you for your attention



### 1,1- AND 1,2-DICHLOROETHANE DRAFT NON-CANCER INHALATION HUMAN HEALTH HAZARD ASSESSMENT

Katherine Anitole, Ph. D.; OCSPP/OPPT/ECRAD/RAB5

Charge Questions	Location in 1,1-Dichloroethane Draft Risk Evaluation
6a, 6b, 6c, 7a, 7b, 7c, 11, 12	Sections 5.2.3, 5.2.6 and 5.2.7; Appendix M.2 and M.6; Appendix F (1,2-Dichloroethane TSD) 12. 1,1-Dichloroethane - Draft Data Quality Evaluation Information for Human Health Hazard Animal Toxicology 30. 1,1-Dichloroethane - Draft Benchmark Dose Modeling

### 1,1-DICHLOROETHANE NON-CANCER ACUTE INHALATION DURATION NON-CANCER POINT OF DEPARTURE (POD)

#### Charge Q 6a-c

- Non-cancer POD based on the benchmark response level of 10% (BMCL<sub>10</sub>) of 48.9 mg/m<sup>3</sup> 1,2dichloroethane based on degeneration with necrosis of the olfactory mucosa in male and female rats (NOAEC of 202 mg/m3 or 71.3 mg/m<sup>3</sup> for an adjusted continuous exposure concentration)
- Allometric body weight scaling to the <sup>3</sup>/<sub>4</sub> power was used to derive the human equivalent concentration (HEC) of 41.1 mg/m<sup>3</sup> for workers and 9.78 mg/m<sup>3</sup> for general population (continuous) from the BMCL<sub>10</sub>
- Total uncertainty factor (UF) of 30 proposed as the benchmark margin of exposure (MOE)
- Intraspecies UF (UF<sub>H</sub>) of 10X and an interspecies UF (UF<sub>A</sub>) of 3X (reduced from 10X), consistent with U.S. EPA Guidance (U.S.EPA, 2011)

Target Organ/ System	Species/ Gender	Duration	Study POD/Type	Effect	Worker HEC [mg/m <sup>3</sup> ] (ppm)	Continuous HEC [mg/m <sup>3</sup> ] (ppm)	Uncertainty Factors	Reference	Data Quality
Neurological	and females	(read-across)	BMCL <sub>10</sub> = 48.9 mg/m <sup>3</sup> (12.1 ppm)	Degeneration with necrosis of the olfactory mucosa	[41.1 mg/m³] (10.14 ppm)	[9.78 mg/m <sup>3</sup> ]	L L	Dow Chemical, (2006b)	High

#### Adapted from Table 5-49 in the 1,1-Dichloroethane Draft RE

# WEIGHT OF SCIENTIFIC EVIDENCE IN SUPPORT OF THE ACUTE INHALATION NON-CANCER POD

#### Charge Q 6a-c

- Adequate data were not available to identify PODs following acute inhalation exposures to 1,1-dichloroethane; read-across from 1,2-dichloroethane was required to fill in this data gap
- Degeneration with necrosis of the olfactory neuroepithelial mucosa at a NOAEC of 202 mg/m<sup>3</sup> (or NOAEC<sub>adj</sub> of 71.3 mg/m<sup>3</sup>); (BMCL<sub>10</sub> = 48.9 mg/m<sup>3</sup>, Dow Chemical, 2006b) was selected as the critical endpoint from among several acute toxicity studies
- Decreased body weight of selected F1B male weanlings at a NOAEC of 613 mg/m<sup>3</sup> (Rao et al., 1980) was selected as a co-critical endpoint
- Rao et al. (1980) study used for the co-critical endpoints with BMCL<sub>10</sub> is very close to that from the recommended critical endpoint (50 mg/m<sup>3</sup> vs 48.9 mg/m<sup>3</sup>, respectively)
  - However, considering NOAECs/LOAECs, the selected critical endpoint will be protective of the decreases in pup body weight

This information is presented in *Table 5-43 of the 1,1-Dichloroethane Draft RE* 

### COMPARISON OF THE ACUTE INHALATION NON-CANCER POD: EPA and ATSDR

Charge Q 6a-c

#### EPA 1,1-Dichloroethane Draft Risk Evaluation

- Non-cancer acute inhalation POD based on degeneration with necrosis of the olfactory mucosa in male and female rats from the Dow (2006) study in 1,2-dichloroethane (based on read-across)
- RfC = BMCL<sub>HEC</sub> for workers  $\div$  UF = 41.1 mg/m<sup>3</sup>  $\div$  30 = 1.37 mg/m<sup>3</sup>

#### ATSDR (2022) Draft Toxicological Profile for 1,2-Dichloroethane

- A minimum risk level (MRL) for the acute inhalation POD was 0.3 ppm (1.2 mg/m<sup>3</sup>) based on degeneration, with necrosis, olfactory epithelium in rats (Dow Chemical, 2006; Hotchkiss et al., 2010))
- Acute Duration Inhalation MRL =  $BMCL_{HEC} \div UF = 9.2 \div 30 = 0.3 \text{ ppm} (1.2 \text{ mg/m}^3)$

#### ATSDR (2024) Final Toxicological Profile for 1,2-Dichloroethane

- A minimum risk level (MRL) for the acute inhalation POD was 0.1 ppm (0.4 mg/m<sup>3</sup>) based on degeneration, with necrosis, olfactory epithelium in rats (Dow Chemical, 2006; Hotchkiss et al., 2010).
- Acute Duration Inhalation MRL =  $BMDL_{HEC} \div UF = 3.84 \div 30 = 0.1 \text{ ppm} (0.4 \text{ mg/m}^3)$

# SEPA BENCHMARK DOSE MODELING FOR THE SELECTED ACUTE INHALATION NON-CANCER POD

Charge Q 6a-c

- Benchmark dose modeling was completed and used for several non-cancer points of departure for acute inhalation, including degeneration with necrosis of the olfactory neuroepithelial mucosa, the selected critical endpoint (NOAEC of 202 mg/m<sup>3</sup> or 71.3 mg/m<sup>3</sup> for an adjusted continuous exposure concentration), with a BMCL<sub>10</sub> = 48.9 mg/m<sup>3</sup> from the Dow Chemical study (2006b).
- The modeling results are shown on the next slide
- A Benchmark response level of 10% (BMCL<sub>10</sub>) was chosen according to EPA's BMD Technical Guidance (U.S. EPA, 2012).

This information is in the Draft Risk Evaluation for 1,1-Dichloroethane – Supplemental Information File: Benchmark Dose Modeling (U.S. EPA, 2024c).



# BENCHMARK DOSE MODELING FOR THE SELECTED ACUTE INHALATION NON-CANCER POD

Charge Q 6a-c

<b>D</b> Aadal	Goodne	ss of Fit	BMD 10%ER	BMDL 10%ER	Desis for Medal Calestian
Model	p-value	AIC	(mg/m³)	(mg/m <sup>3</sup> )	<b>Basis for Model Selection</b>
Dichotomous Hill	1.000	23.96	131	78.1	All models provided
Gamma	0.9847	24.01	112	75.2	adequate fit to the data
Log-Logistic	0.9779	24.04	114	77.5	(chi-square p-value > 0.1) except for the Multistage
Multistage 3	0.8911	21.80	81.4	48.9	1-degree/Quantal Linear
Multistage 2	0.3612	26.88	57.8	34.3	model. The BMDLs of the
Multistage 1	0.0570	32.87	23.1	14.8	fit models were
Weibull	0.9664	22.40	106	68.2	sufficiently close (differed by < 3-fold);
Logistic	0.8515	24.46	110	72.6	therefore, EPA chose the
Log-Probit	0.9965	23.97	114	77.8	model with the lowest
Probit	0.9049	24.26	110	70.5	Akaike's Information Criterion (AIC).
Quantal Linear	0.0570	32.87	23.1	14.8	

Table 2-14 from the Draft Risk Evaluation for 1,1-Dichloroethane – Supplemental Information File: Benchmark Dose Modeling

# SEPA BENCHMARK DOSE MODELING FOR THE SELECTED ACUTE INHALATION NON-CANCER POD

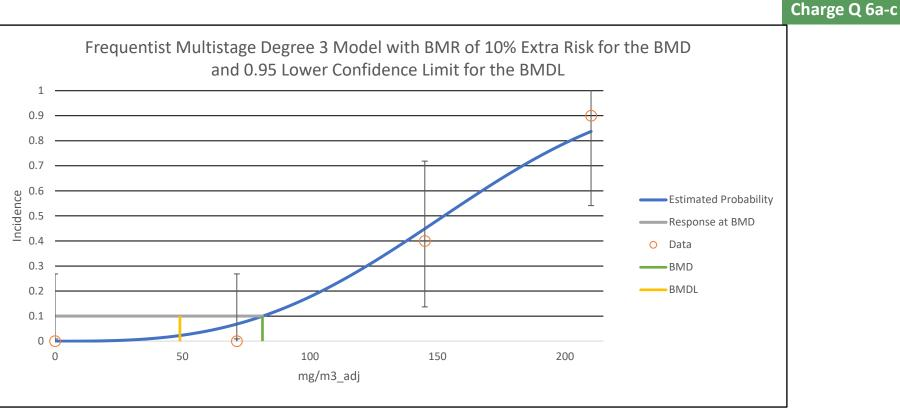


Figure 2-15. Plot of Non-Cancer Response by Concentration with Fitted Curve for the Selected Model (Multistage 3-Degree) for Degeneration with Necrosis of the Olfactory Mucosa in Male and Female Rats (Combined) Exposed to 1,2-Dichloroethane Via Inhalation for 8 Hours and BMR of 10% ER. The statistical lower confidence limit (BMCL) on the concentration at the BMC used as the POD is lower than the NOAEC (duration adjusted 71.3 mg/m<sup>3</sup>). This information is in the Draft Risk Evaluation for 1,1-Dichloroethane – Supplemental Information File: Benchmark Dose Modeling

### SOLICITING COMMENTS ON BENCHMARK DOSE MODELING FOR THE SELECTED ACUTE INHALATION NON-CANCER POD

- The statistical lower confidence limit (BMCL) on the concentration at the BMC used as the POD is lower than the NOAEC
- The U.S. EPA (2012) Benchmark Dose Technical Guidance states that extrapolation sufficiently below the observable range may be too uncertain to reliably estimate BMDs/BMDLs for the selected BMR (e.g., when all the dosed groups have near-maximal responses). However, the responses were not near maximal at all doses in this case
  - The guidance further states that in such cases, BMD modeling is not recommended and obtaining more data or using the NOAEL/LOAEL approach, while recognizing the inabilities of that approach to resolve the data limitations, may be warranted
- BMCLs of the fit models were sufficiently close (the BMCL of 48.9 mg/m<sup>3</sup> is less than 3-fold below the adjusted NOAEC from that study (71.3 mg/m3).
- Although the benchmark modeled data for the Dow Chemical (2006) study was lower than the study NOAEL, the BMCL can be less than the lowest dose and can be less than the NOAEL value; this is because, "the NOAEL approach can inappropriately reward underpowered studies"<sup>a</sup>
- Soliciting comments on the benchmark response level selected, benchmark dose analyses used, and the clarity and completeness of the description of the BMC analysis
  - This information is presented in Table 5-43 in the 1,1-Dichloroethane Draft RE

<sup>a</sup>Please see the March 22, 2024 Training: <u>https://www.epa.gov/bmds/bmds-training-videos</u>

### 1,1-DICHLOROETHANE NON-CANCER SUBCHRONIC INHALATION NON-CANCER DURATION POINT OF DEPARTURE (POD)

Charge Q 7a-c

- Non-cancer POD based on the benchmark response of 5% (BMCL<sub>5</sub>) of 21.2 mg/m<sup>3</sup> 1,2dichloroethane based on decreases in sperm concentration in male mice
- Allometric body weight scaling to the ¾ power used to derive the human equivalent concentration (HEC) of 89.0 mg/m<sup>3</sup> for workers and 21.2 mg/m<sup>3</sup> for continuous from the BMCL<sub>5</sub>
- Total uncertainty factor (UF) of 30 proposed as the benchmark margin of exposure (MOE)
- Intraspecies UF (UF<sub>H</sub>) of 10X and an interspecies UF (UF<sub>A</sub>) of 3X (reduced from 10X), consistent with U.S. EPA Guidance (U.S.EPA, 2011)

Target Organ/ Specie System Gende	Duration	Study POD/Type	Effect	Worker HEC [mg/m <sup>3</sup> ] (ppm)	Continuous HEC [mg/m <sup>3</sup> ] (ppm)	Uncertainty Factors	Reference	Data Quality
Reproductive (male)	1,2- dichloroethane (read-across) 4-week inhalation	$BMCL_5 =$ 21.2 mg/m <sup>3</sup>	Decreases in sperm concentration	[89.0 mg/m <sup>3</sup> ] (22.0 ppm)	[21.2 mg/m <sup>3</sup> ] (5.2 ppm)	$UF_{A} = 3$ $UF_{H} = 10$ $UF_{L} = 1$ $UF_{S} = 1$ $UF_{D} = 1$ <i>Total UF= 30</i>	Zhang et al. (2017)	High

# 

# WEIGHT OF SCIENTIFIC EVIDENCE IN SUPPORT OF SUBCHRONIC INHALATION NON-CANCER POD

#### Charge Q 7a-c

- Adequate data were not available to identify PODs following subchronic inhalation exposures to 1,1-dichloroethane; read-across from 1,2-dichloroethane was required to fill in this data gap
- Decreases in sperm concentration with a BMCL<sub>5</sub> 21.2 mg/m<sup>3</sup>, from Zhang et al. (2017), was selected as the critical endpoint from among several subchronic toxicity studies
- Decreased body weight of selected F1B male weanlings with the BMCL<sub>5</sub> of 25 mg/m<sup>3</sup> (Rao et al., 1980) was selected as a co-critical endpoint, very close to the critical endpoint identified
- Considering NOAECs/LOAECs, using the critical endpoint will be human health protective of the decreases in pup body weight
- Benchmark response of 5% (BMCL<sub>5</sub>) was conducted because EPA considers a <u>></u>5% change in sperm concentration to be biologically relevant
- The BMCL<sub>5</sub> 21.2 mg/m<sup>3</sup> is <3-fold below the lowest concentration tested of 25.68 mg/m<sup>3</sup>, thus a reliable extrapolation according to BMD guidance (U.S. EPA, 2022)

#### This information is presented in *Table 5-45 in the 1,1-Dichloroethane Draft RE*

September 17, 2024

# SEPA 1,1-DICHLOROETHANE NON-CANCER CHRONIC INHALATION DURATION NON-CANCER POINT OF DEPARTURE (POD)

- Non-cancer POD based on the benchmark response of 5% (BMCL<sub>5</sub>) of 21.2 mg/m<sup>3</sup> 1,2dichloroethane based on decreases in sperm concentration in male mice
- Allometric body weight scaling to the ¾ power used to derive the human equivalent concentration (HEC) of 89.0 mg/m<sup>3</sup> for workers and 21.2 mg/m<sup>3</sup> for continuous from the BMC<sub>5</sub>
- Total uncertainty factor (UF) of 300 proposed as the benchmark margin of exposure (MOE)
- Intraspecies UF (UF<sub>H</sub>) of 10X, an interspecies UF (UF<sub>A</sub>) of 3X (reduced from 10X), and a UFs of 10x for subchronic to chronic duration, consistent with U.S. EPA Guidance (U.S.EPA, 2011)

Target Organ/ System	Species/ Gender	Duration	Study POD/Type	Effect	Worker HEC [mg/m <sup>3</sup> ] (ppm)	Continuous HEC [mg/m <sup>3</sup> ] (ppm)	Uncertainty Factors	Reference	Data Quality
Reproductive	Mice (male)	(rood_ornocc)	$BIVICL_5 =$ 21.2 mg/m <sup>3</sup>	Decreases in sperm concentration	[89.0 mg/m <sup>3</sup> ] (22.0 ppm)	[21.2 mg/m <sup>3</sup> ] (5.2 ppm)	$UF_{A} = 3$ $UF_{H} = 10$ $UF_{L} = 1$ $UF_{S} = 10$ $UF_{D} = 1$ <i>Total UF= 300</i>	Zhang et al. (2017)	High

Adapted from Table 5-51 in the 1,1-Dichloroethane Draft RE

Office of Pollution Prevention and Toxics U.S. Environmental Protection Agency Charge Q 7a-c

# WEIGHT OF SCIENTIFIC EVIDENCE IN SUPPORT OF THE CHRONIC INHALATION NON-CANCER POD

Charge Q 7a-c

- Adequate data were not available to identify PODs following chronic inhalation exposures to 1,1dichloroethane; read-across from 1,2-dichloroethane was required to fill in this data gap
- Decreases in sperm concentration with a BMCL5 21.2 mg/m<sup>3</sup>, from Zhang et al. (2017), was selected as the critical endpoint from among several subchronic toxicity studies
- Decreased body weight of selected F1B male weanlings with the BMCL5 of 25 mg/m<sup>3</sup> (Rao et al., 1980) was selected as a co-critical endpoint, very close to the critical endpoint identified
- Using the critical endpoint will be protective of the decreases in pup body weight
- A duration extrapolation from the 4-week short-term/subchronic to a chronic duration was conducted to account for uncertainty, using a subchronic to chronic UF of 10
- Although an uncertainty regarding study duration may have been reduced while performing readacross by use of the chronic (Nagano et al., 2006) study that evaluated 1,2-dichloroethane cancer endpoints, that study did not adequately evaluate non-cancer effects, precluding the determination of a non-cancer chronic POD
- Benchmark response of 5% (BMCL<sub>5</sub>) was conducted because EPA considers a >5% change in sperm concentration to be biologically relevant
- The BMCL<sub>5</sub> 21.2 mg/m<sup>3</sup> is <3-fold below the lowest concentration tested of 25.68 mg/m<sup>3</sup>

This information is presented in *Table 5-47 in the 1,1-Dichloroethane Draft RE* and in the *Draft Risk Evaluation for 1,1-Dichloroethane – Supplemental Information File: Benchmark Dose Modeling* 

### EXISTING ASSESSMENTS: EPA'S PPRTV (2010) FOR 1,2-DICHLOROETHANE

#### Charge Q 7c

#### Acute Duration

• A provisional (p-RfC) value was not derived for an acute inhalation POD

#### Subchronic Duration

- A p-RfC is based on neurobehavioral impairment (Kozik, 1957), with an UF = 300
- Confidence in the study (Kozik, 1957) is very low (UF<sub>D</sub> of 3 was added); overall confidence is low.
- This study rated as "uninformative" for dose-response by OPPT's systematic review.

Subchronic Duration p-RfC = LOAEL + UF = 22 + 300 = 0.07 mg/m<sup>3</sup>

Summary Table for the U.S. EPA's Provisional Peer-Reviewed Toxicity Value (PPRTV) for Subchronic Duration for 1,2-Dichloroethane (2010)

			<u> </u>			<u>,</u>
Target Organ/ System	Species/ Gender	Duration/Route	Study POD/Type	Effect	Uncertainty Factors	Reference
Neurobehavioral Function	Humans	Unknown/Occupational Exposure	LOAEL = 22 mg/m <sup>3</sup>	Neurobehavioral Impairment	$UF_{A} = 1$ $UF_{H} = 10$ $UF_{L} = 10$ $UF_{D} = 3$ <i>Total UF= 300</i>	Kozik, 1957

UF<sub>A</sub>: A factor of 1 is applied for animal-to-human extrapolation because a human study served as the basis for the p-RfC

UF<sub>H</sub>: A factor of 10 applied for extrapolation to a potentially susceptible human subpopulation, data for evaluating susceptible human responses are insufficient

UF<sub>L</sub>: A factor of 10 is applied for using a LOAEL as the POD

UF<sub>D</sub>: A factor of 3 is applied for database inadequacies, lack of a comprehensive animal bioassay of potential neurotoxicity, and lack of a high-quality key study

### EXISTING ASSESSMENTS: EPA'S PPRTV (2010) FOR 1,2-DICHLOROETHANE

#### Charge Q 7c

#### **Chronic Duration**

•A p-RfC is based on neurobehavioral impairment (Kozik, 1957), with an UF = 3000
•Confidence in the study (Kozik, 1957) is very low (UF<sub>D</sub> of 3 was added); overall confidence is low.
•This study rated as "uninformative" for dose-response by OPPT systematic review.

#### Screening Chronic p–RfC = LOAEL $\div$ UF = 22 $\div$ 3,000 = 0.007 mg/m<sup>3</sup>

Target Organ/ System	Species/ Gender	Duration/Route	Study POD/Type	Effect	Uncertainty Factors	Reference				
Neurobehavioral Function	Humans	Unknown/Occupational Exposure	LOAEL = 22 mg/m <sup>3</sup>	Neurobehavioral Impairment	$UF_{A} = 1$ $UF_{H} = 10$ $UF_{L} = 10$ Ufs = 10 $UF_{D} = 3$ <i>Total UF= 3000</i>	Kozik, 1957				

Summary Table for the 2010 U.S. EPA's Provisional Peer-Reviewed Toxicity Value (PPRTV) for Chronic Duration for 1,2-Dichloroethane

UF<sub>H</sub>: A factor of 10 applied for extrapolation to a potentially susceptible human subpopulation, data for evaluating susceptible human responses are insufficient

UF<sub>A</sub>: A factor of 1 is applied for animal-to-human extrapolation because a human study served as the basis for the p-RfC

 ${\sf UF}_{\sf L}$ : A factor of 10 is applied for using a LOAEL as the POD

UFs: A factor of 10 is applied for subchronic to chronic

UF<sub>D</sub>: A factor of 3 is applied for database inadequacies, lack of a comprehensive animal bioassay of potential neurotoxicity, and lack of a high-quality key study

#### EXISTING ASSESSMENTS: ATSDR (2022) DRAFT TOXICOLOGICAL PROFILE FOR 1,2-DICHLOROETHANE

Charge Q 7c

#### **Acute Duration**

• A minimum risk level (MRL) for the acute inhalation POD was 0.3 ppm (1 mg/m<sup>3</sup>) based on degeneration, with necrosis, olfactory epithelium in rats (Dow Chemical, 2006; Hotchkiss et al., 2010).

#### **Subchronic and Chronic Duration**

• MRLs were not derived in the ATSDR (2022) Toxicological Profile for 1,2-Dichloroethane

Acute Duration Inhalation MRL =  $BMCL_{HEC} \div UF = 9.2 \div 30 = 0.3 \text{ ppm (1 mg/m^3)}$ 

Target Organ/ System	Species/ Gender	Duration/Route	Study POD/Type	Effect	Uncertainty Factors	Reference			
Neurological	Rats (Females)	4-hour Inhalation <sup>a</sup>	BMCL <sub>10</sub> = 230.7 mg/m <sup>3</sup> BMCL <sub>HEC</sub> = 37.24 mg/m <sup>3</sup>	Degeneration/Necrosis of the Nasal Epithelium	$UF_{A} = 3$ $UF_{H} = 10$ $UF_{L} = 1$ Ufs = 1 $UF_{D} = 1$ <i>Total UF= 30</i>	Dow Chemical, 2006; Hotchkiss et al., 2010			
<sup>2</sup> 4-hour inhalation at 50 ppm (NOAEC); 8-hours at 100 and 150 ppm. UF <sub>A</sub> : A factor of 3 for extrapolation from animals to humans.									

Summary Table for the 2022 Agency for Toxic Substances and Disease Registry (ATSDR ) MRL for the Acute Duration for 1,2-Dichloroethane
--

UF<sub>H</sub>: A factor of 10 for human variability.

#### EXISTING ASSESSMENTS: ATSDR (2024) FINAL TOXICOLOGICAL PROFILE FOR 1,2-DICHLOROETHANE

Charge Q 7c

#### **Acute Duration**

• A minimum risk level (MRL) for the acute inhalation POD was 0.1 ppm (0.4 mg/m<sup>3</sup>) based on degeneration, with necrosis, olfactory epithelium in rats (Dow Chemical, 2006; Hotchkiss et al., 2010).

Acute Duration Inhalation MRL = BMDL<sub>HEC</sub>  $\div$  UF = 3.84  $\div$  30 = 0.1 ppm (0.4 mg/m<sup>3</sup>)

NeurologicalRats (Males and Females Combined)8-hour InhalationBMCL_{10} = 233.21 mg/m^3Degeneration/Necrosis of the Nasal Epithelium $UF_A = 3$ $UF_H = 10$ $UF_L = 1$ $Uf_S = 1$ $UF_D = 1$ Dow Chemical, 2006; Hotchkiss et al., 2010	Target Organ/ System	Species/ Gender	Duration/Route	Study POD/Type	Effect	Uncertainty Factors	Reference
	Neurological	(Males and Females	8-hour Inhalation			$UF_{H} = 10$ $UF_{L} = 1$ $Uf_{S} = 1$ $UF_{D} = 1$	2006; Hotchkiss et

Summary Table for the 2024 Agency for Toxic Substances and Disease Registry (ATSDR ) MRL for the Acute Duration for 1,2-Dichloroethane

 $UF_A$ : A factor of 3 for extrapolation from animals to humans.

 $UF_{H}$ : A factor of 10 for human variability.

# 

#### **EXISTING ASSESSMENTS:** ATSDR (2024) FINAL TOXICOLOGICAL PROFILE FOR 1,2-DICHLOROETHANE

Charge Q 7c

#### Intermediate Duration

• A minimum risk level (MRL) for the intermediate inhalation POD was 0.1 ppm (0.4 mg/m<sup>3</sup>) based on altered behavior in an open field test in mice in a 28-day inhalation study by Zhong et al. (2022)

#### **Chronic Duration**

MRLs were not derived in the ATSDR (2024) Toxicological Profile for 1,2-Dichloroethane

Intermediate Duration Inhalation MRL =  $BBMCL_{1std-HEC} \div UF = 3.70 \div 30 = 0.1 \text{ ppm}$  (0.4 mg/kg-day)

Target Organ/ System	Species/ Gender	Duration/Route	Study POD/Type	Effect	Uncertainty Factors	Reference		
Neurological	Mice (male)	28-day whole- body inhalation	BBMCL <sub>1std</sub> = 59.9 mg/m <sup>3</sup> BBMCL <sub>1std-HEC</sub> = 14.98 mg/m <sup>3</sup>	Altered behavior in open field (decreased distance and time in central area); vacuolization and demyelination in the cerebral cortex	UF <sub>A</sub> = 10 UF <sub>H</sub> = 3 <b>Total UF= 30</b>	Zhong et al., 2022		
<sup>a</sup> The Bayesian benchmark response of 1 standard deviation (BBMCL <sub>1SD</sub> ). UF <sub>A</sub> : A factor of 10 is applied for animal-to-human extrapolation.								

Summary Table for the 2024 Agency for Toxic Substances and Disease Registry (ATSDR) MRI for Intermediate Duration for 1.2-Dichloroethane

 $UF_{\mu}$ : A factor of 10 is applied for human variability.

### 1,1- AND 1,2-DICHLOROETHANE NON-CANCER HUMAN HEALTH HAZARD ASSESSMENT

**Overall Summary:** 

- EPA identified kidney toxicity, immunotoxicity, neurotoxicity and male reproductive toxicity as the most sensitive critical human health hazard non-cancer outcomes associated with 1,2-dichloroethane.
- Inferences across evidence streams and the overall WOSE judgement for these critical endpoints indicates that 1,2-dichloroethane is *likely* to cause these effects. (*Appendix M.6 in the 1,1-Dichloroethane Draft Risk Evaluation*)
- Overall, 1,2-dichloroethane provides human health protective PODs for 1,1dichloroethane



### Thank you for your attention



### 1,1- AND 1,2-DICHLOROETHANE DRAFT CANCER HUMAN HEALTH HAZARD ASSESSMENT

Katherine Anitole, Ph.D.; OCSPP/OPPT/ECRAD/RAB5

Charge Question Location in 1,1-Dichloroethane Draft Risk Evaluation					
9c, 9d, 9e, 9f, 9g, 12	Sections 5.2.1.2.2, 5.2.1.3, 5.2.5, Appendix J.2; <i>EPA Peer Review of Carcinogenicity Studies for 1,1-Dichloroethane and 1,2-Dichlorothane</i> (2024)				
September 17, 2024	Office of Pollution Prevention and Toxics U.S. Environmental Protection Agency	98			

### 1,1- AND 1,2-DICHLOROETHANE DRAFT CANCER HUMAN HEALTH HAZARD ASSESSMENT

#### ORAL CANCER DATA FOR 1,1-DICHLOROETHANE

- EPA identified a single cancer study by the oral route in rats and mice for 1,1-NTP (1978a)
  - The rat portion of this study was rated as "uninformative" by SR review based on rats from all study groups (including both sexes and controls) exhibited high incidences of pneumonia (up to 95%) and decreased survival rates
    - This aspect was not discussed nor mentioned by the study authors
    - These data were not appropriate for use to quantitative risk assessment
  - The mouse portion of this study was rated as "*high*" by SR based on a statistically significant increase in benign uterine endometrial stromal polyps (4/46) in high-dose females, which were not observed in any other group
    - No other statistically significant evidence of cancer was observed
    - Pre-cancerous endometrial polyps are NOT a tissue growth amenable to calculate cancer slope factors
- As a result, EPA did NOT use the NTP (1978a) oral cancer study on 1,1dichloroethane in rats and mice to calculate cancer slope factors for 1,1dichloroethane

#### INHALATION and DERMAL CANCER DATA FOR 1,1-DICHLOROETHANE

 Cancer studies via the inhalation or dermal exposure routes for 1,1-dichloroethane were not available.

## 

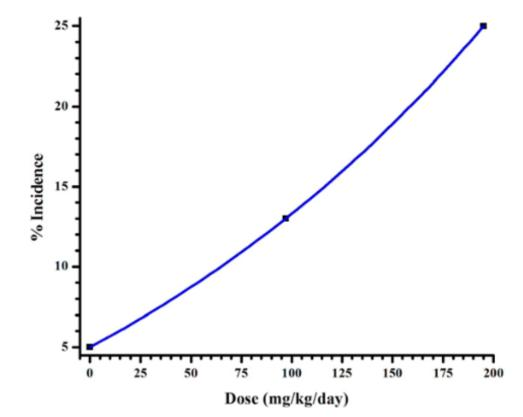
### 1,1- AND 1,2-DICHLOROETHANE DRAFT CANCER HUMAN HEALTH HAZARD ASSESSMENT

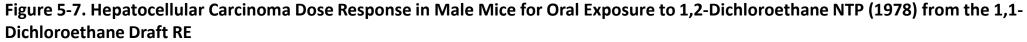
Charge Q 9e, 12

#### **ORAL CANCER DATA FROM 1,2-DICHLOROETHANE**

- EPA identified the oral cancer data on 1,2-dichloroethane from one study in rats and mice, NTP (1978b)
  - The rat portion of this study was rated as "uninformative" by SR review based on rats from all study groups (including both sexes and controls) exhibited high incidences of pneumonia (up to 95%) and decreased survival rates
    - This aspect was not discussed nor mentioned by the study authors
    - These data were not appropriate for use to quantitative risk assessment
  - The mouse portion of this study was rated as "high" by SR review based on:
    - Statistically significant increase in significantly increased incidence of forestomach squamous-cell carcinomas and circulatory system hemangiosarcomas in male mice
    - Significant increases in mammary adenocarcinoma incidence in mice
    - Alveolar/bronchiolar adenomas developed in mice
    - Female mice developed endometrial stromal polyps and sarcomas
    - Males developed hepatocellular carcinomas
- As a result, EPA used the NTP (1978b) oral cancer study on 1,2-dichloroethane as readacross based on hepatocellular carcinomas in male B6C3F1 mice to calculate cancer slope factor (CSF) for 1,1-dichloroethane (IRIS (1987) also utilized this study to calculate a CSF)

### 1,1- AND 1,2-DICHLOROETHANE DRAFT CANCER HUMAN HEALTH HAZARD ASSESSMENT





Charge Q 9c, 9e-g

### 1,1- AND 1,2-DICHLOROETHANE DRAFT CANCER HUMAN HEALTH HAZARD ASSESSMENT



#### INHALATION CANCER DATA FROM 1,2-DICHLOROETHANE

- No inhalation cancer study for 1,1-dichloroethane was available, therefore, cancer data for 1,2-dichloroethane was required for the inhalation route by the same read-across rationale as for the oral route
- The Nagano et al. (2006) 1,2-dichloroethane inhalation cancer study produced some of the same tumors as observed in the 1,2-dichloroethane oral cancer study (High SR rating)
  - Mammary gland adenomas, fibroadenomas, adenocarcinomas, subcutaneous fibromas, bronchioalveolar adenoma & carcinoma, hepatocellular adenoma
  - Systematic review which received a "high" quality rating and could be used quantitatively for the carcinogenicity assessment via the inhalation route in both rats and mice
- As a result, EPA used the Nagano et al. (2006) inhalation cancer study on 1,2dichloroethane as read-across based on combined mammary gland adenomas, fibroadenomas, and adenocarcinomas and subcutaneous fibromas in female rats to calculate the inhalation unit risk (IUR) for 1,1-dichloroethane.

### 1,1- AND 1,2-DICHLOROETHANE DRAFT CANCER HUMAN HEALTH HAZARD ASSESSMENT

Charge Q 9d

- The oral cancer slope factor (CSF) relied on read-across from 1,2-dichloroethane, based on hepatocellular carcinomas in male mice (NTP 1978b, "high" SR)
  - This oral CSF was used to calculate a drinking water unit risk of 1.8 E–06 per ug/L
  - Due to scarcity of cancer data by the dermal route, route-to-route extrapolation from the oral slope factor was used for the dermal route
- Inhalation Unit Risk (IUR) relied on read-across from 1,2-dichloroethane, based on combined mammary gland adenomas, fibroadenomas, and adenocarcinomas and subcutaneous fibromas in female rats (Nagano et al., 2006, "high" SR)

Exposure	Oral Slope	Dermal Slope	Inhalation Unit Risk	Drinking Water
Assumption	Factor	Factor		Unit Risk
Continuous	0.062 per	0.062 per	7.1E–06 (per μg/m <sup>3</sup> )	1.8E-06 per ug/L
Exposure	mg/kg/day	mg/kg/day	2.9E–2 (per ppm)	
Worker	0.062 per mg/kg/day	-	2.4E–06 (per μg/m <sup>3</sup> ) 9.5E–3 (per ppm)	1.8E-06 per ug/L

Adapted from Table 5-52 in the 1,1-Dichloroethane Draft Risk Evaluation

### CONSULATION WITH AN INTERNAL EPA AD-HOC COMMITTEE

Charge Q 9c, 9e-g

- EPA consulted with an internal EPA ad-hoc committee of four staff to evaluate the individual study quality and use of the available carcinogenicity studies for 1,1-dichloroethane and 1,2-dichloroethane. These studies were:
  - NTP. (1978a). Bioassay of 1,1-dichloroethane for possible carcinogenicity. (NCI-CG-TR66). Bethesda, MD: U.S. Department of Health and Human Services, National Institutes of Health, National Cancer Institute. https://ntp.niehs.nih.gov/ntp/htdocs/lt\_rpts/tr066.pdf.
  - 2. NTP. (1978b). Bioassay of 1,2-dichloroethane for possible carcinogenicity. (NCI-CG-TR55). Bethesda, MD: U.S. Department of Health and Human Services, National Institutes of Health, National Cancer Institute. https://ntp.niehs.nih.gov/ntp/htdocs/lt\_rpts/tr055.pdf?utm\_source=direct&utm\_medium=prod &utm\_campaign=ntpgolinks&utm\_term=tr055.
  - **3.** Carcinogenicity and chronic toxicity in rats and mice exposed by inhalation to 1,2dichloroethane for two years. Nagano, K; Umeda, Y; Senoh, H; Gotoh, K; Arito, H; Yamamoto, S; Matsushima, T. (2006). J Occup Health 48: 424-436. <u>http://dx.doi.org/10.1539/joh.48.424</u>. https://www.jstage.jst.go.jp/article/joh/48/6/48\_6\_424/\_pdf

The internal EPA ad-hoc committee memorandum is available in the 1,1-Dichloroethane - EPA Peer Review of Carcinogenicity Studies supplemental file

September 17, 2024

# I. NTP (1978a). ORAL BIOASSAY OF 1,1-DICHLOROETHANE FOR POSSIBLE CARCINOGENICITY

Charge Q 9c, 9e-g

Internal EPA Ad-Hoc Committee Conclusions:

- <u>Rats</u>:
  - Data in rats from this study are not appropriate for use for in quantitative risk assessment based on the following:
    - High incidences for pneumonia
    - Poor survival in all dosed groups as well as the control groups
- <u>Mice</u>:
  - Data in mice are not appropriate for use in quantitative risk assessment since there was no conclusive evidence of carcinogenicity.
  - In addition, qualitative use of the data is not appropriate

Additional details regarding the evaluation of this study are outlined in the 1,1-Dichloroethane - EPA Peer Review of Carcinogenicity Studies supplemental file

### 2. NTP (1978b). ORAL BIOASSAY OF 1,2-DICHLOROETHANE FOR POSSIBLE CARCINOGENICITY

Charge Q 9c, 9e-g

Internal EPA Ad-Hoc Committee Conclusions:

- <u>Rats</u>:
  - Data in rats from this study are not appropriate for use for quantitative risk assessment based on the following:
    - High incidences for pneumonia
    - Poor survival in all dosed groups as well as the control groups
- <u>Mice</u>:
  - Data in mice from this study are not appropriate for use for quantitative risk assessment based on several guideline and methodological reasons.

Additional details regarding the evaluation of this study are outlined in the 1,1-Dichloroethane - EPA Peer Review of Carcinogenicity Studies supplemental file

### 3. NAGANO ET AL. (2006). INHALATION TWO-YEAR CARCINOGENICITY STUDY WITH 1,2-DICHLOROETHANE

Internal EPA Ad-Hoc Committee Conclusions:

 Data in rats and mice from this study are appropriate for use for quantitative risk assessment

Additional details regarding the evaluation of this study are outlined in the 1,1-Dichloroethane - EPA Peer Review of Carcinogenicity Studies supplemental file

#### CONSULTATION WITH AN INTERNAL EPA AD-HOC COMMITTEE KEY POINTS AND CONCLUSIONS

#### Charge Q 9c, 9e-g

- The NTP (1978a and 1978b) oral rat studies for 1,1- and 1,2-dichloroethane *are not* appropriate for use for quantitative risk assessment in the weight of evidence for evaluating carcinogenicity
- The NTP (1978a) oral mouse study for 1,1-dichloroethane *is not* appropriate for quantitative or qualitative risk assessment in the weight of evidence for evaluating 1,2-dichloroethane carcinogenicity
  - However, ECRAD is proposing to use the study in mice for 1,1-dichloroethane qualitatively since this study rated "high" in OPPT's SR
- The NTP (1978b) oral mouse study for 1,2-dichloroethane *is not* appropriate for quantitative risk assessment in the weight of evidence for evaluating 1,2-dichloroethane carcinogenicity.
  - However, OPPT's SR rated the mouse study in 1,2-dichloroethane as "high"
  - Additionally, IRIS (1987) concluded that 1,2-dichloroethane as a probable carcinogen and used the NTP (1978b) study as the basis for the oral slope factor
  - ECRAD is proposing to use this same study for this draft risk evaluation
- The Nagano et al. (2006) *is* appropriate for use in quantitative risk assessment in the weight of evidence for evaluating 1,2-dichloroethane carcinogenicity

September 17, 2024

### 1,1-DICHLOROETHANE HUMAN HEALTH HAZARD READ-ACROSS APPROACH

Studies	1,1-Dichloroethane	1,2-Dichloroethane
I Inintormative" SR		Mammary gland adenocarcinomas, hemangiosarcoma (NTP, 1978b)
NTP Oral Mouse Studies ("high" SR rating)	Endometrial stromal polyps (precursor) NTP (1978a)	Endometrial stromal polyps (precursor), NTP (1978b) Hepatocarcinomas; basis for IRIS calculated cancer slope factor (NTP, 1978b)
Inhalation Studies	Chronic study, but not a cancer study,	Mammary gland adenomas; fibroadenomas, adenocarcinomas; subcutaneous fibromas; bronchioalveolar adenoma & carcinoma; endometrial stromal polyps; hepatocellular adenoma (Nagano et al., 2006, "high" SR rating)
Dermal Study	None	Bronchioalveolar adenomas and adenocarcinomas (mice, 1 dose) (Suguro et al., 2017, "high" SR rating)
Human Studies	Indeterminate	Indeterminate

#### Adapted from Table Apx J-9 in the 1,1-Dichloroethane Draft RE

### OVERALL NON-CANCER and CANCER HUMAN HEALTH HAZARD KEY POINTS & CONCLUSIONS

Charge Q 9c, 9e-g

- As acceptable human health hazard data were not available to assess non-cancer or cancer risks for 1,1-dichloroethane, EPA needed to use a "read-across" approach using data available for a closely related chemical or analog 1,2-dichloroethane to evaluate the human health hazard of 1,1-dichloroethane
- An analysis of other chlorinated solvents as potential analogs for read-across data were performed following the general principles for read-across as outlined in Lizarraga et al. (2019), taking into consideration, structural similarities, physical-chemical properties, metabolism, and toxicological similarities and adequate data availability
- The analyses resulted in the identification of 1,2-dichloroethane (a close structural isomer of 1,1-dichloroethane) as the most appropriate analog to fill the identified data gaps for 1,1-dichloroethane and a consultation with the EPA Office of Research and Development (ORD) agreed
- EPA has high confidence that the 1,2-dichloroethane data will accurately reflect both the non-cancer & cancer hazards of 1,1-dichloroethane and be human health protective for 1,1-dichloroethane exposures



## Thank you for your attention

Office of Pollution Prevention and Toxics U.S. Environmental Protection Agency



## DERMAL ABSORPTION: INTERPRETATION AND USE OF THE NEW *IN VITRO* STUDY William Irwin, PhD, DABT, ERT, FATS; OCSPP/OPPT/ECRAD/RAB4

Charge Question	Location in 1,1-Dichloroethane Draft Risk Evaluation
8	Document 32. 1,1-Dichloroethane - Draft Dermal Absorption Study Analysis supplemental file

Office of Pollution Prevention and Toxics U.S. Environmental Protection Agency

## In Vitro Dermal Absorption Results

Charge Q 8

- OECD 428 Testing: "that to which humans or other potential target species may be exposed".
  - Conditions of Use (COU) is neat or pure 1,1-dichloroethane
- Neat or pure 1,1-dichloroethane raw mean dermal absorption is 0.13% at 58.4% average mass recovery
- Neat 1,1-dichloroethane raw dermal absorption replicates range is 0.08-0.21%
- EPA corrected absorption so that only a portion of the missing mass is considered absorbed: Mean corrected absorption is 0.22%, Corrected absorption range is 0.14-0.36% (PESS)
- The dermal absorption of the analog 1,2-dichloroethane is 0.21% (ATSDR, 2022)
- OECD GD156 on data variability: "The use of the upper confidence limit (95% confidence interval) addresses uncertainty about mean absorption due to sampling variability. This approach is reasonably conservative and could reduce the need to repeat studies." 1,1-Dichloroethane coefficient of variation cohorts all exceeded the OECD limit of 25%.
- For neat 1,1-Dichloroethane the 95% upper confidence level is 0.31% dermal absorption
- See docket Document 32 for details on the dermal absorption calculations

## Methods of Dermal Absorption Calculations

#### 1. Assume missing mass is not absorbed

- OECD GD156 (2022): "If recovery is <95% but a robust explanation demonstrating the missing material would not have been or is very unlikely to have been absorbed, then the inclusion of the missing material might not be required"
- EFSA (2017): "Losses that are considered to be from non-absorbed material will have no impact on the results"
- However, the 1,1-dichloroethane testing utilized a vapor trap, donor chamber washings and skin washings to quantify known non-absorbed material

#### 2. Assume only a portion of the missing mass is absorbed

- OECD GD156: "One approach would be to normalise the measured dermal absorption value [for losses]. This approach assumes that losses occurred in all matrices equally"
- For neat 1,1-dichloroethane results all replicates were less than 80% recovery, EPA chose this approach as reasonable

#### 3. Assume all of the missing mass is absorbed

- OECD GD156 (2022): "As second approach would be to include all the unrecovered material in the amount that is potentially absorbed"
- EFSA (2017): "Adding the missing material should certainly apply when the calculated dermal absorption value is < 5% and recovery is < 95%" (This approach is very conservative)</li>

There were no high recovery data >80% mass balance for the neat 1,1-dichloroethane COU testing to base the calculations, so lower recovery data replicates could not be excluded



### 1,1-DICHLOROETHANE DERMAL ABSORPTION RESULTS

Charge Q 8

Sample	Low Value	High Value	Mean Value	% CV	% Mass Balance	
1% 1,1-DCA in IPM Vehicle	ND	0.101	0.02	200.0	88.87	
10% 1,1-DCA in IPM Vehicle	ND	0.015	0.01	100.0	87.68	
50% 1,1-DCA in IPM Vehicle	0.003	0.09	0.06	66.7	87.66	
1% 1,1-DCA in 1,2-DCA Vehicle	ND	0.135	0.05	120.0	55.42	
10%1,1-DCA in 1,2-DCA Vehicle	ND	0.045	0.02	100.0	92.76	
50% 1,1-DCA in 1,2-DCA Vehicle	0.044	0.267	0.12	75.0	54.36	
Neat, 100% 1,1-DCA	0.080	0.212	0.13	38.5	58.42	

Red text indicates values outside the recommended range.

Adapted from Table 1 in Document 32. 1,1-Dichloroethane - Draft Dermal Absorption Study Analysis

- OECD GD156 Guidance Document Cited in Test Order Followed for Data Calculations
- An Intermediate Dermal Absorption of 0.3% was Utilized for Risk Calculations, Data in IPM vehicle and at 1% or 10% concentrations are not conditions of use. TSCA is not required to follow EU EFSA policies.

### 1,1-DICHLOROETHANE DERMAL ABSORPTION RESULTS

#### Corrected % Absorption = Raw % Absorption/(% Recovery/100)

Charge Q 8

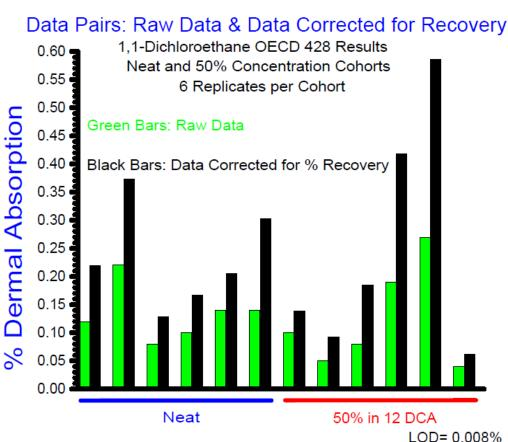


Figure 1. 1,1-Dichloroethane Dermal Absorption Data: Raw Data and Data Corrected for Recovery OECD GD156 comments on correcting data for mass balance rather than repeating the study Exposure model predicts 0.6% dermal absorption

Office of Pollution Prevention and Toxics U.S. Environmental Protection Agency



## Thank you for your attention

Office of Pollution Prevention and Toxics U.S. Environmental Protection Agency



## **OCCUPATIONAL EXPOSURE**

#### Greg Macek, OCSPP/OPPT/ECRAD/RAB4

Charge Question	Location in 1,1-Dichloroethane Draft Risk Evaluation				
10a, 10b, 10c	Sections 5.1.1.1.2, 5.1.1.1.3 and 5.1.1.1.5 Draft Risk Evaluation for 1,1-Dichloroethane – Supplemental Information File: Environmental Releases and Occupational Exposure Assessment				
Sentember 17 2024	Office of Pollution Prevention and Toxics				

U.S. Environmental Protection Agency

### OBJECTIVES OF THE OCCUPATIONAL EXPOSURE ASSESSMENT

- Identify Occupational Exposure Scenarios (OES) for each condition of use of 1,1-dichloroethane
- Identify Similar Exposure Groups (SEGs) to assess for each OES
  - Dependent on the amount of detail in the data source
  - If detail unavailable, assess for generic SEGs of "workers" and "occupational non-users" (ONU)
- Estimate occupational inhalation exposure and dermal exposure
  - Provide high-end and central tendency exposure results
- Evaluate the weight of scientific evidence for the exposure assessment for each OES

### IDENTIFY AND DESCRIBE OESs

- OES determinations are largely driven by:
  - Similarities and differences in release and exposure potential between Conditions of Use (COUs)
  - Availability of data and modeling approaches to assess releases and exposures
- Generally, three approaches are followed:
  - Designate the COU as an OES to assess
  - Group multiple similar COUs into one OES
  - Take one COU and subdivide into multiple OES

### IDENTIFY AND DESCRIBE OES

- 8 OESs identified for 1,1-dichloroethane:
  - Manufacturing
  - Processing as a Reactive Intermediate
  - Processing Repackaging
  - Distribution in Commerce
  - Commercial Use as a Laboratory Chemical
  - General Waste Handling, Treatment, and Disposal
  - Waste Handling, Treatment, and Disposal (POTW)
  - Waste Handling, Treatment, and Disposal (Remediation)

### ASSESSING INHALATION EXPOSURE: GENERAL APPROACH

- 1. Monitoring Data
  - a. Full-shift Personal Breathing zone (PBZ) data
  - b. Chemical-Specific data for the OES being assessed
  - c. Chemical-Specific data for use as analogous data (same chemical, similar OES)
  - d. Surrogate monitoring data (similar chemical for the same OES)
  - e. Area monitoring data
- 2. Modeling Approaches:
  - a. Deterministic modeling approaches
  - b. Probabilistic modeling approaches
- 3. Occupational Exposure Limits:
  - a. Company-specific OELs (for site-specific assessments)
  - b. OSHA PEL
  - c. Voluntary Limits (ACGIH TLVs, NIOSH RELs)

## ASSESSING INHALATION EXPOSURE TO 1,1-Dichloroethane

- 1,1-Dichloroethane Monitoring Data Collecting Primary Inhalation Monitoring Data
  - Data on inhalation exposure to 1,1-dichloroethane during manufacture provided to EPA through Test Order
  - Used for the OES of Manufacture
  - Test Order data considered primary exposure data
    - Collected for the purpose of Risk Evaluation
    - EPA reviewed and approved sampling protocol
    - EPA received and reviewed Summary report
    - Includes all key metadata
  - Test Order Monitoring Study
    - Monitored 4 different SEGs
      - Operators/Process Technicians
      - Maintenance Technicians
      - Laboratory Technicians
      - ONUs
    - 62 Full-Shift PBZ samples were collected
  - Data rated as "high" quality per EPA data quality ratings for occupational exposure

### ASSESSING INHALATION EXPOSURE TO 1,1-Dichloroethane

- Additional 1,1-Dichloroethane Monitoring Data from Test Orders
  - Data on 1,1-dichloroethane inhalation exposure during production as a byproduct during manufacture of 1,2-dichloroethane
  - These data will be included in the 1,2-Dichloroethane Risk Evaluation
  - Decision was made during scoping for 1,2-dichloroethane that byproducts of 1,2-dichloroethane manufacturing would be assessed in the 1,2-Dichloroethane Risk Evaluation

### ASSESSING INHALATION EXPOSURE TO 1,1-Dichloroethane

- 1,1-Dichloroethane Monitoring Data Search for Secondary Exposure Data
  - These monitoring data have been previously collected
  - No connection to EPA risk evaluations
  - Available to EPA through public databases such as OSHA CEHD (Chemical Exposure Health Data), NIOSH publications, scientific literature, comments on risk evaluation documents
  - Can still be rated as "high" quality but often lacks key metadata resulting in "lower" data quality rating
  - No secondary 1,1-dichloroethane monitoring data were identified

### ASSESSING INHALATION EXPOSURE TO 1,1-Dichloroethane

- 1,1-Dichloroethane Monitoring Data Used as Analogous Data
  - Processing as a Reactive Intermediate OES considered as analogous to Manufacture OES
  - 1,1-Dichloroethane Test Order Inhalation Monitoring Data during Manufacture were used for this OES
  - This approach is consistent with one EPA has used previously (Ex. Perchloroethylene Risk Evaluation)
  - 1,1-Dichloroethane Test Order included a SEG for Laboratory Technicians
    - These data were used for the OES of Laboratory Chemical Use

### ASSESSING INHALATION EXPOSURE TO 1,1-Dichloroethane

Charge Q 10b

#### FILLING DATA GAPS

- Surrogate Monitoring Data
  - Inhalation Monitoring Data for a similar chemical but same (or similar OES)
  - Search for surrogate data limited to:
    - EPA published Risk Evaluations Draft or Final
    - Results from Systematic Review for chemicals EPA is currently working on RE's not yet published
  - EPA's method for applying surrogate data to the chemical being assessed
    - Accounts for vapor pressure differences
    - Does not include combining chemical-specific data with surrogate data to estimate the exposures for an OES
  - Use of Surrogate Data for 1,1-Dichloroethane
    - Data on methylene Chloride and 1,2-dichloroethane were used for:
      - OES of Waste handling treatment, disposal (General)
      - OES of Waste handling treatment, disposal (POTW)

### ASSESSING INHALATION EXPOSURE TO 1,1-DICHLOROETHANE

#### FILLING DATA GAPS

- Probabilistic Modeling Approaches
  - Used for the OES of Repackaging
  - EPA has a generic scenario for Repackaging which aids in model set-up and execution
  - Generic Scenario models inhalation exposure for worker activities of unloading, container cleaning and loading
  - Individual activity models are executed in a probabilistic mode with Monte Carlo using 100,000 iterations representing different combinations of parameter values.
  - Exposures for individual activities are then added together and averaged over 8-hr to estimate full-shift exposure

### ASSESSING DERMAL EXPOSURE

- Dermal Exposure Assessment for 1,1-Dichloroethane
  - 1,1-dichloroethane is a highly volatile chemical
  - No dermal monitoring data relevant to the Occupational Dermal Exposure Assessment for 1,1-Dichloroethane were identified from review of the scientific literature
  - For highly volatile chemicals, EPA uses the Dermal Exposure to Volatile Liquids (DEVL) model to estimate dermal exposure
  - This model was applied for all OES
  - EPA received data for the 1,1-Dichloroethane Test Order: In vitro OECD 428 dermal absorption study
    - Proposed Dermal fraction absorption ( $f_{abs}$ ) of 0.3 percent derived from test order study data
    - These data are one of the parameters in the DEVL model



### DERMAL EXPOSURE MODEL

Charge Q 10c.i & c.ii

### EPA Dermal Exposure to Volatile Liquids Model (DEVL)

$$D_{exp} = (S \ x \ Q_u \ x \ f_{abs} \ x \ Y_{derm} \ x \ FT)$$

Where:

- $D_{exp}$  = Dermal retained dose (mg/kg-day)
- S = Surface area of contact (cm<sup>2</sup>)
- $Q_u$  = Dermal Loading (mg/cm<sup>2</sup>)
- $f_{abs}$  = Fraction of applied mass that is absorbed (%)
- *Y<sub>derm</sub>* = Weight fraction of the chemical of interest
- FT = Frequency of events (default: 1)

### DERMAL EXPOSURE MODEL

- Deterministic
- High-end skin surface areas and dermal loading values used for highend dermal exposure estimate
- Mid-range skin surface areas and dermal loading values used for central-tendency dermal exposure estimates
- Model estimates exposure to the hands and does not account for dermal exposure to other parts of the body

### DERMAL EXPOSURE MODEL

- Skin Surface Area (S)
  - Model Default Parameter
  - EPA uses values from Chapter 7 of the Exposure Factors Handbook (U.S. EPA, 2011)
  - High-end value of 1,070 cm<sup>2</sup> is based on the mean two-hand surface area for adult males ages 21 or older
  - For central tendency, EPA assumes surface area equal to half of high-end estimate

$$D_{exp} = (S \times Q_u \times f_{abs} \times Y_{derm} \times FT)$$

### DERMAL EXPOSURE MODEL

Charge Q 10c.i & c.ii

- Dermal Loading  $(Q_u)$ 
  - Default Dermal Loading Values are from (U.S. EPA, 1992)
  - Experimental studies of non-aqueous liquids
  - Objective was to measure the quantity remaining on the skin after contact
  - Initial wipe test performed of subjects wiping their hands with a cloth saturated in the liquid
  - Amount of liquid retained on the hands was measured immediately after application
  - High-end value of 2.1 mg/cm<sup>2</sup> and 1.4 mg/cm<sup>2</sup> for central tendency

$$D_{exp} = (S \times Q_u \times f_{abs} \times Y_{derm} \times FT)$$

Office of Pollution Prevention and Toxics U.S. Environmental Protection Agency

### DERMAL EXPOSURE MODEL

- Fraction Absorbed Value ( $f_{abs}$ )
  - 1,1-Dichloroethane expected to be handled in neat (100%) form for all OES
  - Fraction absorbed value for neat form of 1,1-dichloroethane from the test order is 0.3%

$$D_{exp} = (S x Q_u x f_{abs} x Y_{derm} x FT)$$

### DERMAL EXPOSURE MODEL

- Weight Fraction of the Chemical  $(Y_{derm})$ 
  - EPA approach is to use the highest concentration for each OES
  - For all OES, 1,1-dichloroethane could be in neat form (weight fraction = 1)

$$D_{exp} = (S x Q_u x f_{abs} x Y_{derm} x FT)$$

### DERMAL EXPOSURE MODEL RESULTS

- Dermal Model Results for 1,1-Dichloroethane
  - High-end: 6.7 mg/day for all OES
  - Central Tendency: 2.3 mg/day for all OES
- For comparison:
  - Results for non-volatile liquid
  - Assume Fraction absorbed value of 1
    - High-end: 2,247 mg/day
    - Central-tendency: 749 mg/day

### Additional Components of the Occupational Exposure Assessment

- Estimating number of workers and ONUs
  - Data on specific chemicals such as 1,1-dichloroethane are available from the Chemical Data Reporting Rule (CDR)
  - NAICS or SIC level information for the OES assessed can be found in data from:
    - Bureau of Labor Statistics (BLS)
    - U.S. Census data

#### • Estimating Number of days per year of worker exposure

- In general, the exposure frequency is the same as the number of operating days per year for a given OES.
- EPA typically assumes that a single worker would not work more than 250 days per year.

### SUMMARY INFORMATION FOR OCCUPATIONAL EXPOSURE ASSESSMENT: ORGANIZED BY OES

Charge Q 10

	Inhalation Exposure							Dermal Exposure							
	1,1-Dichloroethane Monitoring					Surrogate Monitoring				Modeling		Monitoring		Modeling	
OES	Worker	# Data Points	ONU	# Data Points	Data Quality Ratings	Worker	# Data Points	ONU	# Data Points	Data Quality Ratings	Worker	ονυ	Worker	Data Quality Rating	Worker
Manufacturing	$\checkmark$	57	$\checkmark$	5	н	$\checkmark$	172	Х	N/A	Н	X	X	X	N/A	$\checkmark$
Processing as a reactive intermediate	~	57	$\checkmark$	5	н	~	46	X	N/A	М	X	x	X	N/A	$\checkmark$
Processing – repackaging	X	N/A	X	N/A	N/A	X	N/A	X	N/A	N/A	$\checkmark$	X	X	N/A	$\checkmark$
Commercial use as a laboratory chemical	~	9	x	N/A	н	~	76	X	N/A	н	x	x	x	N/A	~
Distribution in commerce		Not estimated													
Waste handling, treatment, and disposal (POTW)	x	N/A	x	N/A	N/A	~	3	x	N/A	м	x	x	x	N/A	~
General waste handling, treatment, and disposal	X	N/A	X	N/A	N/A	$\checkmark$	22	X	N/A	М	X	x	X	N/A	$\checkmark$

X = no data available;  $\checkmark$  = data available

Where EPA was not able to estimate ONU inhalation exposure from monitoring data or models, this was assumed equivalent to the central tendency experienced by workers for the corresponding OES; dermal exposure for ONUs was not evaluated because they are not expected to be in direct contact with 1,1-dichloroethane.

### DETERMINING WEIGHT OF SCIENTIFIC EVIDENCE RATINGS

- Based on the strengths, limitations, and uncertainties associated with the occupational assessment
  - Example: Strength of having primary chemical-specific data monitoring data for manufacture from test order
  - Example: Uncertainty in applying exposure data on lab workers at MFG facility to commercial laboratories
  - Example: Strength of using Monte Carlo modeling approach in capturing range of parameter input values

	Weight of Scientific Evidence Rating – Inhalation
	Exposure
Manufacturing	Moderate to Robust
Processing as a reactive intermediate	Moderate
Processing – repackaging	Moderate
Commercial use as a laboratory chemical	Moderate
Waste handling, treatment, and disposal (general)	Moderate
Waste handling, treatment, and disposal (POTW)	Moderate



## Thank you for your attention

Office of Pollution Prevention and Toxics U.S. Environmental Protection Agency